

Brussels, 6.3.2025 SWD(2025) 50 final

PART 2/2

COMMISSION STAFF WORKING DOCUMENT

EVALUATION

of Directive 2008/56/EC of the European Parliament and of the Council of 17 June 2008 establishing a framework for community action in the field of marine environmental policy (Marine Strategy Framework Directive)

{SWD(2025) 51 final}

EN EN

ANNEX I. PROCEDURAL INFORMATION

Lead DG, Decide reference and, if relevant, Work Programme reference

This evaluation is led by DG Environment. It was included as item PLAN/2020/8067 in the DECIDE/Agenda Planning database.

Organisation and timing

A joint inter-service Group for the MSFD Review was set up in March 2021, including members from all relevant Directorates-Generals and relevant agencies:

- Secretariat General (SG)
- Legal Service (SJ)
- Agriculture and Rural Development (AGRI)
- Climate Action (CLIMA)
- Communications Network, Content and Technology (CONNECT)
- Environment (ENV)
- Energy (ENER)
- European Civil Protection and Humanitarian Aid Operations (ECHO)
- Financial Stability, Financial Services and Capital Markets Union (FISMA)
- Health and Food Safety (SANTE)
- Internal Market, Industry, Entrepreneurship and SMEs (GROW)
- Joint Research Centre (JRC)
- Maritime Affairs and Fisheries (MARE)
- Migration and Home Affairs (HOME)
- Mobility and Transport (MOVE)
- Regional and Urban Policy (REGIO)
- Research and Innovation (RTD)
- European Environment Agency (EEA)
- European Maritime Safety Agency (EMSA)

The group met four times during the evaluation process. On a number of deliverables, the group was consulted in writing. The most relevant services were also invited to events/workshops organised in the context of the consultation process described in Annex 5, Synopsis Report (in particular: MARE, MOVE, EMSA, JRC, CLIMA, ENER and EEA).

Date and topics of discussion:

- 1. 10 March 2021:1st ISG meeting: discussion overall process and roadmap
- 2. 29 June 2021: 2nd ISG meeting: discussion on the feedback mechanism, planned public consultation, support contract for the evaluation and plans for a stakeholder conference
- 3. 3 February 2022: 3rd ISG meeting: discussion on the draft final report from the support study, outcome of the stakeholder consultations, in particular: open consultation, targeted survey and stakeholder conference) (including written consultation)
- 4. 6 March 2024: 4th ISG meeting: discussion on the draft COM Evaluation SWD (including written consultation)

Consultation of the Regulatory Scrutiny Board

An upstream meeting was held with the Regulatory Scrutiny Board on the 31 May 2022 on the MSFD review process (evaluation and impact assessment 'back-to-back'). The RSB provided a list of recommendations for the process (both the evaluation and IA). The main points for the evaluation were the following:

- Concerning the **problem definition**, advise to be clear upfront about whether the concept of good environmental status (GES) is problematic in its current form, whether the ambition level is appropriate, whether the 11 descriptors are still the right ones and/or whether they have should have different weighing. When it comes to the identified regulatory and implementation failures identified, the impact assessment will have to show the root causes. Similarly, it is important to be clear about the connection between data collection data availability monitoring system and enforcement. Understanding the reason why things did not work (notably as regards data gaps and quality issues) will help formulate the right measures.
- Ensuring **coherence** with other related initiatives is especially important in this case. It will have to be made clear in the **baseline** what is the expected effect of already adopted initiatives but also of those where legislative discussions are still ongoing (e.g. Nature restoration and REPowerEU). Also on the baseline, it was noted that this analysis should be dynamic to take account of initiatives in the pipeline and advised to be explicit about what can reasonably be expected in terms of improved implementation and enforcement under the current framework.
- In terms of **methodology**, the report will have to be clear about the assumptions and report limitations of modelling work. If, for instance, willingness to pay is used to estimate benefits, attention should be paid to how this is presented and extrapolated to the whole EU. It can be a useful method if the analysis is carried out appropriately with a good quality questionnaire on stated preference, a well justified and transparently explained questionnaire design, choice of the surveyed population and sample, and with data statistically tested for reliability and representativeness. More generally, in case the modelling available has limitations, these should be clearly presented while findings should be complimented with stakeholder views and evidence from other sources to have a coherent and full analysis.
- As GES is not clearly defined ex ante some Member States have used their own definition thereof. It is therefore important to show what kind of improvements (independent of the definition used) have been achieved relative to the past and trying to identify why some specific actions were successful (through for example case studies). There are many different sectors concerned and data availability differs. This means the analysis may be biased by what is available which could lead to underestimating benefits as they are much more difficult to identify. In some situations, case studies may be more useful than extrapolating based on an inconsistent evidence basis.

Evidence, sources and external expertise

- Support study conducted by Milieu/ACTeon: 'Support to the evaluation of the Marine Strategy Framework Directive, Final Report'. This contract was signed on 29 April 2020 (as part of the larger support study for the implementation of the MSFD) and the final report was approved in January 2023.
- JRC provided recommendations for the review and undertook modelling of environmental baselines across a number of Descriptors (Blue 2 model)¹
- Territorial Impact Assessment conducted in May 2022; report was delivered on 13 June 2022.

¹ Hanke G. et al, EU Marine Beach Litter Baselines, EUR 30022 EN, Publications Office of the European Union, Luxemburg, 2019, ISBN 978-92-76-14243-0, doi:10.2760/16903, JRC114129.

-	The Consultation of Stakeholders was an important element of gathering all necessary information and validating data and preliminary finding (see Annex V). Stakeholder Workshops were organised on key topics to verify the findings and outcomes of the study with external stakeholders.

ANNEX II. METHODOLOGY AND ANALYTICAL MODELS USED

Analysis and evaluation of evidence

The evaluation framework formed the basis for the detailed review of evidence and analysis of each evaluation question. The evaluation matrix (see Annex III) identifies the linkages between the evaluation questions, the information required, and the data collection tools used in the evaluation.

The analysis followed the basic rules of content analysis, i.e. it focused on the categorisation and summary of the data from dispersed sources (documentary review, targeted consultation questionnaire, public consultation, interviews) and thus the identification of important issues and linkages between different aspects of a subject. The analysis had both quantitative and qualitative elements.

Both the targeted survey and the online public consultation were made available online, using EU Survey. Results from both questionnaires were downloaded in Excel format, which facilitated the statistical analysis. A small data analysis team was responsible for cleaning the data and preparing it for use by the wider team. General results of closed questions, as well as results by stakeholder group, were compiled and provided in a readable format to the entire study team. Each question was allocated to a particular evaluation criterion so as to ensure that all questions were considered, with the lead evaluators selecting the relevant data to present in the report in graphical form (generally or by stakeholder group) for each criterion.

Responses to open questions and interviews were analysed separately by the evaluation team. Due to the relatively small number of responses to both the online public consultation and targeted survey, there was no need to develop any pre-screening processes or use machine learning.

All of the documentary sources identified were tagged and allocated to relevant evaluation criteria/questions and subsequently reviewed by the team members working on each criterion. All relevant excerpts were referenced in the analysis of the evaluation questions.

Triangulation (looking at multiple (ideally three or more) sources of evidence from different perspectives) was the basis for the content analysis and the distillation of judgements and conclusions. This is a complex undertaking, which relied to a certain extent on professional judgement, supported in each case by clear presentation of the available evidence.

Challenges, limitations and mitigation measures

A number of challenges were encountered during the data collection phase of the evaluation in relation to the availability of certain information and data, the quality of consultation inputs, and the limited possibility (in some cases) to triangulate sources and opinions. The main challenges encountered are summarised below. Despite these limitations, the triangulation of the different data sources means that there is a good degree of confidence in the robustness of the conclusions presented.

Validity of sources

The data sources are not without limitations. The MSFD does not exist in a vacuum, and Europe's marine environment is subject to both external factors and to other EU environmental legislation. Some of the observations in the literature or even the Member State reporting may not always directly relate to the MSFD, but, rather, to the effects of other policy mechanisms.

The evaluation (of effectiveness, in particular) drew heavily on Member State reporting and the Commission assessments of that reporting. Member States self-report and can only be assumed to be accurate and complete. Some work has been done to supplement these data with additional sources (e.g. JRC reports), but Member State reporting forms the basis of much of the analysis both for this evaluation and wider literature. Commission assessments are largely based on e-reporting, which sees

Member States complete templates, often using standardised answers, potentially leading to a loss of specificity and/or increased ambiguity. A failure to correctly upload information to the e-reports was likely assumed to be a gap in the marine strategy, even if in reality the strategy fulfilled all requirements. The assessment methodologies may also pose a limitation. Despite careful design, it was not always possible to fully assess the large amounts of data reported, nor give sufficient consideration to the nuances in various Member States. In addition, the assessment methodology changed significantly between the first and second implementation cycles, limiting their comparability.

Limited availability of some types of data

The limited knowledge base in relation to MSFD costs and benefits – two elements that have so far received little attention in the MSFD reporting by Member States – is a key limitation when assessing efficiency. Member States do not systematically track the administrative costs of implementing the Directive, and the assessment has therefore relied upon estimation from stakeholders and an extrapolation exercise to develop costs estimates for the whole Directive across the EU.

Where socio-economic data are reported, they have limited coherence and are difficult to use, requiring additional knowledge obtained via desktop research, semi-structured interviews with selected experts and stakeholders, and wider stakeholder consultation. Similarly, data on the state of the marine environment and EBA were not systematically and comprehensively available, and thus drew heavily on consultation results.

Another challenge was the relatively short time between the adoption of the MSFD and the evaluation: while the delivery of enhanced integrated frameworks (such as marine strategies) can be observed, it is often too early to assess if those frameworks are effective or remain simply 'frameworks on paper', with little or no operational implications. Some measures proposed in the Member States' PoMs might not have been fully implemented yet, or their effects may not have translated into changes in individual MSFD descriptors or in the overall ecological status of marine ecosystems. Finally, the 2017 GES Decision was very newly in place for the start of the second reporting cycle, and the full effects of the change remain to be seen throughout the remainder of the second cycle.

The timing issue particularly complicates the assessment of the benefits of the Directive, as key welfare benefits such as the full restoration of ecosystems are expected but have yet to materialise in reality.

Representativity of consultation activities

Findings presented in this study relied heavily on the results of the consultation activities. This stems from the limited availability of literature on certain aspects of the evaluation. This is significant, as many of the consultation activities involved members of the CIS. However, while the CIS can be assumed to cover all stakeholders active in MSFD implementation, the selection of the focus group participants, with the exception of the Member State focus group, was not based on CIS participation alone, and thus mitigated this issue somewhat.

The consultation process was also limited by the self-selecting nature of the surveys and focus groups. As mentioned, a large number of respondents were invited to complete the targeted survey, with around 10 % of invitees responding. Similarly, a high number of focus group invitees either did not reply to invitations (despite reminders) or were unable to attend the dates set and failed to provide written responses. Those that did participate can therefore be assumed to be motivated to participate in the MSFD review. This means that the views of the motivated are reflected, while those of the less motivated are not, which may have created a bias in the information.

In addition to sampling issues, the nature of the closed questions – which were sometimes very high

level and too complex to answer by ticking a box – proved difficult for some respondents and led, in certain cases, to many respondents choosing middle responses (e.g. 'to a moderate extent') or no response at all. This was partly overcome by the explanations that respondents provided in openended questions and did not hinder a good overview of stakeholders' opinions on key aspects of the Directive.

Desk research conducted for the evaluation

Around 330 desk sources were identified, including legal and policy documents, studies, reports, datasets and other written evidence.

- ➤ Reports developed on behalf of the Commission, such as assessments of Member States' implementation reports, MSFD-related research projects, other impact assessments, evaluations and fitness checks from relevant policies.
- ➤ CIS documents, including minutes from relevant WG and TG meetings or workshops, guidance developed for the implementation of the Directive.
- > Review of the portals through which MSFD data and information is made available.
- Raw data from platforms such as WISE Marine or the Central Data Repository.
- > Academic research and articles.
- ➤ Various position papers and wider resources provided by stakeholders throughout the evaluation.
- The full list of references is included in Annex IX.

Consultation activities conducted

Consultation activities served the dual objective of collecting the evidence necessary to answer the evaluation questions and providing sufficient opportunities to all interested parties to input to the evaluation. The consultation activities formed part of the overall consultation strategy set out for the back-to-back evaluation-impact assessment procedure defined in the roadmap. Detailed information on the outcome of the consultation activities is provided in Annex V (synopsis report stakeholder consultations).

Methodology and models applied for the assessment of Efficiency:

The assessment of costs and benefits carried out for the evaluation of efficiency was hampered by lack of consistent and comprehensive data.

On the costs side, most of the direct costs incurred to date have been borne by Member State administrations. However, they are not required to collect data on or report their costs related to administrative activities, monitoring efforts or measures to achieve GES. As a result, data for the evaluation were collected through surveys and published reports, and extrapolation methods employed to create EU-wide estimates (see Annex IV for details).

The estimation of the benefits of the MSFD was particularly challenging, due to the fact that many of its activities, outputs and hence results and impacts, relate to improving the effectiveness of other EU Directives and policies (e.g. Marine Spatial Planning (MSP), Common Fisheries Policy (CFP), Birds and Habitats Directive (BHD) and Natura 2000 sites). Quantifying the specific benefits of 'enabling' policy instruments, such as the MFSD, is challenging due to the nature of the regulatory landscape and the interconnectedness and co-dependency of the instruments it seeks to improve. In addition, placing monetary values on the ecosystem services that these other EU Directives and policies seek to improve has not been possible.

Achieving GES is a multifaceted endeavour that requires harmonising various legislative instruments, with the MSFD playing a pivotal role. While the benefits of attaining GES are anticipated to outweigh the costs of implementation, attributing these benefits to specific directives such as the MSFD poses

a considerable challenge. The collaborative nature of GES attainment, involving multiple policies and Directives, makes it difficult to isolate the individual contributions of each instrument to the overall environmental improvement. In addition, to be able to measure and quantify the benefits achieved from GES requires continued monitoring and validation post-implementation. It is important that actions implemented to achieve long term positive impacts on ecosystems are monitored in the long term to ensure that actions are indeed providing benefits. This requires the setting of a minimum benefits expectation based on baselines from healthy ecosystems of similar nature. Without validation of ecosystem services and condition before and after actions have been implemented, and over time, the attainment of quantifiable benefits data remains problematic.

The complexity of marine ecosystems, significant spatial variations and a lack of structured data collection means that quantifying benefits of healthy marine ecosystems remains difficult. Research conducted for the Nature Restoration Law impact assessment illustrated the difficulties encountered in conducting cost-benefits analysis for measures to improve the environmental status of marine habitats. In this work, a lack of robust data beyond Habitat Directive habitats, coupled with the complexity of marine ecosystems, limited the ability to quantify benefits accurately. As a result, that assessment relied on qualitative analyses drawing from meta- and case-study evidence to gauge the overall impact of potential restoration efforts. Despite these challenges, the evidence suggested that restoration initiatives in the marine environment can yield considerable benefits relative to their costs. This highlights the potential for substantial gains from GES attainment.

Given these challenges, the assessment of benefits presented in the evaluation has relied upon a series of willingness-to-pay studies in 13 Member States that assessed the maximum amount of money individuals in those countries would be willing to give up for the improvements associated with the achievement of GES. While stated preference studies of this type can be a valuable source of information, these studies were not employed for the purpose of conducting a wide-scale assessment of the potential benefits of the MSFD. As such, the methodologies used differ, and it was not possible to adjust for differences in the ecological, socio-economic or cultural context of the different countries (other than adjusting for purchasing power parity).

Given the lack of reliable and comprehensive data, the quantiative estimates provided in monetary terms in the evaluation should be interpreted with caution. While the findings show that indeed the benefits have exceeded the costs, and that administrative costs are largely in line with expectations at the time of adoption, the use of extrapolation methods and data reported for purposes other than this evaluation does limit the credibility of the results.

ANNEX III. EVALUATION MATRIX AND, WHERE RELEVANT, DETAILS ON ANSWERS TO THE EVALUATION QUESTIONS (BY CRITERION)

Effectiveness

Question	Sub-questions	Judgement criteria/indicators	Sources of information
Question 1: To what extent has the MSFD met its objectives?	1.1 To what extent has good environmental status in the marine environment been achieved or maintained by the year 2020 at the latest?	 The Directive has improved the state of the marine environment specifically: The Directive has supported the protection, preservation and restoration of marine ecosystems The Directive has contributed to the prevention and reduction of inputs in marine environment Sufficient progress has been made by 2020 compared to the 2008 baseline 	 COM(2020) 259 and the supporting SWD Literature (EEA/JRC, academic articles)
	1.2 To what extent has the Directive stablished a framework to achieve or maintain GES?	 The Directive has fostered the development and implementation of adequate marine strategies The Directive has strengthened regional cooperation The Directive has fostered a robust knowledge framework The Directive has adopted an EBA 	 Stakeholder perspectives CIS meeting minutes COM(2020) 259 and the supporting SWD Second cycle Article 12 assessments Literature (EEA/JRC, academic articles) JRC guidance on reporting, measures and monitoring 2017 GES Decision
Question 2: What are the key factors that positively or negatively influence the achievements observed?	2.1 What factors have positively influenced the achievements observed?2.2 What factors have negatively influenced the achievements observed?	 Identification of the main factors that have boosted or hindered implementation progress with regard to: achievement of GES, implementation of marine strategies, regional cooperation; data and knowledge, and policy coherence Extent to which these factors are supported by stakeholder consultation results 	Stakeholder perceptionsAcademic literature

Efficiency

Question	Sub-questions	Judgement criteria/indicators	Sources of information
Question 3: To what	3.1 What are the costs of the	■ The Directive's implementation has led to:	Information obtained on effort
extent has the MSFD	MSFD implementation?	Direct compliance costs (Administrative costs, Adjustment costs)	and burden in the targeted
been implemented cost-		Indirect costs	survey
effectively?		These costs relate to:	Focus Groups (Member States,
		 Staff requirements for reporting, monitoring, assessments, implementation, 	RSCs)
		marine strategies within Member State institutions	Information on CIS meeting
		Staff requirements CIS	types, frequencies, agendas
		Costs related to field work, laboratory work, data management, maintenance,	published on CIRCABC

Question	Sub-questions	Judgement criteria/indicators	Sources of information
		 and transport Costs of implementing measures that are considered 'new' or directly attributable to the MSFD, as opposed to other legislation Additional costs to private economic operators due to incoherence between policies, and between efforts made for addressing a given environmental problem 	 Member State reporting PoMs Eurostat data on marine area, coastal length in MS
	3.2 What are the benefits of MSFD implementation?	 Extent to which the MSFD has delivered: Efficiency improvements in management of the marine environment Welfare gains, stemming in particular from clean, healthy and productive seas, in line with the MSFD objectives 	 Study on the costs and benefits of the MSFD (past and newly published) Member States' PoMs Survey on the application of economic assessment for supporting MSFD implementation Assessment of the costs of degradation (first Socioeconomic assessments, reports and accompanying studies – no relevant information reported to the European Commission) Literature Public and targeted surveys, Focus Groups
	3.3 How do the costs compare to the benefits?	Extent to which the costs resulting from the implementation of the MSFD are outweighed by the benefits, taking into consideration longer-term potential benefits.	Results of the previous two sub-questionsOnline public consultation
Question 4: Which factors constrained or could have improved the cost-effective implementation of the MSFD?	4.1 Are current Member State mechanisms able to deliver the MSFD cost-effectively?	 Extent to which delivery of the MSFD at Member State level has been cost-effective, including efficiency of: Monitoring programmes Reporting Designing and implementing PoMs Use of exceptions based on disproportionate costs 	 POMESA minutes POMESA survey on the role of socio-economic assessments for supporting the implementation of the MSFD Study on MSFD governance and stakeholder mobilisation (forthcoming) Analysis of the results of the assessment of the first PoM, and the relevance of recommendations related to cost-effectiveness Targeted survey and Member

Question	Sub-questions	Judgement criteria/indicators	Sources of information
			 State/RSC focus groups Literature review Analysis of the conditionalities set in individual Member State funding instruments (CFP, CAP) – or literature review
	4.2 Are current RSC mechanisms able to deliver the MSFD cost-effectively?	 Extent of synergies between RSC objectives and actions and EU legislation Extent to which coordination at regional level has led to cost-effectiveness in MSFD implementation including assessments and common indicator development 	 Reports and evidence from the RSCs Literature Member State/RSC focus groups
	4.3 Are current European mechanisms able to deliver the MSFD cost-effectively?	 Extent to which EU funding mechanisms have been mobilised to support cost-effective implementation of the MSFD Evidence of integration of MSFD objectives and obligations in key EU sector policies, in particular in the conditionalities of sector policies and subsidies (CAP, CFP, etc.) or in instruments set to support the development of Blue Economy sectors 	 Focus of the CIS process and WG (POMESA) – minutes of meetings Member State focus groups Consideration of assessments and monitoring programmes
Question 5: To what extercosts and benefits consider	nt is the distribution of MSFD ered adequate?	 In line with the application of the polluter pays principle, extent to which the level of effort required by a given sector (e.g. for contributing to the integrated knowledge base or under the PoM) is proportional to the pressures the sector imposes on marine ecosystems resulting in their degradation At sea basin scale, allocation of efforts and costs (for implementing the MSFD in general, in the measures proposed under the PoM) between Member States/countries is in line with the pressures imposed by sectors/activities of individual countries on marine ecosystems In some cases, mechanisms proposed for reducing the level of effort/costs for a given sector (e.g. via the allocation of public subsidies) Extent to which the costs of implementing the MSFD are considered affordable and acceptable by different groups 	 Comparison between the relative importance of sectors in pressures imposed on marine ecosystems (different MSFD descriptors) with the relative share of costs in the PoM Targeted survey and Member State/RSC, private operator focus groups Literature

Relevance

Question	Sub-questions	Judgement criteria/indicators	Sources of information
Question 6: Do the	6.1 What are the needs in	Consistency of needs addressed by the MSFD and list of new needs/projected	Eurobarometer
objectives and	relation to the protection of the	needs	Position statements/other
requirements of the	marine environment and to what	Proportion of stakeholder, expert and public responses indicating gaps between	publications by
Directive remain	extent does the MSFD still	objectives/actions and current and future needs	stakeholders/marine users
relevant?	address these needs?		Relevant studies and reports
			Number of members in e-

Question	Sub-questions	Judgement criteria/indicators	Sources of information
			NGOs focusing on marine environment in 2008 vs now Perspectives of all stakeholders
	6.2 How relevant is the protection of the marine environment to EU citizens and different stakeholders?	 Proportion of EU citizens identifying protection of marine environment as important Proportion of industry/economic operators identifying protection of marine environment as important Proportion of NGOs identifying protection of marine environment as important Evidence of increasing levels of engagement for marine protection by EU citizens and stakeholders since 2008 	 Content of legal text and documents published ahead of the adoption of the MSFD Minutes of CIS group meetings Relevant reports and studies, including H2020, EEA and JRC reports Perspectives of all stakeholders and the public
	6.3 To what extent are the 11 descriptors still relevant?	 Consistency of pressures/environmental components addressed by the MSFD descriptors and list of new/projected pressures/environmental component needs Proportion of stakeholders/experts identifying the extent to which the MSFD descriptors cover current and emerging needs 	 Minutes of CIS group meetings Relevant reports and studies and literature review Perspectives of all stakeholders Results of coherence assessment (EQ9, EQ10)
	6.4 How relevant is the MSFD for achieving current (and likely future) environmental, sectoral, and horizontal policy objectives and targets?	 Consistency of policy objectives and targets to which the MSFD contributes, and remaining policy objectives and targets Number of stakeholders/experts identifying the extent to which the MSFD is consistent with current and future EU environmental/ sectoral objectives and targets Stakeholder and expert responses identifying the extent to which the MSFD is still relevant for achieving international and horizontal European policy objectives and targets 	
	ive flexible enough to integrate s implementation and to adapt to	 Inherent flexibility of the Directive, including timelines for updates to key planning steps Consistency of lessons learned (adaptation made) and outstanding issues Evidence from stakeholders/experts and literature on how integration of lessons learned could be encouraged 	 Content of legal text of the MSFD and 2017/2010 GES Decision Relevant reports and studies CIS group meeting minutes COM(2020) 259 and the supporting SWD Perspectives of authorities and experts

Coherence

Question	Sub-questions	Judgement criteria/indicators	Sources of information
Question 8: To what extent is the MSFD coherent with other EU environmental policies,	EQ 8.1 To what extent are the objectives and scope of the selected environmental policies complementary?	 Consistency or complementarity of general and specific objectives of all relevant policies Consistency or complementarity of scope of all relevant policies 	 Content of legal text of the MSFD and relevant policies Perspectives of stakeholders
especially water, pollution and waste control, biodiversity and nature protection?	EQ 8.2 How do the legislative pieces of EU environmental policies interact with the MSFD? What are the potential synergies? What are the potential risks for overlaps and conflicts?	 Consistency or complementarity of data collection/exchange for the different pieces of legislation Evidence of elements that may lead to weaknesses, overlaps or inconsistencies when considering the MSFD and wider EU legislation Actions/activities undertaken by all relevant policies, including timelines, inputs, outputs 	 Content of legal text of the MSFD and relevant policies Previous evaluations for relevant pieces of legislation Perspectives of stakeholders Relevant reports and studies
Question 9: To what extent is the Directive coherent and mainstreamed into other EU policies affecting the marine environment,	9.1 To what extent are the objectives and scope of the sectoral policies complementary and/or coherent with those of the MSFD?	 Complementarily of general and specific objectives of all relevant policies Complementarity and/or consistency of the scope of all relevant policies 	 Content of legal text of the MSFD and relevant policies Previous evaluations for relevant pieces of legislation Perspectives of stakeholders Relevant reports and studies
in particular fisheries, maritime spatial planning, energy, transport and climate change?	9.2 How do the legislative pieces of EU sectoral policies interact with the MSFD?	 Evidence of provisions in the MSFD that restrict activities set out under sectoral policies or threaten the objectives of the MSFD Evidence of elements that may lead to weaknesses, overlaps or inconsistencies when considering the MSFD and wider EU sectoral polices 	 Content of legal text of the MSFD and relevant policies Perspectives of stakeholders Relevant reports and studies
Question 10: To what extent is the MSFD coherent with EU regional and international obligations, in particular	10.1 To what extent are objectives and scope of the regional and international agreements coherent with those of the MSFD?	 Complementarity and coherence of general and specific objectives of all relevant policies 	 Content of legal text of the MSFD and relevant policies Previous evaluations for relevant pieces of legislation Perspectives of stakeholders Relevant reports and studies
the Agenda 2030 Sustainable Development Goals, the CBD, IMO conventions, RSCs and UNCLOS? How does it support fulfilment of these commitments?	10.2 How do the regional and international agreements interact with the MSFD? What are examples of synergies or conflicts that could be identified in practice or in theory?	 Evidence of elements that may lead to weaknesses, overlaps or inconsistencies when considering the MSFD and international obligations Evidence of overlap between the MSFD and international agreements (e.g. administrative burden) 	 Content of legal text of the MSFD and relevant policies Previous evaluations for relevant pieces of legislation Perspectives of stakeholders Relevant reports and studies Case-law and infringement proceedings

EU added value

Question	Sub-questions	Judgement criteria/indicators	Sources of information
Question 11: What value has the MSFD added to what the Member States would have achieved on their own at national and /or regional level?	Q 11.1 To what extent would Member States have taken similar action to protect the marine environment without the MSFD?	 Examples of similarities in legislation at national and EU level predating the MSFD and identification of gaps addressed by the MSFD Evidence of global obligations to which Member States are a Party shaping Member State actions and identification of gaps addressed by the MSFD Evidence of strong and consistent regional cooperation (including within the RSC and between regions) and identification of gaps addressed by the MSFD 	 Impact assessment and other reports prepared as part of MSFD adoption Content of legal texts of international/regional agreements and examples of national frameworks Results coherence evaluation Relevant reports and studies Results of effectiveness evaluation Perspectives of stakeholders
	Q 11.2 Even if Member States had taken similar action to protect the marine environment, would the benefits to the marine environment have been as high without the MSFD?	 Comparison of possible Member State action alone to effects achieved (effectiveness of Member State action effects vs effectiveness of actions undertaken within the framework of the MSFD) Evidence of use of EBA under other marine protection mechanisms in place, aside from the MSFD, and related added value of the MSFD Evidence of added value of the MSFD in coherent and systematic contribution to the knowledge base in view of other existing instruments Extent to which the MSFD has contributed towards the implementation of other sectoral legislation Evidence of EU/international legislation contributing to MSFD objectives as part of their own objectives Other factors identified during the evaluation 	 Impact assessment and other reports prepared as part of MSFD adoption Content of legal texts of international/regional agreements and examples of national frameworks Relevant reports and studies Results of coherence evaluation Perspectives of stakeholders
Question 12: To what extent do the issues addressed by the Directive continue to require action at EU level?	EQ 12.1 How were the legal basis and compliance with subsidiarity and proportionality principles analysed at the time of proposal and adoption of the MSFD?	Review the analysis of legal basis, subsidiarity and proportionality of the MSFD at the time of its adoption	Impact assessment, explanatory memorandum and legal text of the MSFD
	EQ 12.2 Are the subsidiarity and proportionality arguments still valid and likely to be valid in the future?	 Extent to which the arguments supporting compliance with subsidiarity and proportionality remain valid Review of results from previous sub-questions and whether any changes have occurred that would impact the need for continued EU action to maintain those results Findings from other evaluation criteria pointing to need for continued EU action and/or address possible shortcomings 	 Review of implementation experience and assessment of other evaluation criteria Perspectives of stakeholders

ANNEX IV. OVERVIEW OF COSTS AND BENEFITS AND TABLE ON SIMPLIFICATION AND BURDEN REDUCTION

Table 5. Overview of costs and benefits identified in the evaluation

		Citizens/C	Consumers	Busir	nesses	Adminis	strations	[Other]	_ specify
		Quantitative	Comment	Quantitative	Comment	Quantitative	Comment	Quantitative	Comment
	Direct compliance costs of implementing the MSFD								
	Recurrent (annually)					EUR 92.6 m/yr	Calculated according to EU SCM; see below		
Administrative cost							Costs estimated in the 2005 IA at EUR 90m/yr for first two years and EUR 70 m/yr afterwards		
Adjustment cost	Recurrent (annually)					EUR 626.8 m/yr			
			Indirect co	ompliance costs	generated by the	e MSFD			
Indirect compliance costs	Recurrent (annually)	Non- quantifiable	Some costs related to impacts on marine-based sectors will be passed on to consumers.	Non- quantifiable	Changes in production, services or activities for marine-based sectors; assumed to be limited to date due to limited				

		Citizens/C	Consumers	Busir	nesses	Administrations [Other]		_ specify	
		Quantitative	Comment	Quantitative	Comment	Quantitative	Comment	Quantitative	Comment
					new measures taken so far.				
		Welfar	e benefits attrib	utable to the MS	SFD				
Direct and indirect benefit – improved welfare	Recurrent (annually)	EUR 1 015.3 m/yr	Benefit is the share of annual estimated benefits attributed to implementation of MSFD to date		Also likely to share in benefits from new business opportunities and innovations, but limited to date		Also likely to share in benefits from efficiency improvements in public policy and information base		

Methodology for calculation of quantified costs and benefits:

Administrative costs

Two types of administrative cost were identified:

- Costs for administrations stemming from the requirements to comply with the administrative provisions of the MSFD: to develop marine strategies, coordinate the monitoring of the marine environment, support the implementation of measures, carry out technical and socio-economic assessments and report to the public and the Commission.
- Cost for administrations for their participation in the common implementation strategy (CIS) process working groups.

The EU Standard Cost Model (SCM) was used to calculate the administrative costs, as follows:

Administrative cost = $\sum P_N x Q_N - \sum P_R x Q_R$

where \mathbf{P} (for Price) = Tariff x Time; \mathbf{Q} (for Quantity) = Number of businesses x Frequency;

and N – new obligations, R – removed obligations at EU/national level

For the **costs stemming from administrative provisions of the MSFD**, each parameter was assessed as follows:

Tariff: The tariff is based on total annual labour costs provided by Eurostat for the category 'public administration and defence; compulsory social security' for the year 2020². That figure was increased by 25% to account for overhead. This amounts to an annual average tariff for all Member States of EUR 62 903.75.

Time: Time is required by public administrations to implement the administrative requirements of the MSFD. This time was assessed in two ways.

Member State administrations were asked via a targeted survey carried out in 2021 as part of the evaluation support study to estimate the annual time spent to carry out the administrative activities required by the MSFD. Administrations in the Member States do not systematically track or report the amount of time they spend on the activities deriving from the legal provisions of the MSFD, many of which are implemented in tandem. To faciliate estimates by Member State administrations, the activities were grouped into five aggregated tasks.

Average annual FTE per Member State is based on replies from nine Member State administrations: BE, BG, HR, CY, DE, IE, IT, NL, SE.

Aggregated task	Marine strategies	Monitoring	Reporting to the public/ Commission	Supporting the implementation of measures	Technical and socio- economic assessments	Total
Average annual FTE per Member State	9.60	13.83	4.37	7.73	9.95	45.48

The total average annual time spent by Member State administrations to meet the administrative obligations required by the MSFD was therefore estimated at 45.48 annual FTE.

Quantity: Costs were considered for the 22 Member States with a coastline, who carry out the administrative activities under the MSFD.

Frequency: the costs are measured and presented on an annual basis as this was considered the most accurate way to collect estimates from administrations, which operate on the basis of annual budgets.

Based on these parameters and the SCM formula, annual costs were calculated as follows:

P = Tariff (62 903.75) * Time (45.48) = 2 861 072.23

Q = Number of administrations (22) x Frequency (1 x per year) = 22

Administrative cost = P(2.861.072.23) * Q(22) = 62.943.589.04

All of the obligations of the MSFD included in this calculation are considered to be new, established as part of setting up an EU-wide, harmonised dedicated framework for monitoring and management of marine areas that did not previously exist. No obligations were removed.

² Eurostat's Labour Cost Survey, category 'public administration and defence, compulsory social security' total costs for the EU-27 per employee FTE; latest data available are for 2020. Dataset 'Labour cost, wages and salaries, direct remuneration (excluding apprentices) by NACE Rev. 2 activity [lc_ncost_r2_custom_9986108]' downloaded on 21.02.2024 from Eurostat.

For the **cost for administrations for their participation in the common implementation strategy (CIS) process working groups,** each parameter was assessed as follows:

Tariff: The same annual average tariff for all Member States used for the MSFD administrative obligations above was used: EUR 62 903.75.

Time: Member States participate in the CIS, which coordinates the implementation of the MSFD across Member States and regions. The CIS is composed of several working groups (Marine Directors, MSCG, WGs, TGs) (see Section 3.3.1). The labour costs of participating in WGs are considered to be additional, given that this is technically a voluntary activity.

Member States' personnel requirements for participation in the CIS were estimated based on the number of meetings and workshops of each group involved in the CIS, using information collected from documents detailing the yearly planning of CIS activities, agendas and syntheses of meetings and workshops (available on the CIRCABC website). For Marine Directors and the MSCG, Member States' staff time spent in the CIS process was based on the total number of meetings and workshops per year since 2009, the average duration of meetings (in number of half-days) and the average number of participants per Member State. Where the list of participants was not available on CIRCABC, it was assumed that, on average, one representative from each Member State attended the meeting. For WGs and TGs, the working time was calculated from the actual number of meetings, assuming that each meeting lasted two half-days and that one Member State representative attended.

For each group in the CIS, an average annual meeting time was calculated (for all Member States participating in the CIS process combined), as well as the total time spent on the CIS process per year, giving an estimated personnel requirement for CIS participation of 471 FTE per year.

Quantity: The method for caclulating the time covered all Member State participation in all working groups.

Frequency: the costs are measured and presented on an annual basis to be aggregable with the costs related to administrative obligations shown previously.

Based on these parameters and the SCM formula, annual costs were calculated as follows:

P = Tariff (62 903.75) * Time (471) = 29 627 666.25

Q = Number of administrations (1) x Frequency (1 x per year) = 1

Administrative cost = $P(2 \ 861 \ 072.23) * Q(1) = 29 \ 627 \ 666.25$

Adjustment costs

Two types of administrative cost were identified:

- Costs related to monitoring activities, including for field work, laboratory work, data management, maintenance, and transport.
- Costs of the measures taken to protect and enhance the marine environment

The methodology and approach for assessing each type of adjustment cost is described below.

For the costs related to monitoring activities, costs were identified through published reports and documents by four Member States, providing budgetary

estimates for marine monitoring. Based on the year of reference in the published report, these prices were converted to 2020 prices using Eurostat harmonised index of consumer prices (HICP) data³. To account for differences in monitoring requirements across Member States, average monitoring costs were calculated per unit of marine area (km²) for the four countries for which monitoring cost figures were available. This approach resulted in an average monitoring cost per km² of marine area of EUR 55.05 per year, which allowed estimates to be calculated for all Member States⁴.

These figures were then extrapolated to estimate the monitoring costs for all 22 Member States with a coastline.

Member State, source	Cost of monitoring (EUR million/yr in 2020 prices)	Marine waters area (km²)	Cost of monitoring per km ² of marine area (EUR in 2020 prices)
Croatia	1.67	55.492	30.11
Finland	6.23	82.466	75.33
Italy	13.00	587.155	22.14
Netherlands	5.44	58.847	92.42
Average			55.05

Sources:

Croatia: Matijević, S. 2019, Status of MSFD Monitoring in Croatia. https://harmonia.adrioninterreg.eu/wp-content/uploads/2019/02/Croatia_MSFD_Monitoring-IOF.pdf

Finland: Nygård et al., 2016, Price vs. Value of Marine Monitoring. https://www.frontiersin.org/articles/10.3389/fmars.2016.00205/full

Italy: Loudin et al., 2021. Financing the implementation of the EU MSFD:Issues and options. Final report

Netherlands: <a href="https://www.rijksoverheid.nl/documenten/rapporten/2021/03/18/5-ontwerp-mariene-strategie-voor-het-nederlandse-deel-van-de-noordzee-2022-2027-deel-3-programma-van-de-noordzee-2

maatregelen

To create an estimate at EU scale, the average cost per km² was multiplied by the total area of marine waters in the EU, as follows:

Total km² of marine waters of 22 EU Member States (7 958 556) * average cost of monitoring per km² (55.05) = EUR 438 116 987.36

This figure is an estimate of the annual cost of all marine monitoring carried out in the EU. Following the incremental approach to assessing costs associated with the MSFD only, this figure was reduced to account for and not stemming from other policies. The main EU policy also requiring monitoring of marine areas is the Common Fisheries Policy (CFP), which requires inter alia monitoring of fish populations. The source from Finland on marine monitoring costs attributed 37% of costs to the CFP; this figure was used as a proxy for the extrapolated EU figure:

EUR 438 116 987.36 * share of marine monitoring costs attributable to MSFD (0.63) = EUR 276 013 702.04

³ HICP – annual data (average index and rate of change) [prc_hicp_aind\$defaultview], downloaded from Eurostat on 21.02.2024

⁴ Information on the marine area for each Member State was extracted from the WISE-Marine database, https://water.europa.eu/marine/countries-and-regional-seas/country-profiles

The marine monitoring costs reported by the four Member States were based on budgetary allocations. It was considered fair to assume that these costs also include the portion of administrative costs estimated by Member States under the heading 'monitoring'. To avoid double-counting, the annual figure for marine monitoring was therefore reduced by the amount of administrative costs associated with monitoring:

Total costs of MSFD marine monitoring (EUR 276 013 702.04) – administrative costs linked to monitoring (EUR 19 143 707.92) = EUR 256 869 994.12

This gave a figure for annual adjustment costs for monitoring the marine area of EUR 256 869 994.12.

For the **costs of the measures taken to protect and enhance the marine environment,** costs were estimated on the basis of information provided by six Member States as part of the reporting on their second programmes of measures. These Member States provided estimates of one-off and recurring costs to implement new measures over 2022 to 2027. These costs were adjusted to reflect equivalent annual costs in EUR (using the average ECB Euro foreign exchange reference rate where necessary⁵) and in 2020 prices (using Eurostat harmonised index of consumer prices (HICP) data⁶).

Member State	Cost of marine measures (EUR/yr in 2020 prices)	Marine waters area (km²)	Cost of marine measures per km ² of marine area (EUR in 2020 prices)
Estonia	6 873 688	36 609	188
Finland	48 594 008	82 466	589
Latvia	348 963	28 348	12
Lithuania	1 303 382	6 437	202
Poland	110 602 593	33 142	3 337
Sweden	2 574.581	155 625	17
Average			724.3

Sources:

Estonia: Estonian Ministry of the Environment, 2023. ACTION PLAN FOR THE ESTONIAN MARINE STRATEGY - updated 2023 (English translation)

Centre for Environmental Studies, 2022. Estonian Marine Strategy Action Plan Update: Part 2 Socio-economic analysis of the Action Plan (English translation)

Finland: Ministry of the Environment of Finland, 2021. Finland programme of measures for the marine management plan for 2022-2027 (English translation).

Latvia: Annex 5 (Socio-economic assessment of accompanying measures) to Latvia's programme of measures to achieve good environmental status of the marine environment 2023 to 2027 (English translation).

Lithuania: Olenin, S. et al., 2022. Management of the Environmental Protection of the Baltic Sea in Lithuania Strengthening: Final Report (English translation)

Poland: Polish State Water Management Authority, 2022. Development of an update of the marine water protection programme, No. KZGW/KZW/2020/135.

Sweden: Swedish Agency for Marine and Water Management, 2021. Summary in English of the Swedish Report Marin strategi för Nordsjön och Östersjön, vsmiljön i Nordsjön och Östersjön 2022-2027 enligt havsmiljöförordning.

To maintain the incremental approach, the costs included as MSFD costs should include only those measures that were considered 'new and additional', meaning

⁵ https://www.ecb.europa.eu/stats/policy_and_exchange_rates/euro_reference_exchange_rates/html/index.en.html; using the average exchange rate between the Euro and the Swedish krona and the Polish złoty over the period 01 January 2019 to 31 December 2020.

⁶ HICP - annual data (average index and rate of change) [prc_hicp_aind\$defaultview], downloaded from Eurostat on 21.02.2024

that they were not adopted under other policies linked to the marine area (e.g. the Urban Wastewater Treatment Directive) but were adopted solely as a result of the MSFD coming into force. The approach also took into consideration only those measures that Member States marked as having been fully completed.

The most reliable data on the annual costs of measures was found through the second round of PoMs reporting. It should be noted that Member States are not required to report on the investment costs of the measures they take under the PoMs, and it is therefore challenging to find reliable information on these costs. In order to develop costs assessments that would be comparable with the other costs calculated for the evaluation (i.e. annual figures in 2020 prices), the average estimate cost of EUR 724 per km2 of marine area was adjusted in several ways.

First, the figure was extrapolated to cover the entire EU⁷, following the approach used for the costs of the measures:

Total km² of marine waters of 22 EU Member States (7 958 556) * average cost of measures per km² (724) = EUR 5 764 million

Second, the figure was reduced to account for only the share of measures that were considered by Member States to be both solely attributed to the MSFD and fully implemented. As this figure is not reported every year, a proxy was estimated based on the overall shares of measures classified as both 'new and additional' and fully implemented during the PoM two reporting periods since the adoption of the MSFD. Figures were reported separately for two reporting periods, as shown in the table. Since it was not possible to attribute the cost figures to a single year, it was decided to take an average of the shares from the two reporting periods.

Reporting period	Share of measures new and additional	Share of measures fully implemented	Share of new and additional measures	
			fully implemented	
1 st PoMs (2012-2018)	25%	16%	4%	
2 nd PoMs (2018-2022)	42%	21%	8.84%	
Average			6.42%	

Thus, it is assumed that 6.42% of the estimated annual cost of measures is fully attributable to the MSFD and fully implemented. This is not a perfect method, but a reasonable way of estimating incremental costs with the data available. The figure is calculated as follows:

Total estimated annual costs of measures (EUR 5 764 million) * Share of measures new and additional and fully implemented (6.42%) = EUR 370 million.

Welfare benefits

As discussed in Annex 2, capturing, quantifying and monetising the benefits of the MSFD is enormously challenging. Monetary estimations of the expected benefits of fully achieving GES are based on Member States' valuation studies for estimating the societal benefits that result from improvements in the ecological status of marine ecosystems and the achievement of GES. These rely on stated preference methods (i.e. choice experiment and contingent valuation) and value transfer to estimate WTP per household and person. Those stated preference studies asked respondents to express their preferences between several scenarios presenting different states of the marine environment reflected through a diversity of benefit characteristic (or so-called attributes). The attributes reflect (groups

⁷ The total area of marine waters of 22 EU Member States (7 958 556 km2) is calculated based on the addition of the total area of marine waters of each individual Member State as provided by the European Environmental Agency on the country profiles of the WISE-Marine website: https://water.europa.eu/marine/countries-and-regional-seas/country-profiles

of) MSFD descriptors, for example biodiversity, eutrophication, invasive species, that are seen as the most problematic for the marine area that is the focus of each study.

Statistical inference of the data allowed the measurement of the value people attach to improvement in environmental conditions through the concept of individual WTP, defined as the maximum amount of money an individual is prepared to give up for an improvement in environmental conditions, which represents the benefits of a change in environmental status in monetary terms⁸.

Figures shown in the table are adjusted to 2020 prices based on Eurostat HICP data (using the same approach as for the costs in the previous section). Due to that fact that these figures represent amounts people are willing to pay, they were further adjusted for purchasing power parity data (comparative price level indices (PLI)) from Eurostat⁹.

Member State	Attributes	Adjusted individual WTP (EUR/yr, 2020
		prices, rounded to
		nearest Euro)
Germany	Eutrophication; biological diversity; non-indigenous species; fish stocks; hazardous substances; physical impacts; littering	59
Estonia	Frequency of large-scale oil and chemical spills; probability that oil and chemical pollution reaches the shore; water quality; non-indigenous species	39
Greece	Species status; beach development; MPA zoning; Posidonia Oceanica state; non-indigenous species warnings	57
Finland	Eutrophication; biodiversity; fish stocks; hazardous substances; physical impacts	92
France	N/A	18
Croatia	Biodiversity; water quality; recreation	7
Spain	N/A	20
Ireland	Biodiversity and healthy marine ecosystem; sustainable fisheries; pollution levels; non-native species; physical impacts	23
Italy	Biodiversity; water quality; recreation	60
Latvia	Reduced number of native species; water quality for recreation; new harmful alien species' establishing	11
Portugal	N/A	31
Sweden	N/A	8
Slovenia	Biodiversity; water quality; recreation	73
Average		38.39

Sources:

Germany: Oehlmann, M., Nunes-Heinzmann, A-C., Bertram, C., Hellwig, R., Interwies, E., Meyerhoff, J., 2021, The value of the German marine environment. Costs of degradation of the marine environment using example of the German North Sea and Baltic Sea. German Environment Agency,

-

⁸ The Willingness To Pay method aims to measure the 'cost of not achieving GES (prevented degradation)' as well as the positive benefits of achieving GES. It represents all aspects of environmental status that would have occurred beyond the business-as-usual scenario (BAU) if GES were achieved. The avoided costs of degradation that would occur in a 'BAU' scenario if no implementation of the MSFD would be included in the GES scenario.

⁹ https://ec.europa.eu/eurostat/databrowser/view/PRC PPP IND custom 3910555/default/table?lang=en

https://www.researchgate.net/publication/354438628 The value of the German marine environment Costs of degradation of the marine environment using the example of the German North Sea and Baltic Sea - Final Report

Estonia: Tuhkanen, H., Piirsalu, E., Nõmmann, T., Karlõševa, A., Nõmmann, S., Czajkowski, M., & Hanley, N., 2016, 'Valuing the benefits of improved marine environmental quality under multiple stressors', *Science of The Total Environment*, 551, 367-375.

Greece: Halkos, G., & Galani, G., 2016, Assessing willingness to pay for marine and coastal ecosystems: A Case Study in Greece, https://mpra.ub.uni-muenchen.de/68767/1/MPRA_paper_68767.pdf

Finland: Nieminen, E., Ahtiainen, H., Lagerkvist, C. J., & Oinonen, S., 2019, 'The economic benefits of achieving Good Environmental Status in the Finnish marine waters of the Baltic Sea', *Marine Policy*, 99, 181-189.

France, Spain, Ireland, Portugal: Norton, D. & Hynes, S., 2018, 'Estimating the benefits of the Marine Strategy Framework Directive in Atlantic Member States: a spatial value transfer approach', *Ecological Economics*, 151, 82-94.

Croatia, Italy, Slovenia: European Commission, European Climate, Infrastructure and Environment Executive Agency, Ruskule, A., Dworak, T., Zamparutti, T. et al., 2021, *Study on integrating an ecosystem-based approach into maritime spatial planning: project case-study reports*, Publications Office of the European Union, Luxembourg, https://data.europa.eu/doi/10.2926/17446 p. 295.

Latvia: Pakalniete, K. et al., 2013, 'Valuing benefits of reaching the MSFD targets by applying the. Choice Experiment' method. Latvian study report. Report of the GES-REG project. AKTiiVS, http://gesreg.msi.ttu.ee/en/results

Assuming that the value the average European citizen attaches to improvement of the marine environment brought about by the achievement of GES is EUR 38.39 per year, a total figure was calculated by multiplying this with the population of the 22 Member States¹⁰ with a coastline, as follows:

Total population of the 22 EU Member States, 2020 (412 036 721) * Value of marine improvements from achievement of GES per citizen (38.39) = EUR 15 818 089 719.19

The (incremental) environmental benefits directly attributable to the MSFD will stem from the implementation of new measures. Given the current share of implemented new measures (6.42 % of total PoMs based on the average of two reporting cycles) and the fact that benefits will not accrue immediately as it will take several years for ecosystems to recover after PoMs are implemented, it is assumed that the actual environmental benefits of the MSFD are relatively limited to date. To get an estimate of the annual benefits accrued to date, the same proxy that was used to adjust the costs of measures has been applied to the estimate of benefits of full achievement of GES:

Estimated annual benefits of full achievement of GES (EUR 15 818 089 719.19) * Proxy for share of benefits attributable to the MSFD and accrued to date (6.42%) = EUR 1 015 286 569.66.

¹⁰ Eurostat, tps00001, Population on 1 January, accessed 13.02.2024

Table 6. Simplification and burden reduction (savings already achieved)

	PART I: Simplification and burden reduction (savings already achieved)								
	Businesses		Administrations		[Other] _ specify				
	Quantitative	Comment	Quantitative	Comment	Quantitativ e	Comment	Quantitativ e	Comment	
i tle¹¹ [Select among: (i) direct composite of the composite of the content cost savings (for examposite of the content of	ole cost savings as:	sociated with activities	s linked to the imp	lementation of an	initiative such	as monitoring, i	nspections and		
ype: Recurrent					Not quantified	Some efficiency improvements expected due to improvements in collaboration across EU regions and MS. Lack of baseline and concrete measurement of these effects makes quantifification impossible at this time.			

¹¹ Each simplification/saving should be included on a separate line.

	Citizens/Consumers/Workers		Businesses		Administrations		[Other] _ specify	
	Quantitative	Comment	Quantitative	Comment	Quantitativ e	Comment	Quantitativ e	Comment
Description: Improvements in coordinate innovating monitoring technic		oring through impro	oved indicator se	ts, further harmo	nisation withi	n or across mar	ine regions and	d use of
Type: Recurrent Description: Reduction of reportin					Up to EUR 9.6m/yr	50% of the current reporting costs for Member States for the administrative coordination of monitoring activities.		ective
requirements; improvement of org	anisation of repor	ting between EU, re	gional and Mem	ber State levels				
Type: Recurrent					Up to 3.0 million/yr	This represents 50% of the current reporting costs for Member States for MSFD reporting.		

ANNEX V. STAKEHOLDERS CONSULTATION - SYNOPSIS REPORT

Consultation activities served the dual objective of collecting the evidence necessary to answer the evaluation questions and providing sufficient opportunities to all interested parties to input to the evaluation. The consultation activities formed part of the overall consultation strategy set out for the back-to-back evaluation-impact assessment procedure initially defined in the 2021 roadmap. As the evaluation was subsequently decoupled from the impact assessment procedure in 2022, this synopsis report covers the consultation activities carried out to support the evaluation.

The objective of the consultation activities was to complement the evidence and analyses based on existing data and literature review. Activities aimed to capture the experience, views and ideas of relevant stakeholders involved in, and impacted by, the MSFD. These consultations became a key component to gathering information to support the evaluation of the MSFD. They also embedded the necessary transparency, ensuring all interested stakeholders and citizens had an appropriate opportunity to participate. Citizens, experts and stakeholders were consulted in particular:

- a. on the main issues covered by the evaluation, and
- b. to gather knowledge about the implementation of the MSFD and the coordination it requires.

The following stakeholder groups were identified as having a role in the implementation of the MSFD, having an interest in it, being impacted by it, or some combination of these factors. All of these groups were contacted as part of the consultation activities:

- ➤ EU Member States and their public authorities play a key role in implementing the MSFD. Public authorities are not only responsible for the development and implementation of marine strategies, but must also fulfil the reporting requirements set out in the Directive. These include Working Groups and Technical Groups under the MSFD common implementation strategy (CIS).
- Economic operators who may be impacted by the MSFD, primarily the fisheries sector, but also infrastructure (e.g. ports and energy installations), agriculture, tourism and others. The operators of those activities are generally not directly involved with the development and implementation of marine strategies, but some participate as observers in the implementation of the MSFD.
- ➤ Civil society organisations and NGOs have a keen interest in the MSFD and ocean governance, and their perceptions of the MSFD procedure and legislation were important, particularly the Directive's effectiveness as an instrument to protect and preserve the marine environment. NGOs can shed light on the coherence of the legislation and policy with other sectors, and provide an understanding of the direct and indirect costs and benefits, EU added value, etc. These groups are often directly involved in the public participation procedures provided for by the Directive.
- ➤ Regional Sea Conventions (RSCs) predate the MSFD and provide a cooperation structure to protect the marine environment, bringing together Member States and neighbouring countries that share the same marine region. Not only do they include non-EU Member States, they offer a wealth of experience and information built up over decades. In some cases, they are an operational part of the MSFD, supporting Member States to comply with its provisions. Other international organisations relevant to the Directive were also contacted.
- ➤ Academia, research and innovation organisations and institutes may have data, observations, or studies relevant to the MSFD review. Many academic experts work for national institutions carrying out research to support the implementation of the MSFD,

including experts' networks supporting the CIS MSFD.

➤ Citizens have the right to be kept informed of marine strategies and to show their interest in the marine environment and the ecosystem services it provides. They are often highly aware of ocean health, with numerous awareness campaigns carried out to reduce litter and pollution, or to protect marine species.

Consultation activities took place between April and November 2022, and comprised the feedback to the roadmap, an online public consultation, targeted consultations (a targeted survey and a range of focus group interviews), a stakeholder conference, a territorial impact assessment (TIA tool under a contract with DG REGIO) and a stakeholder workshop on the review.

1. Roadmap feedback

This planning document was published on the 'Have your say' website in April 2021. An open feedback mechanism allowed stakeholders and the public to express their general views during a four-week period (8 April-6 May 2021). Its aim was to inform citizens and stakeholders about the Commission's work and to give them the opportunity to provide feedback on the intended initiative and participate effectively in future consultation activities. The roadmap covered the context of the evaluation and a brief presentation of the five evaluation criteria, as well as the problem the MSFD seeks to tackle and possible solutions. It also made available any relevant information, including possible impacts of the different options.

It is noted that this call for feedback on the roadmap was done in accordance with the Better Regulation Guidelines prior to the November 2021 updates (which requires a 'call for evidence').

Overall, 104 responses were collected, comprising roughly 65% EU citizens (67 of 104), 20% NGOs (21 of 104), 10% business (11 of 104) and 5% scientists/academics (5 of 104). 80% of the EU citizens' replies (54 of 67) came from France and the rest from seven other Member States. There was no clear campaign or wide-scale instances of repeating text, and the responses were relatively well-informed, including facts and technical details. The roadmap feedback was compiled in a word cloud, reflecting all of the responses received and most frequently recurring issues mentioned (see Figure 1).

Figure 11. Word cloud of most frequently recurring issues among responses received



All citizens' replies advocated for a stricter protection of European seas. Most highlighted concerns regarding the marine environment, while just over half referred to preferred management measures or policy options. The vast majority of submissions addressed fisheries (especially industrial or large-

scale), while other topics mentioned included threats to marine mammals, pollutants (including plastics) and offshore wind.

All NGOs and environmental organisations highlighted the crucial role and the added value of the MSFD, although most acknowledged the very slow national implementation of the Directive. All NGOs called to strengthen the MSFD and its implementation, and to reach GES as soon as possible. Two-thirds of the NGOs (12 of 18) expressed a preference to avoid changing the legal text.

Business representatives submitted varied views. The fisheries sector highlighted the achievements of fisheries management measures under the CFP but called to increase the effectiveness and efficiency of the MSFD, set more specific objectives and to improve policy coherence. All sectors highlighted a need for more policy coherence with the MSFD.

Academics highlighted the role of the MSFD when applying the ecosystem-based approach across all policies (fisheries, blue economy, maritime spatial planning) and the need for a stronger Directive and management measures. Some also called for a stronger focus on human health and role of local authorities.

2. Online public consultation

A 12-week online public consultation sought the views of citizens and civil society on the implementation of the MSFD, according to the Commission principles and standards set out in the BRG. The consultation was open to all and aimed to reach the broadest possible range of stakeholders. The online public consultation covered both the evaluation of the MSFD and the development of possible policy options and assessment of their impacts. It ran from 22 June – 21 October 2021 and was available in all 23 official EU languages.

The online public consultation comprised a questionnaire addressing key elements of the review in order to get views, opinions and, where possible, evidence to contribute to the assessment of the Directive. The questions covered all evaluation criteria and a wide range of future options and impacts, with care taken to ensure that questions were clear and unambiguous, comprehensive but not discouragingly so. A mix of open and multiple-choice questions was used to ensure that results would be easily comparable but flexible enough to gather other perspectives and examples.

The questionnaire consisted of two sections, both of which were publicly accessible. The general part targeted citizens with an ordinary level of knowledge, while respondents with particular expertise or interest were encouraged to fill in the specialist section as well.

The online public consultation was accessible on the Commission's <u>public consultation portal</u>, including links to background documents and relevant websites. Information on the launch of the online public consultation was disseminated through appropriate communication means (e.g. social media, mailing lists, information to WGs, etc.). A total of 205 responses were received, primarily from EU citizens, NGOs and public authorities (see Figure 2). 155 replied to at least some questions of part II, while 50 replied to the part I only. Just over half of the responses to the survey (51%, 104 out of 205) were given anonymously. NGOs often gave their answers publicly, whereas citizens, public authorities and companies tended to reply anonymously.

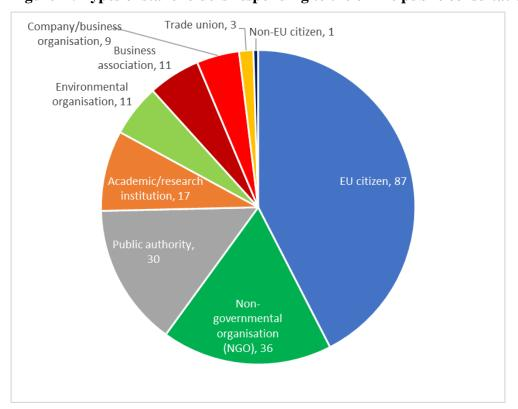


Figure 12. Types of stakeholders responding to the online public consultation, (n=205)

At the end of the online public consultation period, the results were summarised in a factual summary report and considered throughout this document, as appropriate¹².

Some of the key findings are presented below:

- Most respondents (74%, 150 out of 202 respondents) had an unfavourable opinion of the state of Europe's marine environment, stating that the seas are 'not good'. EU citizens (72 out of 87) and NGOs (34 out of 36) made up the largest share with this view, whilst 100% of the environmental organisations (10) agreed with this.
- Overall, the respondents considered all of the MSFD objectives to be valuable: at least 94% of all respondents believed these objectives are 'moderately important' or 'very important'. Respondents mainly considered the following objectives to be very important: to prevent and reduce pollution in the marine environment (95%, 192 of 203), to protect and preserve the marine environment (93%, 190 of 204), and to prevent deterioration and restore marine ecosystems (93% 189 of 203). Another objective considered 'very important' is to achieve or maintain good environmental status (89%, 179 of 201).
- A significant share of respondents (48%, 95 of 200) thought their country would not have developed a national marine strategy without the MSFD. This view was most prevalent among NGOs, environmental organisations, and EU citizens. Only 6% of the respondents (12 of 200) believed that their country would have one of similar or greater quality and ambition.
- The development of strong and integrated marine strategies to protect the marine environment is the benefit most immediately associated with the MSFD by respondents; this received the highest percentage of 'very important' responses (51%, 101 of 199). Contribution to the EU's

-

¹² The more forward-looking questions on whether and how to address certain issues with the Directive will be considered at the impact assessment stage.

global commitments; monitoring mechanisms and the establishment of marine protected areas also received relatively high shares of very positive responses.

- Overall, 73% of the respondents (106 of 146) agreed that the concept of good environmental status is the correct one to steer the MSFD. Only 4% (6 of 146) believed this is not the case. A significant portion of public authorities (42%, 10 of 24) were not sure.
- Most of the stakeholders (102 of 147) would have liked to see the process of determining GES in MS marine waters happen together with stronger minimum requirements/guidance provided by the EU. Only 13% (19 of 147) believed Member States should not set the characteristics and boundaries, of which public authorities had the highest share.
- Around two-thirds of the respondents identified insufficient effectiveness or actual
 implementation of the programmes of measures (99 of 151), and inadequate governance (96
 of 152) as very important obstacles hindering the achievement of good environmental status
 for all descriptors.
- Overall, 58% of the respondents (84 of 145) consider the actual implementation costs of the MSFD 'affordable'. NGOs and environmental organisations had the highest shares of the stakeholder groups who hold this opinion. Only 18% (26 of 145) believed the costs are cumbersome, mostly made up of EU citizens (12 of 57) and public authorities (7 of 24).
- According to a significant majority (80%, 116 of 145), the added value of the MSFD far exceeds the efforts of implementing it. The responses were similar across the five biggest stakeholder groups.
- Respondents generally had mixed views regarding the role of the MSFD in strengthening coordination within marine regions. Responses were most negative regarding the Black Sea region, but more positive for the north-east Atlantic and Baltic Sea regions.
- Respondents noted many significant gaps, overlaps and/or inconsistencies between the MSFD and EU environmental legislation/policies. In total, most issues were mentioned regarding the Birds and Habitats Directives (193 of 205), followed closely by the Nitrates Directive (167 of 205), and REACH and other chemical legislation (161 205). The fewest problems were found for the European Green Deal initiatives (e.g. Biodiversity Strategy, Zero Pollution Action Plan, Farm to Fork), for which 56 of 205 replies indicated that there are no problems at all.
- With almost 90% of the responses (129 of 144), there was near consensus among the stakeholders that the MSFD is very important to maintain a dedicated EU framework for the integrated protection and sustainable use of the marine environment. This included 91% of the EU citizens (51 of 56), and 100% of the NGOs (28), environmental organisations (8) and companies/business organisations (3). There were no responses stating that the MSFD is not at all important in this regard.

3. Targeted consultation

Targeted consultation activities addressed a narrower group of stakeholders and experts involved in or impacted by the MSFD. The approach took into account existing CIS networks and WGs as an efficient and effective way of reaching these stakeholders. The following activities were implemented between June 2021 – January 2022:

- > Targeted Survey to authorities/CIS experts
- **Focus Group interviews** with different groups of stakeholders covering the relevant sectors, institutional bodies and competent authorities for the MSFD, and NGOs

3.1 Targeted survey to authorities/CIS experts

To complement the desk research and public consultation, an online targeted survey was addressed to the authorities and experts participating in the CIS WGs. The targeted survey was structured according to the evaluation criteria and was based on the evaluation questions proposed by the Commission. It contained a combination of closed and open questions, allowing some quantification of responses, while enabling the collection of opinions, examples and evidence.

The targeted survey was sent to all members and observers to the CIS. This comprised Member State representatives, NGOs and business associations, EU-level bodies (including the Commission, the JRC, RSC secretariats), and academics/research institutions. A total of 473 individuals were invited by the study team, while a further 420 individuals were in parallel invited from the JRC Expert Networks, with potential overlaps between the two groups¹³. The survey ran online from 1-28 October 2021. 98 responses were received, chiefly from MSFD implementing authorities (40) and research institutions or academics (38). The respondents covered a range of CIS components, often covering more than one area (see Figure 3 and Figure 4).

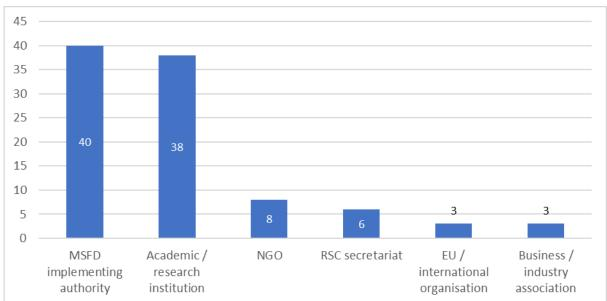


Figure 13. Types of stakeholders responding to the targeted survey, (n=98)

_

¹³ These experts were contacted directly by the JRC and it is not clear how many of the same recipients were also contacted by the study team.

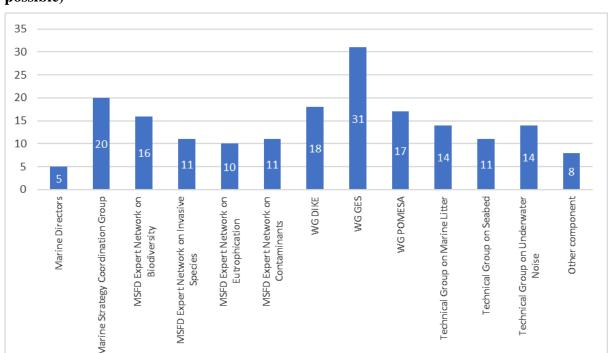


Figure 14. CIS affiliation of respondents to the targeted survey, (n=96, multiple answers possible)

Note: 'other' components usually referred to work on specific MSFD descriptors rather than specific groups (e.g. D1, D3, D4, D10, D11), although one respondent listed HELCOM EG MAMA¹⁴. Three respondents did not clarify 'other'. All but two of the eight respondents also listed other CIS components.

Some of the key findings are presented below:

- Most respondents (81%, 79 of 98) felt the MSFD has led to higher protection and preservation of the marine environment. NGOs, academic/research institutions and business/industry associations were less positive than other stakeholder groups.
- Most respondents considered that measures to improve knowledge/data and regional coordination were at least somewhat effective (81 and 72 out of 98, respectively). Only 23 respondents of 98 though measures to improve the marine environment were very or moderately effective.
- Most respondents considered that the MSFD has improved regional cooperation at least by a limited extent with regard to the encouragement of regionally coherent threshold values, better understanding of marine management needs across regions (both 87 of 98), and the strengthening of cross-border coordination on assessment and understanding (79 of 98).
- Most respondents felt the MSFD has improved the level of knowledge and data collection on marine issues, for example by improving/establishing a marine knowledge framework at national or regional level, improving the overall knowledge of the state of Europe's marine waters, or increasing the priority for research on the protection of the marine environment. On the other hand, only 25 of 94 respondents thought it had reduced costs of integrated monitoring to at least a moderate extent, while only 54 of 96 respondents thought it had led to improved knowledge of sustainable marine management in other areas to at least a moderate extent.

_

¹⁴ HELCOM expert group on marine mammals.

- 78% of respondents (67 of 86) considered a lack of political will at least moderately significant
 when considering the challenges in regional cooperation. A lack of flexibility in the MSFD to
 use lessons learned during implementation was considered at least moderately significant by
 only 32 of 84 respondents.
- A lack of funding and human resources was considered at least a moderately significant challenge when considering data collection and/or knowledge by 87 and 82 of 90 participants respectively.
- When adopting and implementing the MSFD, the following costs were most often identified
 by respondents: time and cost to report to the European Commission, costs required to set and
 implement the MSFD planning process, and costs associated with the additional assessments
 required.
- The greatest benefits identified by respondents included: greater coordination of national, regional, and EU levels, contribution to the EU's global commitments to protect the marine environment, a more efficient monitoring of marine ecosystems and of the human pressures affecting them, and more transparency, data availability and shared knowledge to support marine management at all scales.
- 41 of 91 respondents feel data are moderately harmonised. Only 1 responded that data are well harmonised.
- Most respondents feel reporting under the MSFD is sufficiently aligned (at least to some extent) with the WFD (58 of 91). This was significantly more than the Birds and Habitats Directive, Common Fisheries Policy/fisheries data collection framework and the MSP Directive.
- The greatest challenges identified when reporting under the MSFD were identified by respondents as limited human resources (54 of 81 respondents) and time availability meeting reporting deadlines (46 of 81).
- The main benefit of the European Commission's assessment and recommendations based on Member State reporting was identified as the improved MSFD planning process (assessments, monitoring, selection of measures), which benefits Member State authorities.
- 47% of respondents (46 of 98) considered the concept of GES valid while 43% (42 respondents) disagreed. When asked to explain their response, stakeholders most frequently selected 'impossible to reach within a fixed deadline' (26 of 41), 'not harmonised at EU level' (16 of 41), and 'too complex to monitor and enforce' (12 of 41)
- A significant share of respondents identified the presence of gaps, overlaps or inconsistencies with the WFD (98 of 125), while only 89 of 120 identified any with the Birds and Habitats Directives. Other legislation was infrequently identified by respondents as having problems.
- 94 of 131 respondents identified the presence of gaps, overlaps and/or inconsistencies with the common fisheries policy and the MSFD. 54 of 109 respondents identified such presence with the MSP Directive. Other EU sectoral policies were more infrequently identified by respondents as having problems.
- 64 of 98 respondents identified the presence of gaps, overlaps and/or inconsistencies with the RSCs, while 59 identified the same with the IMO conventions. Other agreements included the Convention on Biological Diversity (52 of 98) and the Ocean-related Agenda 2030 and the SDGs (43 of 98).
- Most respondents believe it is unlikely that Member States could have achieved the same or better marine outcomes without the MSFD

3.2 Focus Group interviews

To complement the responses to the targeted survey, nine focus group interviews were carried out in December 2021 (a final focus group was carried out in the second week of 2022). Participants were chosen together with DG ENV, based on activity in the CIS and the MSFD review. All Member State authority members of the MSCG were invited and split into three sessions according to their availability. A total of 10 Member States participated in the focus groups. Several other Member State representatives were unavailable and were invited to submit written responses, but no such responses were received.

Nine focus group interviews were carried out:

- EU Bodies (four different organisations)
- DG ENV (one organisation)¹⁵
- Member States (10 Member States over three sessions)
- NGOs (six organisations)
- RSCs (three organisations)
- Science-policy (three organisations, comprising international scientific bodies)
- Industry (10 organisations)

The purpose of the focus groups was to fill remaining information gaps and to probe the responses of the targeted survey. Interviews were semi-structured, relying on a pre-established interview guide with common themes and questions, adapted to the type of stakeholder. Each focus group lasted 3-4 hours.

Each focus group had a slightly different objective, however, the following topics were discussed:

- The state of Europe's oceans, including the limitations to achieving GES in certain areas/for certain descriptors, and climate change;
- The role of MPAs;
- The achievements of the MSFD (and the extent to which the MSFD is solely responsible for them), for example the Single-Use Plastics Directive, the amount, quality, and coherence of data/knowledge, communication and the breakdown of silos, public awareness, the establishment of a coherent framework for marine protection;
- The approach of the MSFD, for example, the overall objectives, the quantification of GES, the quality of the environmental targets (and the barriers to setting them), the over-abundance of data/knowledge collection measures in the PoMs compared to 'hard' measures, the 2010 and 2017 GES Decisions;
- The relationship between the MSFD and other sectors/legislation, both in terms of synergies and conflicts, for example when measures fall under jurisdictions of other authorities/actors, streamlining of monitoring/reporting obligations and outputs, conflicting/misaligned objectives and scope, as well as the potential for harmful subsidies;
- The implementation of the MSFD, including barriers to full implementation (as well as possible changes to mitigate them), enforcement, the focus on the procedural aspects of the Directive, the effectiveness of measures, funding, the evolution and understanding of the ecosystem-based approach, the role of the CIS, data and knowledge gaps, costs (both direct and indirect, e.g. monitoring, reporting, administrative measures), reporting timelines;
- Regional cooperation, especially with regard to progress seen between the first and second

¹⁵ Unlike the other Focus Groups, this was composed of participants from a single institution, due to availability.

reporting cycles, the role of RSCs (including differences between marine regions).

• (Indirect) costs of measures to Member States and economic sectors, including adjustment costs, uncertainty, monitoring and reporting efficiency,

3.3 Stakeholder conference

DG ENV held the 2021 MSFD Conference on 17 December 2021¹⁶. A total of 222 participants streamed the conference, out of 342 who registered. Participants mainly came from Belgium, Italy, Spain, Germany, Netherlands, France, Portugal, Greece, Sweden and Ireland, with 53 participants coming from other countries.

The agenda of the conference included two plenary sessions: 'State of our seas' and 'the MSFD – state of play'. These were followed by two breakout sessions.

- Theme A: Achieving GES of EU seas:
 - ➤ A1: Objectives and timeline
 - ➤ A2: A coherent framework
 - ➤ A3: Taking action Measures
- Theme B: making the Directive work
 - ➤ B1: Designing the law to achieve the objectives
 - ➤ B2: Implementing the Directive working together
 - ➤ B3: Communication and enforcement

Speakers included representatives of the EU institutions¹⁷, Member States¹⁸, NGOs¹⁹, the RSCs²⁰, and scientists. Speakers stressed that the state of Europe's oceans is dire, and action is needed to reduce the pressures and mitigate the situation. The role of the ecosystem-based approach was mentioned, along with the need to take a holistic approach within a coherent framework.

Other themes raised by speakers included the barriers and implementation of the MSFD (for example, data collection, the timelines and milestones, political will), coherence with other EU policy and sectors (especially fisheries), and barriers to achieving GES. The fundamental concepts of the MSFD were also discussed, with regard to the ambition and the structure of the Directive; the timeline for implementation; the definition of key MSFD concepts; and enforcement. Another theme raised by several speakers was the need to push the MSFD forward, including ensuring it becomes/remains a political priority, as well as the need for coordination and the break-down of silos.

Other speakers spoke of the role of regional cooperation, the RSCs, and the exchange of views and information between Member States within the same marine region. The alignment of the outputs of both the RSCs and the MSFD were discussed, as was the ambition of both.

3.4 Ad hoc contributions

- **CIS Working Groups** were informed and consulted
- Ad hoc group on the MSFD Review held several meetings in 2022
- **Stakeholder Workshop** in November 2022
- **Territorial Impact Assessment** in May/June 2022

_

¹⁶ https://ec.europa.eu/environment/events/future-our-seas en

¹⁷ DG Environment, DG Maritime Affairs and Fisheries, European Parliament, EEA, Committee of the Regions, European Court of Auditors

¹⁸ Ireland, Sweden, Netherlands, Spain, Denmark, Romania, Slovenia

¹⁹ Seas at Risk, Oceana, International Council for the Exploration of the Sea, CTN – Marine Technology Centre, IFREMER, Coalition Clean Baltic

²⁰ HELCOM, OSPAR, UNEP-MAP

3.5 Feedback from EU decentralised agencies

Representatives from EU institutions were extensively consulted during the consultation activities. This included, in particular, the JRC and the EEA. Representatives from both agencies were invited to participate in all consultation activities, in particular the focus group interviews. Discussions focused on the state of the marine environment and the collection/processing of data, in particular those collected by Member States under the MSFD. The input from both the JRC and the EEA has been reflected throughout the evaluation and the support study.

3.6 Feedback from national, regional, local authorities

Member States were invited to participate in the consultation activities set out in this synopsis report. Out of all public authorities that responded to the online public consultation (30), the majority had a national (13) and regional (12) scope. Most originated from Spain, Portugal (6 each), and Germany (5).

Member State CIS representatives were invited to participate in the targeted survey and the online focus groups. Input was focused on the implementation of the Directive in their respective Member States, in particular the costs and benefits, as well as the relevance and the effectiveness of the Directive. A number of CIS representatives have extensive experience with the MSFD, and provided valuable insight into all aspects of the evaluation. As noted above, not all Member States reacted to the invitations. Of those that did, they were primarily national or federal-state level representatives, consisting of members from the respective ministries and/or environment agencies. Member States that responded to targeted consultations (either via survey or in the focus group) included:

- Belgium
- Bulgaria
- Croatia
- Cyprus
- Denmark
- Estonia
- Finland
- France
- Germany
- Ireland
- ItalyMalta
- Netherlands
- Poland
- Portugal
- Slovenia
- Spain
- Sweden

The input gathered from Member State authorities proved very useful and has been used extensively throughout the evaluation and support study.

4. Analysis and evaluation of evidence

The evaluation framework formed the basis for the detailed review of evidence and analysis of each evaluation question. The evaluation matrix identifies the linkages between the evaluation questions, the information required, and the data collection tools used.

The analysis followed the basic rules of content analysis, i.e. it focused on the categorisation and

summary of the data from dispersed sources (documentary review, targeted consultation questionnaire, public consultation, interviews) and thus the identification of important issues and linkages between different aspects of a subject. The analysis had both quantitative and qualitative elements.

Both the targeted survey and the online public consultation were made available online, using EU Survey. Results from both questionnaires were downloaded in Excel format, which facilitated the statistical analysis. A small data analysis team was responsible for cleaning the data and preparing it for use by the wider team. General results of closed questions, as well as results by stakeholder group, were compiled and provided in a readable format to the contractor's team preparing the evaluation support study.

Responses to open questions and interviews were analysed separately by the evaluation team. Due to the relatively small number of responses to both the online public consultation and targeted survey, there was no need to develop any pre-screening processes or use machine learning.

The data were also scanned for evidence of campaigns, in particular, in the responses to the two surveys (public and targeted). A total of 26 respondents to the public consultation appeared to have coordinated their responses, based on similar responses to open questions. Similar responses were also submitted by respondents from the same organisation, especially in the responses to the targeted survey. However, in both the public and targeted consultations, the responses were not identical across the entire survey, and these submissions made up only a small share of the total. The decision was made to analyse these responses together with other responses.

5. Use of gathered input

The results of the consultation activities set out above were used extensively in the preparation of the 2022 evaluation support study and the subsequent drafting of the evaluation SWD. It is noted that the consultation activities were not limited to this evaluation, and the roadmap and online public consultation both included aspects relevant to an impact assessment. The results concerning these aspects (i.e. 'forward-looking' questions) are only peripherally reflected in the evaluation and the support study. They will, however, be considered in during any further review of the MSFD. All other relevant information has been considered.

Each survey question was allocated to the relevant evaluation criterion(a) so as to ensure that responses to all questions were considered. The evaluation support study authors then selected the relevant data to present in the report in graphical form (generally or by stakeholder group) as part of the response to each evaluation question.

Triangulation (looking at ideally three or more sources of evidence from different perspectives) was the basis for the content analysis and the distillation of judgements and conclusions. This was a complex undertaking, which relied to a certain extent on professional judgement, supported in each case by clear presentation of the available evidence.

Consultation evidence was particularly useful for the assessment of direct and indirect compliance costs. The targeted survey asked stakeholders to estimate study to estimate the annual time spent to carry out the administrative activities required by the MSFD. These figures were then used as a basis for estimating the administrative costs of the MSFD, as presented in the Efficiency chapter of the SWD and Annex IV. The focus group with industry representatives was used to get a qualitative understanding of the extent to which the implementation of the MSFD to date had major impacts on economic activities, and the extent of those impacts.

6. Challenges regarding the representativity of consultation activities

The consultation relied heavily on the existence of the CIS process for the MSFD, which gathers together a wide range of MSFD stakeholders and greatly facilitated contacting this broad group. The

CIS can be assumed to cover all stakeholders active in MSFD implementation, however, the selection of the focus group participants, with the exception of the three Member State focus groups, was not based on CIS participation alone, and thus ensured no relevant stakeholders had been overlooked.

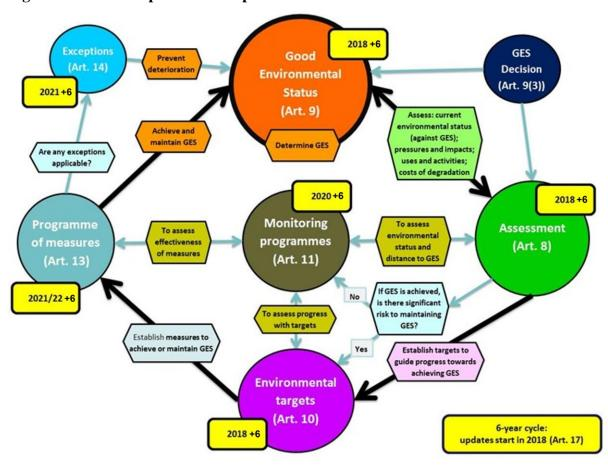
The consultation process was also limited by the self-selecting nature of the surveys and focus groups. The online public consultation survey, for example, cannot be considered an accurate representation of the general public, as it is assumed that only those with an interest in the MSFD/marine issues took the time to complete it. Furthermore, as mentioned, a large number of respondents were invited to complete the targeted survey, with around 10% of invitees responding. Similarly, a high number of focus group invitees either did not reply to invitations (despite reminders) or were unable to attend the dates set and failed to provide written responses. Those that did participate can therefore be assumed to be motivated to participate in the MSFD review. This means that the views of the motivated are reflected, while those of the less motivated are not, which may have created a bias in the information.

In addition to sampling issues, the nature of the closed questions — which were sometimes very high level and too complex to answer by ticking a box - proved difficult for some respondents and led, in certain cases, to many respondents choosing middle responses (e.g. 'to a moderate extent') or no response at all. This was partly overcome by the explanations that respondents provided in openended questions and did not hinder a good overview of stakeholders' opinions on key aspects of the Directive.

ANNEX VI. MSFD IMPLEMENTATION PROCESS AND GOVERNANCE

1. MSFD Implementation process

Figure 15. MSFD implementation process



2. The MSFD Reporting and review mechanism

Articles 12 and 16 of the MSFD require the Commission to **assess** whether the notified information constitutes an appropriate framework to meet the requirements of the Directive (including the consistency of marine strategies within marine regions). These reports, which are prepared every 6 years, have taken the form of Commission Communications, accompanied by staff working documents (SWDs) containing more detailed assessment and/or guidance²¹.

Article 17 of the MSFD requires Member States to review the elements of their marine strategies in a coordinated manner every 6 years after their initial establishment. Updates must be sent to the Commission, the regional sea conventions (RSCs) and any other Member State concerned, within 3 months of being made publicly available (in accordance with Article 17(3)).

Member States are also required to prepare and submit interim reports describing their progress in implementing the PoMs. To facilitate the systematic and comparable analysis of Member States' reports, the Commission developed and informally agreed a 'reporting package' with Member States. In June 2012, the high-level political group of Marine Directors (see Section

-

²¹ For the overall approach and purpose of Member State reporting under the MSFD, see European Commission, *Approach to reporting for the Marine Strategy Framework Directive*, https://circabc.europa.eu/rest/download/d13fa277-5147-4c02-aea0-3be8f9344807

3.3.1) endorsed this package²².

Reporting guidance documents and reporting sheets were developed for all subsequent reporting exercises²³. Member States were asked to submit their reporting sheets, together with their national reports and any other supporting documentation, to the EEA **ReportNet** system²⁴ by 15 October 2012.

All information reported by Member States is publicly available through the Water Information System for Europe (WISE Marine)²⁵, a website managed by the European Environment Agency and providing information and data on the state of Europe's seas, and action to protect and improve it.

In addition to these cyclical reports, Article 21 requires the Commission to prepare a progress report on the establishment of marine protected areas (MPAs), based on information submitted by Member States²⁶.

Article 23 requires the Commission to review the Directive by July 2023 and propose any necessary amendments.

As a result of the cyclical reporting and assessment, information on the implementation of the different aspects of the marine strategies becomes available at different points in time, including the various assessment reports from the Commission on each of these aspects.

3. COM (2017) Decision on good environmental status

Achieving or maintaining good environmental status (GES) is the overarching objective of the Directive. GES represents a desirable state of the marine environment based on science and a number of additional principles, including the precautionary principle. It sets the boundaries within which the sustainable use of marine ecosystems can take place through the adoption of quantitative 'threshold values'. In this, it represents the foundation of the ecosystem-based approach (EBA) for the management of human activities at sea. Clear, quantitative, consistent and coherent determinations of GES are therefore a critical step in the effective implementation of the Directive.

Article 9(1) requires Member States to determine for each marine region or subregion 'a set of characteristics for good environmental status' using the qualitative descriptors listed in Annex I of the Directive, taking into account the indicative lists of elements set out in Tables 1 and 2 of Annex III. These include physical and chemical features, habitat types, biological features and hydro-morphology (Table 1) and the pressures or impacts of human activities in each marine region or subregion.

Article 9(3) gives the Commission delegated powers to lay down criteria and methodological standards to ensure consistency in Member States' determinations of GES. In 2010, the Commission adopted Decision 2010/477/EU, as the key reference framework for Member States' first determination and subsequent reporting of GES in 2012, as well as the 2014

-

²² Marine Directors, 2012, Informal meeting of Water and Marine Directors of the European Union, Candidate and EFTA Countries, Warsaw, 8-9 December 2011, Final Synthesis: https://circabc.europa.eu/ui/group/326ae5ac-0419-4167-83ca-e3c210534a69/library/4f87f0d0-0033-40e8-8513-d6e5fa9213b3/details

²³ MSFD reporting processes to date are available here: https://cdr.eionet.europa.eu/help/msfd

²⁴ https://cdr.eionet.europa.eu/help/msfd

²⁵ Wise Marine, homepage: https://water.europa.eu/marine

²⁶ Latest report from the Commission on the progress in establishing marine protected areas (as required by Article 21 of the Marine Strategy Framework Directive 2008/56/EC), COM/2015/0481 final. Available at: https://eur-lex.europa.eu/legal-content/EN/ALL/?uri=CELEX:52015DC0481

monitoring programmes. It established criteria to be used by the Member States to determine the GES of their marine waters and to guide their assessments of that status in the first instance.

The Decision was revised in 2017, in time to support a successful update of marine strategies that were due by 201827. The 2017 GES Decision 'aimed at a clearer, simpler, more concise, more coherent and comparable set of good environmental status criteria and methodological standards'28. The 2017 GES Decision also introduced a distinction between primary and secondary criteria, with the latter only to be considered if/when they were assessed as 'posing a risk to the marine environment and the achievement of GES'. Translating GES into measurable elements, identifying parameters and defining objective values is essential, not only for measuring progress but to improve the coordination of marine strategies within a region.

4. Common Implementation Structure for the implementation of the MSFD

To facilitate the implementation of the MSFD, the European Commission established the common implementation strategy ('CIS'), which aims to develop common approaches, pool resources through experience-sharing, and bring together the best technical expertise to answer practical challenges.

MARINE DIRECTORS REGULATORY COMMITTEE MARINE STRATEGY COORDINATION GROUP Working Agency groups from other EU policies (WFD, BHD, CFP) (HELCOM, OSPAR. Partners and Convention, Bucharest WG POMESA WG DIKE projects (ICES, JPI Oceans, etc.)

Figure 16. Structure of the common implementation strategy

Source: Authors' development.

The CIS is composed of several working groups, each tackling an aspect of the Directive that needs coordination.

- The meeting of Marine Directors constitutes the highest-level group of the CIS, overseeing the overall implementation of the Directive.
- MSFD Regulatory Committee was established under Article 25 of the Directive.

²⁷ European Commission, Commission Decision (EU) 2017/848 of 17 May 2017 laying down criteria and methodological standards on good environmental status of marine waters and specifications and standardised methods for monitoring and assessment

²⁸ European Commission, Commission Decision (EU) 2017/848, Preamble (4).

- Chaired by the Commission, it is composed of representatives of all Member States. It should assist the implementation of the Directive by steering strategic decisions.
- Marine Strategy Coordination Group (MSCG) is an informal expert group. Pursuant to Article 1 of the Rules of Procedure²⁹, it 'coordinates the joint activities between the European Commission and the EU Member States to support the implementation of Directive 2008/56/EC'.

According to its Rules of Procedure, the tasks of the CIS are further divided into **three working groups (WG)** to provide technical, scientific and socio-economic input, delivered in technical documents advising the MSCG. In parallel, **four technical groups (TG)** are also established under the current CIS work programme to provide the working groups with technical expertise on specific emerging obstacles. Overall, the activities of the TGs feed the work undertaken by the WGs as appropriate, with the MSCG monitoring, coordinating and overseeing their work.

- Working Group GES helps Member States to develop common approaches to undertake initial assessments of marine waters, determine GES, set environmental targets and monitor the state of the marine environment (Articles 8, 9, 10, 11 MSFD).
- Working Group DIKE was created to support Member States with their data reporting obligations and led the development of the reporting sheets for monitoring programmes and PoMs. It seeks to develop a common understanding of the Directive's reporting requirements (including reporting guidance, as discussed in Section 3.1.2), as well as streamlining data flows.
- Working Group POMESA (Programme of Measures and Socio-economic Analysis) aims to develop common methodologies and approaches among Member States to carry out a socio-economic analysis of the use of their marine waters and to assess the cost-effectiveness of measures taken to achieve GES (Article 8(1)(c)).
- TG on Marine Litter and TG on Underwater Noise provide valuable technical advice on the harmonisation of monitoring methods for D10 and D11. They prioritise research and constitute a forum to exchange principles and best practices on target setting and assessment methodologies.
- **TG Seabed** was later established to work on seabed habitats and seafloor integrity (D1 and D6).
- **TG on Marine Data** focuses on IT-related discussions and the technical challenges that may arise from data management and reporting³⁰. It seeks to support and facilitate the work of WG DIKE.

MSFD Expert Networks established by the JRC on Descriptors D1 (Biodiversity), D2 (non-indigenous species), D5 (Eutrophication) and D8/D9 (Contaminants) facilitate discussions on technical aspects of the MSFD implementation by providing a forum to harmonise methodologies and agree on ways forward with Member States, RSCs and scientific communities.

The Regional Seas Conventions, as well as external stakeholders (NGOs or industry) are also invited to attend MSCG meetings as **observers**.

_

²⁹ Marine Strategy Coordination Group, 2013, Rules of Procedure of the informal Commission group of experts on the implementation of the Marine Strategy Framework Directive 2008/56/EC, adopted on 4 February 2013, https://circabc.europa.eu/ui/group/326ae5ac-0419-4167-83ca-e3c210534a69/library/a4e878a5-2217-41b3-ab5a-68caa4cf38b3/details

³⁰ European Commission, *Our Oceans, Seas and Coasts*, https://ec.europa.eu/environment/marine/eu-coast-and-marine-policy/implementation/reports_en.htm

4. Databases and programmes relevant to MSFD:

ReportNet: data repository, is the e-Reporting platform for reporting environmental and climate data to the European Environment Agency (EEA). The MSFD assessments and underlying data are submitted using this system.

WISE Marine³¹ data management platform/system that provides access to information and data on the state of Europe's seas, on the pressures affecting them, and on the actions being taken to protect and conserve the marine environment. This information is collected at the European level through implementation and reporting for the EU Marine Strategy Framework Directive (MSFD, Directive 2008/56/EC), as well as from other European legislation and initiatives that are relevant for the marine environment. The WISE Marine platform is a partnership between the European Commission and the European Environment Agency (EEA).

The platform relies on EU Member States' reported information and provides a window to display their reports at national, regional and European levels. WISE Marine has also contributions from other stakeholders involved in the MSFD common implementation strategy, and counts on collaboration with regional sea conventions, as well as other partners and platforms/infrastructures that are involved in marine data collection and sharing in Europe.



EMODnet (the European Marine Observation and Data Network) is a network of organisations supported by the EU's integrated maritime policy. These organisations work together to aggregate data coming from different observing activities,, process the data according to international standards and make that information freely available as interoperable data layers and data products. This 'collect once and use many times' approach benefits all marine data users, including policy makers, scientists, private industry and the public. Available data are used to create and make available multi-resolution maps of all Europe's seas and oceans, spanning all seven disciplinary themes. More than 120 partner organisations are currently involved in the EMODnet service. To further increase the quantity and quality of available European marine data, the EMODnet Data Ingestion Portal was launched in 2017. It takes a pro-active and strategic approach, to target datasets that can fill key gaps by reaching out to other initiatives or specific communities that are collecting data but who do not traditionally share their data, such as the private sector.

COPERNICUS is the European Union's Earth Observation Programme, looking at our planet and its environment for the benefit of all European and global citizens. The **Copernicus Marine Service** (CMEMS) transforms satellite and in situ data into systematic reference

_

³¹ https://water.europa.eu/marine

information on the physical and biogeochemical state, variability and dynamics of the ocean and marine ecosystems for the global ocean and the European regional seas. CMEMS supports the implementation of EU policies and the MSFD, especially through its Ocean Monitoring Indicators, a portfolio of essential ocean variables used to evaluate ocean health, and the Ocean State Report, an annual assessment of the state of the ocean. The expertise and products of the Copernicus Marine Service support national services and bodies implementing public policies by supplying scientifically assessed, relevant, and free ocean information.

ANNEX VII. STATE OF PLAY FOR THE MARINE ENVIRONMENT AND MARINE STRATEGIES

1. Summary of the state of environment (by descriptor)³²

Table 7. State of the marine environment by descriptor, comparison 2012-2018

Descriptor	State in 2018					2012 Baseline ³³						
D1: Biodiversity		nber States reported status of species an										
	Ecosystem component			Not assessed	component	Conclusions on GES assessments						
		Small-toothed cetaceans	3%	53%	44%		Over 54% of the 'GES' assessments for marine mammals are 'unknown' for all criteria. For marine mammals distribution is the criterion with mor assessments of 'not good' reported					
	Marine	Deep-diving toothed cetaceans	8%	25%	67%	Marine mammals						
	mammals	Baleen whales	15%	31%	54%		Most assessments of 'good' environmental status for marine mammals have a 'stable' trend					
		Seals	18%	47%	34%		Over 40% of the 'GES' assessments for seabirds are 'unknown' for all criteria.					
		Grazing birds	43%	22%	35%		For eachings' nonvious condition is the suitarion with					
	Seabirds	Wading birds	8%	50%	42%	Seabirds	For seabirds' population condition is the criterion with more assessments of 'not good' reported.					
		Surface-feeding birds	18%	37%	45%		Most assessments of 'good' environmental status for seabirds have an 'improving' or 'stable' trend, whilst most					

³⁴ WISE Marine: Good Environmental Status (GES) assessments of EU marine waters by integration level (europa.eu)

³² Adapted from the key messages set out in EEA's 'Marine Messages II' and SWD(2020) 61 final, parts I-III, unless otherwise specified. Information related to achievement of GES in 2018 comes from WISE-Marine and is based on 2018 Member States' reports of Article 8 MSFD.

³³ Adapted from SWD(2014) 49 Final, EEA's Marine Messages I and ETC/ICM, 2015.

⁴¹ ETC/ICM, 2015. Initial Assessment of European Seas based on Marine Strategy Framework Directive Article 8 reporting – Summary report, ETC/ICM Technical Report 1/2015, Magdeburg: European Topic Centre on inland, coastal and marine waters, 80 pp.

Descriptor	State in 2018					2012 Baseline ³	3
		Pelagic-feeding birds	29%	27%	44%		assessments of 'not good' have a declining trend associated with them.
		Benthic-feeding birds	7%	59%	34%		Over 56% of the 'GES' assessments for marine reptiles are 'unknown' for all criteria.
	Reptiles	Turtles	12%	19%	69%		For marine reptiles population size (4%) is the only criterion with a 'not good' assessment.
		Coastal fish	6%	30%	64%	Reptiles	
	Fish &	Pelagic shelf fish	4%	54%	42%		All marine reptile assessments of 'good' environmental status have an 'improving' or 'stable' trend, whilst the only
	cephalopods	Demersal shelf fish	3%	57%	69%		marine turtle assessment of 'not good' has a 'declining' trend associated with it.
		Deep-sea fish	8%	23%	69%		Over 40% of the 'GES' assessments for marine fish are 'unknown' for all criteria
	Pelagic habita	agic habitats 7% 47% 46%				Fish &	For marine fish population size is the criterion with more assessments of 'not good' reported.
	Sea are in good east Atlantic remain at risk,	species are still at risk d status, and little pro- Ocean, many marine even while some spe	gress has le mamma ecies are i	been seen ³ ls and fis recovering	55. In the north- sh populations g. Marine birds	cephalopods	Most marine fish assessments of 'good' environmental status have an 'improving' or 'stable' trend, whilst for the marine fish assessments of 'not good' there isn't a clear pattern.
	remain at risk in these regions ³⁶ . In the Mediterranean and Black Seas, overfishing affects more than 87% of key species ³⁷ , and the negative effects of pollution on the marine environment are of particular concern ³⁸ . Significant data gaps are observed in all marine regions, with species poorly monitored and information incomplete ³⁹⁴⁰ .						Over 46% of the 'GES' assessments for water column habitats are 'unknown' for all criteria.

³⁵ HELCOM. (2023). State of the Baltic Sea. Third HELCOM holistic assessment 2016-2021. Baltic Sea Environment, Proceedings n°194. ³⁶ OSPAR, Key findings from OSPAR's Quality Status Report 2023, https://www.ospar.org/work-areas/cross-cutting-issues/qsr2023

³⁷ SWD(2020) 61 final, part II

³⁸ European Commission, The common fisheries policy today and tomorrow: a Fisheries and Oceans Pact towards sustainable, science-based, innovative and inclusive fisheries management, COM/2023/103 final

³⁹ SWD(2020) 61 final, part I

⁴⁰ See for example the data limitations set out in UNEP/MED, Decision IG.26/3, The 2023 Mediterranean Quality Status Report and a Renewed Ecosystem Approach Policy in the Mediterranean

Descriptor	State in 2018	2012 Baseline ³³
		For water column habitats condition is the only criterion with assessments of 'not good' reported.
		All water column habitat assessments of 'good' have a 'stable' or 'unknown' trend, whilst all assessments of 'not good' have an 'unknown' trend.
		Decrease of population size, loss of distributional range and loss of habitat due to exploitation or invasive species were being observed for many European marine species such as the Blue Fin tuna, the Angel shark, and the European eel. The eel population was approximately 1 % of its size 20 years before. Only 10% of the assessment of marine habitats and 3% of the assessments of marine species protected under Natura 2000 were considered to be in favourable conservation status.
		Main pressures were identified as fisheries, pollution (eutrophication; hazardous substances) and non-indigenous species, with the effects of climate change threatening to further exacerbate existing impacts.
		Larger-bodied animals and top predators were particularly impacted by these pressures, and disappearing throughout Europe's marine regions, leading to disturbances in the food web and affecting ecological processes such as disease control, spread of invasive species and biogeochemical exchanges.
		Despite these trends, only a few marine species had so far become extinct in European seas. Among them are the Baltic Sturgeon and the Great Auk.
D2: Non- indigenous species	The cumulative number of non-indigenous species continues to increase, in particular in the Mediterranean ⁴² and the Baltic ⁴³ . There are over 800 marine non-indigenous species in Europe's seas, mostly occurring in the Mediterranean Sea ⁴⁴ . Roughly 7% of the marine non-	In Europe, more than 1, 350 marine species have been introduced in European Seas since the 1950's, with almost 300 new species reported since 2000. Most introductions have occurred in the Aegean-Levantine subregion-region in the

 ⁴² UNEP/MED, The 2023 Mediterranean Quality Status Report, as above.
 ⁴³ HELCOM, State of the Baltic Sea, 2023, as above.
 ⁴⁴ Tsiamis, K., et al., Marine Strategy Framework Directive, Descriptor 2, Non-Indigenous Species, EUR 30640 EN, Publications Office of the European Union, Luxembourg, 2021.

Descriptor	State in 2018	2012 Baseline ³³
	indigenous species are potentially invasive ⁴⁵ . However, NIS introductions may be decreasing in the north-east Atlantic (data is inconsistent) ⁴⁶ and the rate of new introductions seems to be decelerating. These findings need to be considered with care as data is biased due to the increase in monitoring efforts in the last years ⁴⁷ . Overall, only 27% of marine waters were reported in 2018 to be in GES for newly-introduced NIS, and only 12% for established NIS.	Mediterranean Sea, since the opening of the Suez Canal in 1949, however all marine regions are affected. Pressures identified included the handling of ballast water, and through aquaculture and the aquarium trade. Based on the 2012 MSFD reporting, the assessment of the descriptor Non-indigenous species was mostly unknown due to the lack of qualitative data in the vast majority of Member States.
D3: Commercial fish stocks	In recent years, more and more stocks have reached sustainable levels. However, additional efforts are needed, and CFP objectives are not yet met ⁴⁸ .Good progress has been seen in particular in the Iberian Sea and Atlantic. In the Mediterranean and Black Seas, some improvements have been seen, however progress is slow and the situation is still concerning. In the Baltic, many commercial fish stocks are in an especially poor state because of overfishing as well as other pressures on the environment and marine ecosystems ⁴⁹ . In 2018, only 7% of commercial fish and shellfish populations across European waters were reported to be in GES, while 52% were not in GES and 41% were not assessed.	Cumulative fishing levels meant 39% of fish stocks in the north-east Atlantic Ocean and 88% in the Mediterranean and Black Seas were overfished. The continuous use of bottom trawling and other high-impact fishing gear has destroyed seafloor habitats and compromised its biodiversity. By-catch by the EU fishing fleet was estimated at around 200 000 seabirds annually. Based on the 2012 MSFD reporting: • 16 Member States reported on occurrence of the pressure, only 8 provided (partial) semi-quantitative information on fishing pressure. • Proportion of area affected by the pressure differs immensely between Member States, even within regions. • Overall in the EU, occurrence of the pressure on fish was reported for approximately 60% of the area of which about half indicted the pressure occurred in 5–25% of the area, and one-third 75–100% of the area. • For shellfish this was mostly unknown or not reported.

⁴⁵ Report from the Commission to the European Parliament and the Council on the implementation of the Marine Strategy Framework Directive (Directive 2008/56/EC), COM(2020) 259.

 ⁴⁶ OSPAR, OSPAR's Quality Status Report 2023, as above.
 47 https://circabc.europa.eu/ui/group/326ae5ac-0419-4167-83ca-e3c210534a69/library/c4dad33b-376c-437d-a789-1cae7e5dcccf/details
 48 European Commission, The common fisheries policy today and tomorrow, COM/2023/103 final

⁴⁹ HELCOM, State of the Baltic Sea, 2023, as above

Descriptor	State in 2018	2012 Baseline ³³
D4: Food webs	The overall state of marine food webs cannot be fully assessed, however many trophic guilds showing deteriorating trends due to anthropogenic pressures. This especially concerns the declining numbers of several top predators. There are, however, some examples of recovery for key species/groups of species ⁵⁰ . In 2018, 10% of coastal ecosystems were reported to be in GES, 25% not in GES and 65% were not assessed. For shelf ecosystems, the share in GES was slightly better, at 22%, 13% were not in GES and still 65% not assessed, highlighting knowledge and methodological gaps for this descriptor.	The food web was being affected by pressures such as climate change and other human activities. Such impacts are of the most insidious kind as they slowly but pervasively break ecological interactions. These impacts act first locally and then at a larger scale, potentially leading to ecological tipping points from which there are little or no return. Ultimately, this can lead to the extinction of species and the loss of ecosystem resilience.
D5: Eutrophication	Eutrophication remains an issue in EU coastal waters ⁵¹ . The Baltic Sea is particularly affected, with 97 % of the region eutrophic ⁵² and no clear signs of recovery in recent years ⁵³ . In 2018, only 12.5% of EU waters were assessed as being in GES for eutrophication while 67% were not in GES (18.5% were not assessed).	Pollution from land-based activities, inland waterways (agricultural fertilisers including manure), poorly or untreated wastewater, and airborne pollution were widely recognised as contributing to eutrophication. It was acknowledged that eutrophication levels must be reduced, but that it would be difficult to implement.
	Nutrient inputs from point sources have significantly decreased; although inputs from diffuse sources remain high. Measures to mitigate eutrophication are starting to have results, but full recovery will take decades ⁵⁴ .	EEA indicators show that between 1985 and 2010, overall nutrient concentrations have been either unchanging (84% of reported stations) or decreasing, and that between 1985 and 2010 concentrations at 87% of stations remained unchanged.
		Based on the 2012 MSFD reporting:
		 In about 1/3 of the marine waters, the pressure (nutrient concentration) is reported to occur in >5% of the marine waters of Member States. A stable pressure or decreasing trend for nutrient concentrations and loads is observed in 50% of EU marine waters. As for organic matter, most Member States reported that the level of pressure is unknown or not reported.

SWD(2020) 61 final, part II
 SWD(2020) 61 final, part III
 EEA, The European Environment—State and Outlook 2020: Knowledge for Transition to a Sustainable Europe, 2019
 HELCOM, State of the Baltic Sea, 2023, as above.
 SWD(2020) 61 final, part III

Descriptor	State in 2018	2012 Baseline ³³
		• Strong impacts on water column and seabed habitats, extending to >25% of the surface area of an assessment area are reported for 5% of the total EU marine waters.
D6: Seabed integrity	Seabed habitats are under significant pressure across European seas from demersal fishing, coastal developments and other activities. About 79 % of Europe's coastal seabed and 43% of shelf/slope area is considered to be physically disturbed, with around one fifth of the European seabed habitats classified as threatened ⁵⁵ . Only 15% of seabed habitats (benthic broad habitats) were assessed to be in GES in 2018 and 36% not in GES. Almost half were not assessed (49%).	 Based on the 2012 MSFD reporting: Over 76% of the 'GES' assessments for seabed habitats are 'unknown' for all criteria. For seabed habitats condition is the criterion with more assessments of 'not good' reported. Most assessments of 'good' environmental status for seabed habitats have a 'stable' trend, whilst the few assessments of 'not good' for seabed habitats normally have a 'declining' trend.
D7: Hydrographical conditions	The understanding of this descriptor still varies, leading to inconsistent data. However, around 30 % of EU's coastline appears affected by permanent hydrographical changes, and about 25 % of the coastal strip is subject to temporary or permanent seabed habitat loss due to energy infrastructure and ports, as well as natural resource exploitation ⁵⁶ . In 2018, Member States reported that 39% of hydrographical changes in EU waters were in GES, meaning that they did not lead to adverse effects on species or habitats.	 45% of EU waters were reported under low level of pressure from hydrological processes. The level of pressure and impact was not reported for 30% of EU waters. High level of pressure due to hydrological processes alteration was reported for the Mediterranean, where 30% of the area is under a high level of pressure (75%–100% altered conditions). NE Atlantic (70% of area under pressure) and Baltic Sea (62% of the regional sea area) have a large proportion of area exposed to a low level of pressure (<1%). Impacted features are mainly physical and chemical characteristics of the water column habitat, benthic habitat characteristics, physical and chemical characteristics of the water column habitat, and functional groups such as birds, fish, mammals and reptiles. Only few Member States have reported on the status, most Member States have reported that status is unknown or have reported other statuses other than good/not good.

 ⁵⁵ EEA, Marine Messages II
 ⁵⁶ EEA, The European Environment—State and Outlook 2020, as above.

Descriptor	State in 2018	2012 Baseline ³³
D8: Contaminants	80 % of European seas assessed have been classified as being problem areas with respect to contamination ⁵⁷ . Contaminant concentrations remain above agreed thresholds in large parts of the coastal, territorial and offshore waters across all the marine regions in Europe ⁵⁸ .	Mercury, lead, cadmium, lindane, HCB, PCB and DDT7 have been banned from use, but are still found in the environment. EEA indicators shows concentrations of HCB and lindane are generally low/moderate, concentrations of cadmium, mercury and lead moderate, and PCB and DDT moderate/ high.
	However, EU/global initiatives have reduced concentrations of some hazardous substances in the marine environment. Oil spills and discharges from offshore oil/gas installations and shipping have also decreased ⁵⁹ .	Between 1998-2010, lead, lindane, PCB and DDT generally declined in the Northeast Atlantic Ocean, however, in the Mediterranean Sea, more than a third of stations show of high concentrations of these contaminants. A general upward trend was found for mercury and lead.
	Only 17% of EU waters were assessed as being in GES for ubiquitous, persistent, bio-accumulative and/or toxic substances (UPBT) in 2018 and 30% for non-UPBT substances.	 Pressure related to synthetic hazardous substances was most frequently observed in shallow water substrates. Impacted elements reported in shallow waters were unspecified functional groups, fish and birds. Very few elements impacted are reported in deeper waters. Activities that most affected the levels of these substances in decreasing order were: industry, urban development, shipping, agriculture/forestry and oil/gas. Tourism and solid waste disposal ranked lowest. However, it should be noted that the data does not distinguish which hazardous substance type these activities impact. Only between 14 and 36% of the total area where an assessment was made, was actually given a status of 'Good', 'not good', or that the status was graded in some other fashion ('Other status'). Overall the result at EU level indicates that 18% of waters were exposed to low or medium pressure (i.e. <5%) related to non-synthetic hazardous substances and 4.3% of waters were exposed to low or medium pressure (i.e. <5%) related to synthetic hazardous substances.

 ⁵⁷ EEA, Marine Messages II
 ⁵⁸ See for example HELCOM, State of the Baltic Sea, 2023, as above.
 ⁵⁹ SWD(2020) 61 final, part III

Descriptor	State in 2018	2012 Baseline ³³
D9: Contaminants in seafood	Overall, contaminants regulated by Regulation 1881/2006 are below the maximum concentration levels. Concentration trends are either stable or decreasing, with the exception of cadmium in the Black Sea ⁶⁰ . In 2018, 43% of EU marine waters were assessed as being in GES for contaminants in seafood, 32% not in GES and 25% unknown.	 Only 5 out of the 23 Member States reported information on non-synthetic and synthetic hazardous substances in seafood. The results available indicated that about 6% of the marine area was exposed to low or medium pressure (i.e. <5%) for non-synthetic and synthetic hazardous substances in seafood. Only 2 Member States reported information on non-synthetic hazardous substances in seafood, and only one reported on the level of pressure (their entire area as <1%).
D10: Marine litter	In 2018, only 10% of EU waters were assessed as being in GES for the abundance of litter in the environment, and 41% were assessed as not in GES. Knowledge and methodological gaps prevented meaningful assessments of micro-litter and litter in species. The latest trends related to coastline litter show a clear decrease of the presence of macro-litter on European beaches in the past years, with an estimated 39% EU-wide decrease between 2016 and 2021 (48% in the Mediterranean). Further improvements can be seen: 51% of North Sea fulmars have more than 0,1g of plastics in their stomachs, compared to 58% in the previous period ⁶¹ . Marine litter is still found along the shoreline, water column and seafloor, although concentrations vary greatly also within marine regions ⁶² . The Black Sea appears to be more affected by marine litter than other European seas ⁶³ . In 2020, single-use plastics represented 50 % of all European beach litter items and fishing gear containing plastics accounted for another 27 % ⁶⁴ .	 Systematic monitoring had not yet taken place across Europe. Based on the 2012 MSFD reporting: All Member States recognised the problem of marine litter, but assessment was generally not performed consistently over the EU marine areas. No Member State reported 'good' status and 18% of the Member States reported 'not good' status for shore litter. 6% of Member States reported good status and 14% 'not good' status on seabed litter. Many times the status was not assessed. Main activities, causing the pressure at EU level are shipping, tourism recreation, fisheries, urban and industry. Quantities of litter washed ashore and/or deposited on coastlines were reported as stable in 20% of EU waters. Similarly, quantities of litter deposited on the seafloor were reported as stable in 21% of EU waters.

⁶⁰ SWD(2020) 61 final, part III
61 OSPAR 2023 QSR, Indicator assessment, Plastic Particles in Fulmar Stomachs in the North Sea
62 See for example UNEP/MED, The 2023 Mediterranean Quality Status Report, as above; or the Summary of Key Issues from the Assessment of the marine environment in the Black Sea based on findings from the EMBLAS projects and JRC Marine Modelling Team
63 Summary of Key Issues from the Assessment of the marine environment in the Black Sea, as above

⁶⁴ SWD(2020) 61 final, part III

Descriptor	State in 2018	2012 Baseline ³³
		Features, impacted by marine litter are mainly predominant habitats, marine biota (turtles, cephalopods). At EU level impact from marine litter was most frequently observed in marine shelves.
D11: Underwater noise	91 % of Europe's seas are estimated to be exposed to continuous shipping noise ⁶⁵ , while impulsive underwater noise from offshore energy platforms, construction operations or marine research likely occurs in 8% of EU marine area ⁶⁶ . The Mediterranean Sea has the largest area of intensive maritime traffic, the main source of continuous underwater noise ⁶⁷ . A register of impulsive noise sources was established, but leaving large gaps in monitoring and knowledge ⁶⁸ . In 2018, over 90% of EU waters were not assessed by Member States against GES. Most activities likely to cause underwater noise are expected to increase in the near future, thus it is highly probable that from underwater noise will also increase ⁶⁹ .	 There had been little work on the exact distribution of sources of sound in EU waters and systematic monitoring had not been conducted to clarify the impact of sound on marine species. Based on the 2012 MSFD reporting: Very little information had been provided on the status, status trend, and confidence of the noise pressure level for the various Member States. Overall the impulsive noise pressure seemed to be increasing while the pressures from continuous sound seemed to be more stable. Shipping was by far the most frequently ranked activity causing noise pressure in the assessment, followed by renewable energy, oil and gas activities as well as research surveys. Only one Member State reported on status trend for both impulsive and continuous noise pressure (both reported to be 'not good')

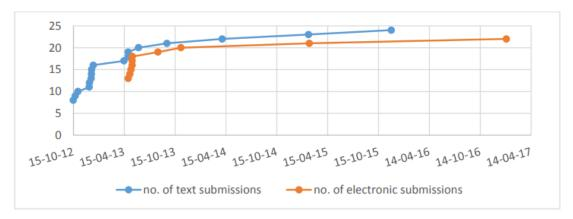
⁶⁵ EEA, Marine Messages II
66 SWD(2020) 61 final, part III
67 UNEP/MED, The 2023 Mediterranean Quality Status Report, as above; or Summary of Key Issues from the Assessment of the marine environment in the Black Sea, as above.

⁶⁸ SWD(2020) 61 final, part III ⁶⁹ SWD(2020) 61 final, part III

2. Member States' marine strategies: state of play

Reporting response from the Member States for both e-reporting and text-based reports for the 1st cycle:

Figure 17. Member States that submitted reports under Articles 8, 9 and 10, 2012-2017



This Figure also captures Member States' updates of their GES determinations and/or their targets submitted after the completion of the 2012 reporting exercise. Some countries revised these elements through subsequent reporting (monitoring programmes in 2014; PoMs in 2016), while others submitted interim updates of Articles 9 and/or Article 10 prior to the required reporting in 2018.

Figure 18. Member States that submitted reports under Article 11 since 15 October 2014 deadline

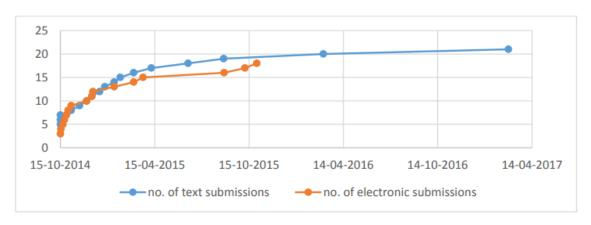
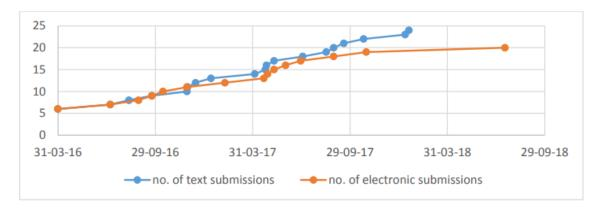


Figure 19. Member States that submitted reports under Article 13/14 since March 2016 deadline



Reporting response from the Member States for both e-reporting and text-based reports for the 2nd cycle:

Figure 20. Member States that submitted reports under Articles 8, 9 and 10, 2nd cycle.

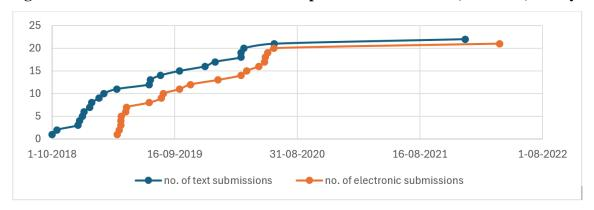


Figure 21. Member States that submitted reports under Article 11, 2nd cycle.

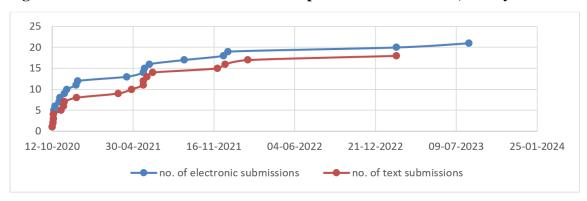
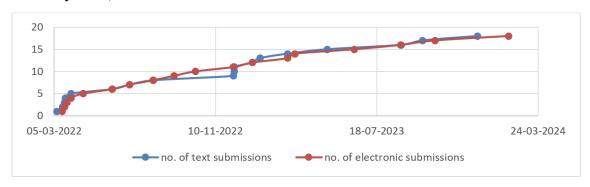


Figure 22. Member States that submitted reports under Article 13, 2nd cycle (by February 2024)



Development of marine strategies (state of play): graphs and figures

1. Assessment of marine waters (Article 8)

Table 8. Conclusions from the assessment of Article 9 (GES definitions) per descriptor, country and region.

		D1	D2	D3	D4	D5	D6	D7	D8	D9	D10	D11
Daltia Con	FI	NA	NA	Α	PA	PA	PA	NA	NA	PA	PA	NA
Baltic Sea	EE	PA	PA	NA	NA	PA	PA	NR	PA	PA	NR	NR

	LV	NA	PA	PA	NR	PA	NA	NR	NR	PA	NR	NR
	LT	NA	PA	NA	NA	NA	NA	NR	PA	PA	NR	NR
	PL	PA	PA	PA	PA	PA	NA	NA	PA	PA	PA	PA
	DE	NA	PA	Α	NA	PA	NA	PA	PA	PA	NA	PA
	DK	PA	NA	NA	PA	NA	NA	NA	NA	NA	PA	NA
	SE	PA	PA	PA	Α	PA	PA	NA	PA	PA	PA	PA
	SE	PA	PA	PA	Α	PA	PA	NA	PA	PA	PA	PA
	DK	PA	NA	NA	PA	NA	NA	NA	NA	NA	PA	NA
	DE	NA	PA	Α	NA	PA	NA	PA	PA	PA	NA	PA
	NL	NA	PA	NA	NA							
North-east	BE	PA	NA	PA								
Atlantic Ocean	UK	PA	PA	PA	PA	PA	NA	PA	PA	PA	PA	Α
	ΙE	NA	PA	PA	PA	PA	NA	PA	PA	NA	PA	PA
	FR	PA	NA	NA	Α	PA	PA	Α	Α	Α	Α	Α
	ES	Α	PA	NA	NA	PA	PA	PA	PA	Α	NA	NA
	PT	NA+	PA+	NA+	NA+							
	UK	PA	PA	NR	NA	NA	NA	NA	PA	NR	NA	Α
	ES	Α	PA	NA	NA	PA	PA	PA	PA	Α	NA	NA
	FR	PA	NA	NA	Α	PA	PA	Α	Α	Α	Α	Α
Mediterranean	IT	PA	PA	PA	NA	PA+	PA	PA	PA+	PA+	NA+	NA+
Sea	MT	PA	NA	NA	NR	NA	NA	NA	PA	PA	NA	NA
Sea	HR	PA	NA	PA	PA	PA	NA	NA	NA	NA	NA	NA
	SI	PA	NA	PA	NA	PA	NA	NA	PA	PA	PA	PA
	EL	PA	NA	NA	PA	Α	NA	NA	PA	PA	NA	PA
	CY	NA+	NA+	PA+	NR+	NA+	NA+	PA+	NA+	PA+	NA+	NA
Black Sea	BG	PA+	PA	PA	NR+	PA+	NA+	PA	NA+	NR+	NR+	NR
Diuck Seu	RO	NA+	NA+	NA+	NR+	NA	NR+	NR+	NA+	NR+	NR+	NR+

Green (A) = adequate; orange (PA) = partially adequate; red (NA) = not adequate, grey (NR) = not reported. 8% of the assessments were considered adequate and 46% partially adequate. The sign '+' indicates that the Member State submitted an updated GES determination by 2017 which was taken into account in subsequent assessments. (COM SWD(2020)60 final)

2. GES determination: setting of Threshold Values (Article 9)

The following tables are indicative, they have been produced in the context of the work of the Working Group on Good Environmental Status by collecting the latest available information (as of April 2024) on the establishment of threshold values, criteria elements and integration rules at EU and regional levels. The official information will be reported by the Member States in October 2024 when they report to the Commission on their Article 9 updates.

Table 9. Progress with agreements on threshold values for primary criteria at EU and regional levels

Primary criteria	EU	Baltic Sea	NEA	Mediterannean	Black Sea
D2C1					
D5C1	Coastal				
D5C2	Coastal				
D5C5	Coastal				
D8C1	Coastal & territorial				
D8C3			No TV required		
D9C1					
D10C1					
D10C2					
D11C1		*	*	*	*
D11C2		*	*	*	*
D1C1 All					
D1C2 Birds					
D1C2 Mammals					
D1C4 Mammals					
D1C5 Mammals			No TV required		
D1C2 Reptiles					
D1C4 Reptiles					
D1C5 Reptiles			No TV required		
D1C2 Cephalopods					
D1C2 Fish					
D1C3 Fish					
D1C4 Fish					
D1C5 Fish			No TV required		
D1C6					
D3C1					
D3C2					
D3C3					
D6C3					
D6C4					
D6C5					
D4C1					
D4C2					

	not relevant
	not started
	started
	advanced
	completed
n.a.	Information not available, will be reported later
*	specifications following main TV setting at EU level

Table 10. Threshold values stemming from existing Union legislation.

Criterion	Threshold value(s)							
D3C1 Fishing mortality	The Fishing mortality rate of populations of commercially exploited species is at or below levels which can produce the maximum sustainable yield (MSY).							
D3C2	The Spawning Stock Biomass of populations of commercially exploited species are							
Spawning stock biomass	above biomass levels capable of producing maximum sustainable yield.							
D5C1	The threshold values are as follows:							
Nutrient concentrations	(a) in coastal waters, the values set in accordance with Directive 2000/60/EC;							
D5C2	The threshold values are as follows:							
Chlorophylla concentrations	(a) in coastal waters, the values set in accordance with Directive 2000/60/EC;							
D5C5	The threshold values are as follows:							
Dissolved oxygen	(a) in coastal waters, the values set in accordance with Directive 2000/60/EC;							
D8C1 Concentrations of	Within coastal and territorial waters, the concentrations of contaminants do not exceed the following threshold values:							
contaminants	(a) for contaminants set out under point 1(a) of criteria elements, the values set in accordance with Directive 2000/60/EC;							
	[]							
	Beyond territorial waters, the concentrations of contaminants do not exceed the following threshold values:							
	(a) for contaminants selected under point 2(a) of criteria elements, the values as applicable within coastal and territorial waters;							
D9C1	The level of contaminants in edible tissues (muscle, liver, roe, flesh or other soft							
Contaminants in seafood	parts, as appropriate) of seafood (including fish, crustaceans, molluscs, echinoderms, seaweed and other marine plants) caught or harvested in the wild (excluding finfish from mariculture) does not exceed:							
	(a) for contaminants listed in Regulation (EC) No 1881/2006, the maximum levels laid down in that Regulation, which are the threshold values for the purposes of this Decision;							

Table 11. Threshold values that have been established through cooperation at Union level (in the framework of the common implementation strategy)

Criterion	Threshold value(s)
D6C4	The maximum proportion of a benthic broad habitat type in an assessment area
Habitat loss	that can be lost is 2% of its natural extent (≤ 2%) (D6C4).
D6C5	The maximum proportion of a benthic broad habitat type in an assessment area
Adverse effects on habitats	that can be adversely affected is 25% of its natural extent (≤ 25%). This includes the proportion of the benthic broad habitat type that has been lost (D6C5). A benthic broad habitat type is adversely affected in an assessment area if it shows an unacceptable deviation from the reference state in its biotic and abiotic structure and functions (e.g. typical species composition, relative abundance and size

	structure, sensitive species or species providing key functions, recoverability and functioning of habitats and ecosystem processes) (D6C5).
D10C1	20 litter items/100 m of coastline
Litter on the coastline	
D11C1 Impulsive noise	For short-term exposure (1 day, i.e. daily exposure), the maximum proportion of an assessment/habitat area utilised by a species of interest that is accepted to be exposed to impulsive noise levels higher than the Level of Onset of Biologically adverse Effects (LOBE), over 1 day, is 20% or lower (≤ 20%). For long-term exposure (1 year), the average exposure is calculated. The maximum proportion of an assessment/habitat area utilised by a species of interest that is accepted to be exposed to impulsive noise levels higher than LOBE, over 1 year on average, is 10% or lower (≤ 10%).
D11C2 Continuous noise	20% of the target species habitat having noise levels above LOBE not to be exceeded in any month of the assessment year, in agreement with the conservation objective of the 80% of the carrying capacity/habitat size.

The threshold values still to be defined at Union level, in line with the 2017 GES Decision:

- > marine litter in the surface layer of the water column and in the seabed (D10C1);
- ➤ micro-litter on the coastline, in the surface layer of the water column, and in seabed sediment (D10C2);
- ➤ level of adverse effects on seabed habitats (D6C5-quality).

Table 12. Progress with EU-level agreements on use of criteria (for primary criteria only)

Use of criteria (to be agreed at EU level)									
D1 Birds									
D1 Mammals									
D1 Reptiles									
D1 Cephalopods									
D1 Fish									
D6									
D3									
D5	*								
D10									
D11									

	not started												
	not started												
	started												
	advanced												
	completed												
*	to be agreed where p	to be agreed where possible at Union level but at least at (sub)regional level											

Table 13. Progress with agreements on criteria elements

Primary criteria	EU	Baltic Sea	NEA	Mediterannean	Black Sea
D2C1					
D5C1	Coastal				
D5C2					
D5C5					
D8C1 - uPBT	Coastal & territorial				
D8C1 - non-uPBT	Coastal & territorial				
D8C3					
D9C1					
D10C1					
D10C2					
D11C1					
D11C2					
D1 Birds					
D1 Mammals	HD				
D1 Reptiles	HD				
D1 Cephalopods					
D1 Fish	HD				
D1 Pelagic					
D3C1					
D3C2					
D3C3					
D6C3					
D6C4					n.a.
D6C5					n.a.
D4C1					n.a.
D4C2					n.a.

	not relevant	
	not started	
	started	
	advanced	
	completed	
n.a.	Information not available	e, will be reported later

3. The setting of environmental targets (Article 10)

The Figure below shows the **extent to which Member States defined targets that aim to reduce relevant pressures and impacts** (based on Member States' reported information under Article 8, second implementation cycle).

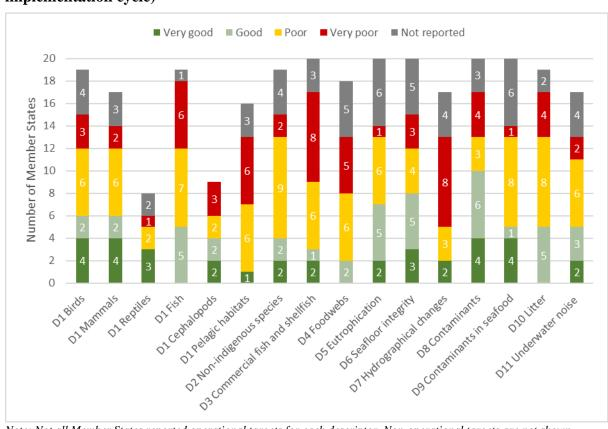


Figure 23. Adequacy of Member States' environmental targets by descriptor (2nd implementation cycle)

Note: Not all Member States reported operational targets for each descriptor. Non-operational targets are not shown. Greece and Bulgaria are not included due to late reporting

Source: Adapted from information in Milieu Consulting & ACTeon, Support to the evaluation of the Marine Strategy Framework Directive, EU Overview of the Commission assessments of the Member States' reported information for Articles 8, 9 and 10 (2nd cycle).

The table below presents the conclusions from the Commission assessment of Article 10 (environmental targets) per descriptor, country and region.

Table 14. Commission assessment of Member States' environmental targets by descriptor and by region (2^{nd} implementation cycle)

		D1	D2	D3	D4	D5	D6	D7	D8	D9	D10	D11
	FI	PA	PA	PA	Α	Α	PA	NA	PA	PA	NA	PA
	EE	NA	NA	NA	NA	PA	NA	NA	NA	NA	NA	NA
	LV	NA	NA	PA	NA	PA	NA	NR	NR	PA	NR	NR
Baltic	LT	NA	NA	Α	NA	NA	NA	NR	NA	NA	NR	NR
Sea	PL	PA	PA	PA	PA	PA	NA	NA	PA	PA	PA	NA
	DE	PA	NA	NA	PA	PA	PA	NA	PA	PA	PA	PA
	DK	PA	NA	NA	PA	PA	PA	NR	PA	PA	NA	PA
	SE	NA	PA	PA	NA	PA	PA	NA	PA	NA	PA	NR
	SE	NA	PA	PA	NA	PA	PA	NA	PA	NA	PA	NR
	DK	PA	NA	NA	PA	PA	PA	NR	PA	PA	NA	PA
North-	DE	PA	NA	NA	PA	PA	PA	NA	PA	PA	PA	PA
east	NL	PA	NA	Α	PA	PA	PA	Α	PA	PA	PA	NA
Atlantic	BE	Α	NA	NA	PA	PA	Α	Α	Α	PA	PA	PA
Ocean	UK	Α	NA	Α	Α	Α	Α	Α	PA	PA	PA	Α
	IE	NR+	PA	PA	NR+	Α	NR+	PA	PA	PA	NA	NR+
	FR	NA	NA	NA	NA	NA	NA	NA	NA	PA	PA	PA

	ES	PA	PA	PA	PA	PA	PA	Α	PA	PA	PA	NA
	PT	NR+	NR+	PA	NR+	NR	NR+	NR+	NA+	NA+	NA+	NA+
	UK	PA	NA	NR	PA	NR	PA	NA	NR	NR	NR	NR
	ES	PA	PA	PA	PA	PA	PA	Α	PA	PA	PA	NA
	FR	PA	NA	NA	PA	NR	PA	NR	PA	NR	PA	PA
Mediterr	IT	NA+	NA+	NA	NA+	NA+	NA+	NR+	NA+	NR+	PA+	NR+
anean	MT	PA	NA	NA	NA	NA	NA	NA	PA	NR	NA	NA
Sea	HR	PA	PA	PA	PA	PA	PA	NA	NA	NA	PA	Α
	SI	PA	PA	NA	NA	Α	NA	NA	PA	PA	PA	NA
	EL	NA	NA	NA	NA	PA	NA	NA	NA	PA	NA	NA
	CY	NA+	NR	NA+	NR+	PA+	NA+	NR	NA	NA+	NR+	NR
Black	BG	PA+	NA	PA+	NR+	A+	PA+	NA+	NA+	NA+	NR+	NR
Sea	RO	PA+	NR+	NA+	NR+	NA+	NR+	NR	PA	NR+	NR+	NR+

Source: Commission SWD(2020)60final, Key stages and progress up to 2019, pages 15-16 Green (A) = adequate; orange (PA) = partially adequate; red (NA) = not adequate, grey (NR) = not reported. 7% of the assessments were considered adequate and 42% partially adequate. The sign '+' indicates that the Member State submitted updated targets by 2017 which were taken into account in subsequent assessments.

The table below shows the number of specific targets classified as quantitative and not quantitative for each class.

Table 15. Type of environmental target (2nd implementation cycle)

	Quantitative	Not quantitative
Targets for pressure reduction	79	75
Targets linked to threshold values	61	91
Targets linked to trends	51	106
Targets linked to measures:	75	80
Targets linked to knowledge gaps	7	147
 Targets linked to monitoring and assessments 		
needs	4	147
Targets linked to awareness-raising	0	151

Source: 2023 JRC Report on environmental targets under the MSFD: A compilation of information, analysis results, discussions and resulting recommendations on targets under the MSFD.

92% of the targets for D9 and 89% of the targets for D5 are quantitative. Lower percentages of quantitative targets are reported for D6 (46%) and D8 (34%), followed by D2, D1, D10 and D3 with 22%, 21%, 10% and 6%, respectively. No quantitative targets are reported for D4 (Table 15).

The table below shows the number of specific 'quantitative targets' for each Descriptor across Member States. 'Relative %' refers to the contribution of the class over the total number of targets per Descriptor.

Table 16. Number of quantitative targets by descriptor and by Member State (2nd implementation cycle)

Des- criptor	BE	CY	DK	EE	ES	FI	FR	HR	IE	IT	LT	LV	MT	NL	PL	PT	RO	SE	SI	Relative %
D1	7		2		1	1		7		1			1			4	4			21%
D2			1			2		1	1				1			1	3			22%
D3																	3			6%
D4																				0%
D5	4	1	1		5	6	6	3	7	1	1	1			8	4	5		3	89%
D6								2	3								1			46%
D8	9	1	1		4		1	2	3	1				1	1		1		4	34%

D9	3	1	1		1			1	1					1	1		1		1	92%
D10	1			1	6	2							1	1	1		2			18%
TOTAL	24	3	6	1	17	11	7	16	15	3	1	1	3	3	11	9	20	0	8	

Source: 2023 JRC Report on environmental target under the MSFD: A compilation of information, analysis results, discussions and resulting recommendations on targets under the MSFD.

The highest number of quantitative targets are reported for the ANS (NEA) (32 targets) and the MAD (MED) (27 targets) subregions. In the BLK, all the Descriptors, but D4 and D6, are reported with quantitative targets (Table 29). In the MAL and MIC subregions few quantitative targets are reported across Descriptors (Table 29).

The table below shows the number of specific 'quantitative targets' across marine regions:

Table 17. Number of specific 'quantitative' targets by descriptor and by region

Descriptor	N	North ea	ast Atlant	tic	Baltic Sea	Black Sea	Mediterranean sea			TOTAL	
	ABI	ACS	AMA	ANS	BAL	BLK	MAD	MAL	MIC	MWE	
D1	3		2	9	1	4	8		1		30
D2		1	1	1	2	3	1		1		10
D3						3					3
D4											0
D5	9	7	5	4	17	5	7	1		4	59
D6		3				1	2				6
D8	3	3	1	11	1	1	7	1		1	29
D9	1	1		5	1	1	2	1			12
D10	2			2	4	2			1	4	15
TOTAL	18	15	9	32	26	20	27	3	3	9	164

Source: 2023 JRC Report on environmental target under the MSFD: A compilation of information, analysis results, discussions and resulting recommendations on targets under the MSFD.

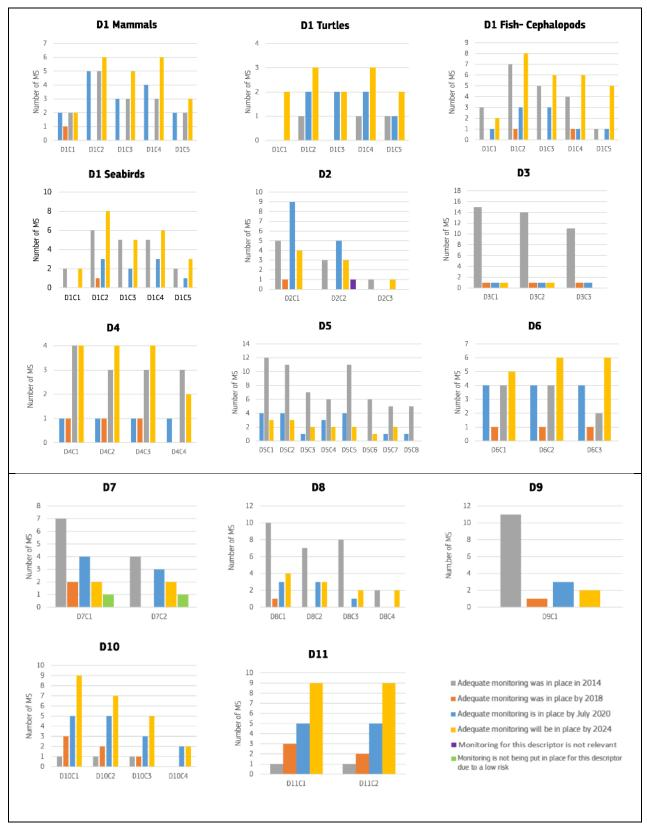
4. The development of monitoring programmes (Article 11)

The figure below compiles the coverage of GES criteria in the Member States' monitoring programmes and the timeframe for putting in place sufficient monitoring (as per the monitoring reporting guidance: MSFD Guidance Document 17⁷⁰).

٠

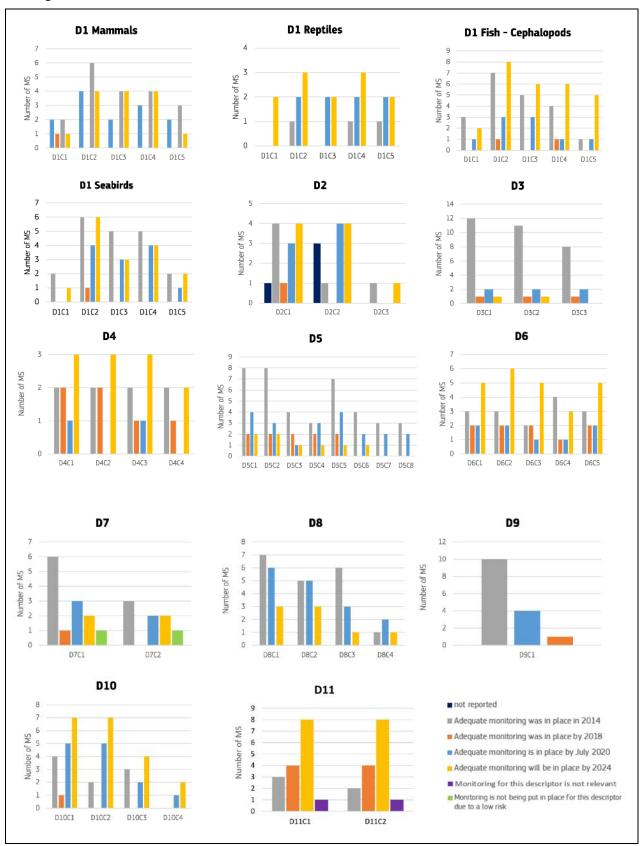
⁷⁰ Monitoring Guidance, MSFD document 17.

Figure 24. Coverage of GES descriptors by Member States' monitoring programmes (2nd implementation cycle)



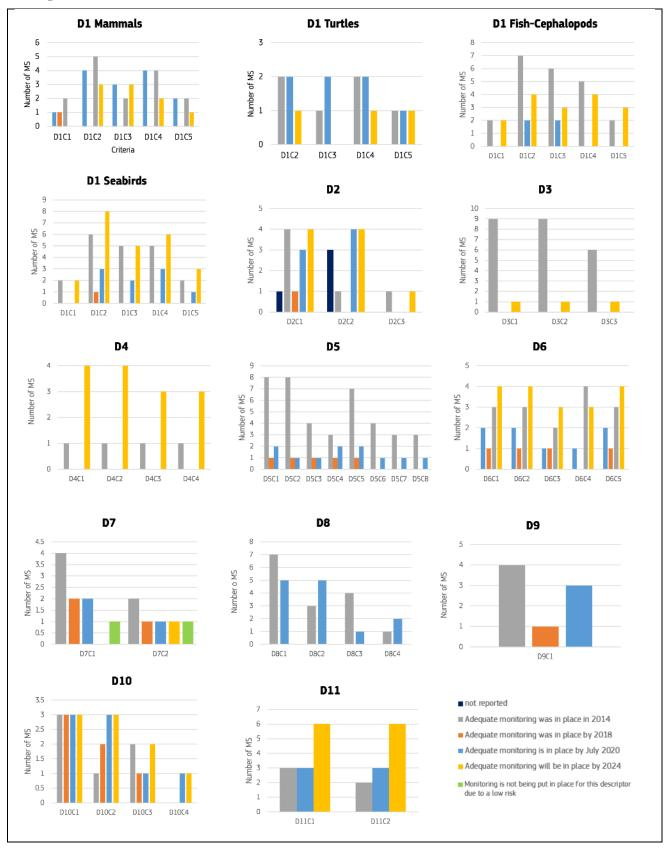
The Figure below shows the number of Member States reporting **adequate monitoring programmes** to assess progress with their targets.

Figure 25. Adequacy of Member States' monitoring programmes towards targets per descriptor



The Figure below shows the number of Member States declaring an **adequate monitoring programme** to assess progress with the measures.

Figure 26. Adequacy of Member States' monitoring programmes towards measures per descriptor



Programmes of measures (Article 13)

The graphs below present the adequacy of Member States' second programmes of measures for each descriptor⁷¹.

Figure 27. Adequacy of Member States' second programmes of measures to address pollution issues, per descriptor

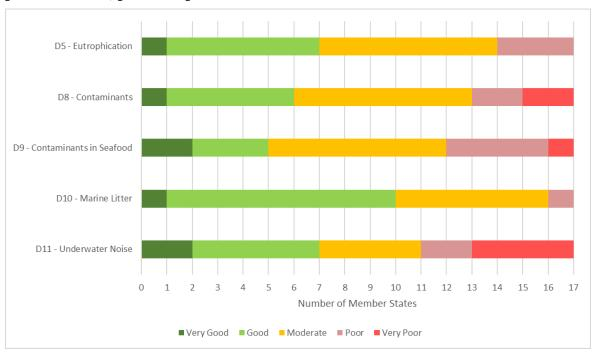
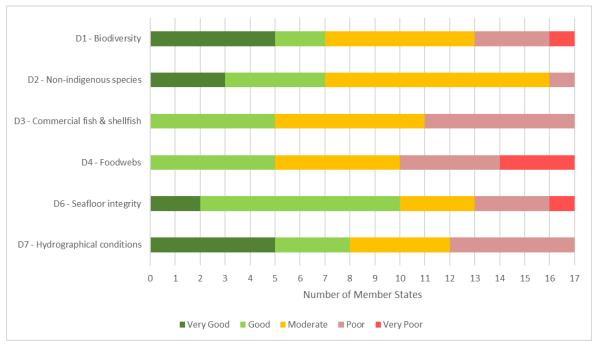


Figure 28. Adequacy of Member States' second programmes of measures to address biodiversity issues, per descriptor



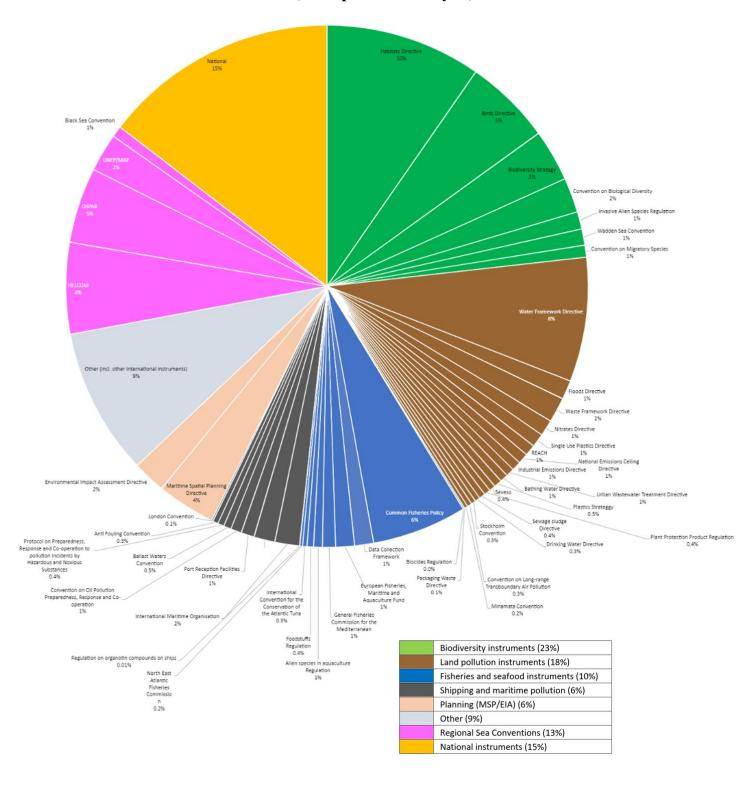
_

⁷¹ Report from the Commission to the Council and the European Parliament on the *Commission's assessment of the Member States' programmes of measures as updated under Article 17 of the Marine Strategy Framework Directive* (2008/56/EC), COM(2025) 3

ANNEX VIII. RELEVANT LEGISLATION AND POLICIES

1. Relevant policy connection in the MSFD

Figure 29. Share of Member States' MSFD measures covering other national, regional, EU and international frameworks (2nd implementation cycle)



2. Environmental policy/legislation

Table 18. Coherence between environmental legislation/policy and MSFD

Legislation	Description	Link to MSFD	MSFD Descriptor
Overarching EU policies	s		
European Commission, COM/2019/640 final, Communication: The European Green Deal	The <i>European Green Deal</i> (2019) has been charting a path towards climateneutrality by 2050 by transforming the EU into a modern, resource-efficient and competitive economy.	Through its subsequent strategies, the EGD has set out an ambitious green and digital transition agenda for European seas.	All
European Commission, COM/2020/380 final, Communication: EU Biodiversity Strategy for 2030 Bringing nature back into our lives	The <i>Biodiversity Strategy for</i> 2030 notably aims to halt biodiversity loss and bring nature back in our lives.	-	All, but specifically D1-D3- D4-D6
European Commission, COM(2021) 400 final, Communication: EU Action Plan: 'Towards Zero Pollution for Air, Water and Soil'	The Zero Pollution Action Plan aims to reduce harmful pollution of air, water and soil to levels that are not harmful to health and natural ecosystems.		D1, D4, D5 , D6, D8, D9, D10, D11
Water legislation			
Directive 2000/60/EC establishing a framework for Community action in the field of water policy (Water Framework Directive, WFD)	The Water Framework Directive aims to protect inland surface waters (i.e. lakes and rivers), transitional waters, coastal waters (up to 1nm from the coastline) and groundwaters. It also covers territorial waters (up to 12 nautical miles) in relation to their 'chemical status'. The WFD requires to achieve 'good ecological and chemical status' for surface waters, as well as 'good chemical and quantitative status' for groundwaters. The deadline to achieve these objectives was 2015, or at latest 2027 if exemptions apply. As for fresh water, coastal and transitional waters, and territorial waters,	The WFD and MSFD spatially overlap in the Member States' coastal waters, as regards ecological and chemical status, and in the entire territorial waters of a Member State, as regard chemical status. In order to avoid duplication of effort and resources in these overlapping areas, the WFD takes precedence over the MSFD for those aspects of environmental status that are common to both Directives, as prescribed in Article 3(1) of the MSFD, with the MSFD regulating those aspects and pressures that are not covered by the	D1, D2, D3, D4, D5 , D6 , D7 , D8 , D9 , D10

Legislation	Description	Link to MSFD	MSFD Descriptor
	the WFD aims to restore or maintain 'good status', while 'high status' is required for pristine or reference conditions, from which relevant water bodies should not deteriorate.	$\mathrm{WFD^{72}}.$	
Directive 2006/7/EC concerning the management of bathing water quality	The Bathing Water Directive aims to prevent and reduce pollution in bathing water to levels that are no longer harmful to human health and the environment. The Directive requires Member States to identify all bathing waters and define the length of the bathing season. It also ensures timely information is given to the public during the bathing season and requires Member States to disseminate information on bathing water quality actively and promptly.	The BWD is intended to complement the MSFD and WFD, targeting the bathing spots located in the scope of the two framework Directives.	D1, D4, D6, D5(?) D8, D9
Directive 91/271/EEC concerning urban waste-water treatment	The Urban Wastewater Directive addresses the collection, treatment and discharge of urban wastewater and certain industrial sectors' wastewater, thereby protecting the environment from the negative impact of these waters. The UWWTD established mechanisms and measures to reduce the input of organic matter and other pollutants into water bodies.	The UWWTD is one of the most efficient instruments in reducing the input of nitrate and phosphate into water bodies, which is directly linked to eutrophication (D5).	D1, D4, D6, D5 , D8 , D9 , D10
Directive 2008/105/EC on environmental quality standards in the field of water policy	The EQS Directive lays down quality standards for priority substances and certain other pollutants as provided for in the WFD, with the aim of achieving good surface water chemical status. Under the EQS Directive, Member States shall establish a monitoring programme for those priority substances that tend to	The EQS Directive supports the objectives of the MSFD, in particular those related to contaminants (D8) by aiming to achieve good surface water chemical status.	D1, D4, D6, D8, D9

⁷² Boyes, S. J. et al., 2016, 'Is existing legislation fit-for-purpose to achieve Good Environmental Status in European seas?', *Marine Pollution Bulletin*, 111(1-2), 18-32.

Legislation	Description	Link to MSFD	MSFD Descriptor
	accumulate in the sediments and in biota, and then take measures to prevent the increase of those substances' concentrations.		
Nature and biodiversity	legislation		
Directive 92/43/EEC on the conservation of natural habitats and of wild fauna and flora	The <i>Habitats Directive</i> aims to contribute to biodiversity conservation through the restoration and maintenance of natural habitats and species. More specifically, it requires the achievement of 'favourable conservation status' (FCS) for the species and habitats falling under its scope. The HD covers a number of vulnerable marine species and habitats, including all cetaceans and marine reptiles found in the marine waters of EU Member States. The use of FCS highlights the ambition of the Directive to go beyond simply mitigating negative impacts and to secure a thriving environment. Another important component of the Directive is the establishment of the Natura 2000 network. Pursuant to Article 4 of the HD, Member States shall establish a national list of Sites of Community Importance (SCIs), based on the natural habitat types included in Annex I and the species in Annex II to the Directive.	The MSFD and nature Directives' requirements for protected areas should be complementary and mutually supportive (Recital 18 MSFD). While the implementation of Article 13(4) of the MSFD should benefit from the existing Natura 2000 network, the ambition to develop 'coherent and representative networks of MPAs' under the MSFD may provide a new impetus for the Habitats Directive to expand the Natura 2000 network73. In addition, with a broader and more holistic approach to the protection of the marine environment, the MSFD has triggered the development of MPAs dedicated to protecting entire ecosystem functions, in particular seafloor integrity or food webs, departing from the more traditional approach to conservation focused on individual features (species or habitats). Beyond designation, the	D1, D3, D4, D6
Directive 2009/147/EC of the European Parliament and of the Council of 30 November 2009 on the conservation of wild birds	The Birds Directive aims to ensure the conservation of all wild birds in the European territory, including all seabirds and requires the designation of Special Protection Areas to ensure the survival and reproduction	lack of effective management in most MPAs means that the current EU network of MPAs is not delivering on conservation objectives. In 2019, studies reported that only 1.8% of the EU	D1, D3, D4, D6

_

⁷³ European Commission, Ballesteros, M. et al., 2016, *Evaluation Study to support the Fitness Check of the Birds and Habitats Directives*, Final Report, Milieu & partners.

Legislation	Description	Link to MSFD	MSFD Descriptor
	of birds. As such this Directive contributes to the establishment of the Natura 2000 Network. MPA Network:	marine area was covered by MPAs with management plans, despite 12.4% being designated for protection ⁷⁴ .	D1, D3, D4, D6
	The Birds and Habitats Directives have been the main drivers for the creation of marine protected areas ('MPAs') in EU seas. Well- managed MPAs can avoid biodiversity loss and help restore habitats and ecosystems, generate a spill- over effect that increases the biomass of commercially exploited species, sequester organic and inorganic carbon contributing to climate change mitigation, increase coastal protection as an important adaptation tool, increase ecosystem resilience in the face of invasive species or global warming, trap or dilute pollutants such as excess nutrients, boost sustainable touristic and recreational activities, and be invaluable refuges for research and technical innovation.	As the EU is moving from protection to restoration, the lack of efforts from Member States to adopt measures to restrict harmful activities in MPAs, such as certain fishing techniques ⁷⁵ , is an important obstacle in delivering on the EU's biodiversity objectives and commitments.	
Nature Restoration Regulation	The Nature Restoration Regulation entered into force in August 2024 and aims to restore degraded ecosystems, habitats and species across the EU's land and sea areas, thus contributing to increase biodiversity and achieve climate mitigation and adaptation objectives. The regulation establishes binding restoration targets for specific habitats and species As a general	Art.5 of NRR sets specific restoration targets for marine habitats listed in Annex II and for habitats related to the species listed in Annex III. These habitats are also covered by MSFD. While MSFD is focused on reaching the good status of ecosystems, NRR is focused on the implementation of restoration measures. Restoration is included in	D1, D3, D4, D6

_

⁷⁴ WWF & Sky Ocean Rescue, 2019, *Protecting Our Ocean. Europe's challenge to meet the 2020 deadlines*, https://www.wwf.eu/?352796/EU-failing-2020-commitments-for-marine-biodiversity-protection

⁷⁵ The issue of fishing techniques is being addressed in the context of the recently adopted Marine Action Plan (COM/2023/102 EU Action Plan: Protecting and restoring marine ecosystems for sustainable and resilient fisheries'). See Section 4.3.2 on coherence with fisheries legislation.

Legislation	Description	Link to MSFD	MSFD Descriptor
	requirement, restoration measures should cover at least 20% of EU's land and sea by 2030 and ultimately all ecosystems in need of restoration by 2050. EU countries are expected to submit Nature Restoration Plans to the Commission by mid-2026, setting out restoration needs and measures, and are required to monitor and report their progress towards targets' achievement.	the objectives of MSFD under Art.1(2)(a).	
Horizontal environmen	tal legislation and programmes		
Directive 2011/92/EU on the assessment of the effects of certain public and private projects on the environment Directive 2001/42/EC on the assessment of the effects of certain plans and programmes on the environment	The EIA Directive and the SEA Directive aim to provide high-level protection of the environment and environmental mainstreaming in the preparation and adoption of projects, plans and programmes.	The scope of action of the EIA and SEA Directives includes marine policy, with desk research showing that the assessments prescribed under the Directives are relevant to the assessment of status of all MSFD descriptors. The datasharing implied in the MSFD can offer significant synergies with EIA and SEA procedures, although further streamlining and coordination efforts are needed.	All
Directive 2007/2/EC establishing an Infrastructure for Spatial Information in the European Community	The INSPIRE Directive aims to establish harmonised rules for gathering and sharing data related to EU environmental policies and activities.	INSPIRE is explicitly mentioned in the MSFD, which confirms alignment with its methodological standards for the assessment of the status of the marine environment, monitoring, environmental targets, and technical formats for transmission and processing of data. Differences in standards and software for data processing are reported to hinder the coordination of both Directives and the interoperability of the data exchanged.	All

Legislation	Description	Link to MSFD	MSFD Descriptor
Regulation (EU) 2021/783 establishing a Programme for the Environment and Climate Action (LIFE)	The LIFE Programme is the only EU funding scheme dedicated exclusively to the environment, nature conservation and climate action. As such, it fully contributes to the objectives and targets of the European Green Deal, EU Biodiversity Strategy. LIFE has funded over 6 000 projects in the last 32 years, including hundreds of projects on the management of marine waters, supporting directly or indirectly the implementation of the MSFD.	More specifically, in the area of marine and coastal water management, the Programme focuses on funding the application of innovative solutions to ensure the protection and conservation of the seas, oceans and their coasts, by fostering sustainable human activities within the marine environment. This would include initiatives aimed at reducing the pressure of human activities on the marine environment, in line with the 11 descriptors of the MSFD.	All
Directive 2008/98/EC of the European Parliament and of the Council of 19 November 2008 on waste	The Waste Framework Directive lays down measures to protect the environment and human health by preventing or reducing the generation of waste, the adverse impacts of the generation and management of waste and by reducing overall impacts of resource use and improving the efficiency of such use.	The recent revision of the Waste Framework Directive has added direct references to the MSFD and marine litter. It underlines that MS have to include specific measures in the waste prevention and management plans to counteract marine litter and contribute to the achievement of GES under the MSFD.	D1, D4, D6, D8, D9, D10
Directive (EU) 2019/904 of the European Parliament and of the Council of 5 June 2019 on the reduction of the impact of certain plastic products on the environment	The Single-Use Plastics Directive aims to prevent and reduce the impact of certain plastic products on the environment, in particular the marine environment, and on human health. It does so through different measures (ranging from bans on SUP items, to waste prevention and management, awareness- raising and producer responsibility). It also aims to promote the transition to a circular economy with innovative and sustainable business models, products and materials.	By reducing the use of certain plastic products and by setting specific targets promoting the use of recycled plastics, the SUP Directive is expected to have a positive impact on plastic pollution. Therefore, it is expected to contribute to reach the MSFD GES objective under D10 in particular.	D1, D4, D6, D10

Legislation	Description	Link to MSFD	MSFD Descriptor
Communication from the Commission on a new approach for a sustainable blue economy in the EU Transforming the EU's Blue Economy for a Sustainable Future, COM/2021/240 final	The Commission's new approach in the context of the Green Deal seeks to transform the EU's Blue Economy for a Sustainable Future, by providing coherence across the blue economy sectors, facilitating their coexistence and looking for synergies in the maritime space, without damaging the environment. It also underlines the need for investment in research, skills and innovation. The new approach to the Blue Economy is focused on sustainability of the economic activities based on European seas.	Ensuring the health of the marine environment is crucial for sustainability. By promoting a green maritime transport, zero-emission ports, circularity and low impact aquaculture, this new approach will result in positive outcomes towards MSFD objectives. The Communication on this new approach to Blue Economy encourages the full implementation of MSFD.	All
Directive 2014/89/EU of 23 July 2014 establishing a framework for maritime spatial planning, 'MSP Directive'	The Maritime Spatial Planning Directive entered into force in 2014 with the objective to allow a coherent approach to the overall planning and allocation of sea and coastal areas, in order to promote the sustainable growth of maritime economies, marine areas and the sustainable use of marine resources. In addition to preventing conflict of use, it aims to streamline decision-making, allow a better investment climate, increase crossborder cooperation and protect the environment.	The MSP Directive steers Member States towards a rational spatial allocation of maritime activities that would limit cumulative pressures on marine ecosystems. More specifically the Directive requires Member States to apply an ecosystem-based approach when designing and implementing their maritime spatial plans, and explicitly refers back to the definition provided of EBA in the MSFD (MSPD, Recital 14).	All
Regulation (EU) 1380/2013 complemented by several fisheries- related regulations and initiatives in particular the Fisheries Control Regulation (EC) 1224/2009, the European Maritime, Fisheries and Aquaculture Fund Regulation (EU)	The Common Fisheries Policy ('CFP') aims at the conservation of marine biological resources and sustainable management of fisheries and fleets exploiting those resources.	The CFP aims to 'ensure that fishing and aquaculture activities are environmentally sustainable in the long-term' (Article 2(1)) and makes a direct reference to the MSFD and the achievement of good environmental status (Article 2(5)(j) of the Regulation). The CFP requires the use of the ecosystem-based approach	D1, D3, D4, D6 , D10

Legislation	Description	Link to MSFD	MSFD Descriptor
2021/1139 (replacing the EMFF Regulation), the Technical Measures Regulation (EU) 2019/1241).		(Article 2) to limit the environmental impacts of fishing activities and avoid and reduce unwanted catches as far as possible (Recital 13).	
Regulation (EU) 2017/1004 of the European Parliament and of the Council of 17 May 2017 on the establishment of a Union framework for the collection, management and use of data in the fisheries sector and support for scientific advice regarding the common fisheries policy	As part of the CFP, the EU framework for data collection establishes requirements for the collection, management and use of biological, environmental, technical and socio-economic data in the fisheries sector. Under this framework, Member States are required to establish related multiannual national programmes in accordance with the multiannual Union programme for data collection.	The Regulation aims to ensuring collection of data on stocks caught and by-caught in Union commercial and recreational fisheries, data on by-catch of non-target species, data on fishing efforts and on socioeconomic and sustainable data on aquaculture. The availability of such data will primarily contribute to the assessment of MSFD descriptor D3, but also D1, D6 and D4, and ultimately will contribute to the achievement of GES, as stated in the Regulation text.	D1, D3 , D4, D6
Communication from the Commission, EU Action Plan: Protecting and restoring marine ecosystems for sustainable and resilient fisheries, COM/2023/102 final	The Marine Action Plan was adopted in February 2023 and proposes a number of concrete recommendations to Member States to better streamline requirements under fisheries and environmental legislation, including the MSFD, accelerate the transition to more sustainable and ecosystem-based fishing practices and to foster increased cooperation between fisheries and environmental authorities, at all governance levels.	The Plan includes actions aimed at: improving fishing selectivity, minimising bycatch of sensitive species, ensuring strict protection of fish spawning and nursery areas, reducing the impact on seabed, taking appropriate measures to tackle fishing-related marine litter, improving the monitoring of fisheries. All these actions are closely related to MSFD objectives under descriptors D1, D3, D4, D6 and D10. The Plan directly refers to implementation of MSFD, setting deadlines for: developing threshold values for mortality rates from incidental catches and for the extent of seabed that can be	D1, D3 , D4, D6 , D10

Legislation	Description	Link to MSFD	MSFD Descriptor
		affected/lost; updating PoMs against fishing- related marine litter. The Plan also refers to the need of strengthening enforcement under the MSFD.	
Communication from the Commission, Strategic guidelines for a more sustainable and competitive EU aquaculture for the period 2021 to 2030, COM/2021/236 final	The new Strategic guidelines for a more sustainable and competitive EU aquaculture of May 2021 aim to make the EU aquaculture sector more competitive and resilient, and to improve its environmental and climate performance.	The Strategic guidelines and the related Staff Working Document (SWD(2024) 107 final) refer to MSFD as one of the environmental policies applying to aquaculture. Indeed, as one of the human activities affecting human environment, according to Article 1(3) of MSFD, aquaculture should be managed according to an ecosystem-based approach, to ensure that it is compatible with the achievement of GES.	D1, D2 , D3, D4, D5 , D6, D7, D8, D9 , D10
Communication from the Commission, Sustainable and Smart Mobility Strategy – putting European transport on track for the future, COM/2020/789 final	The Sustainable and Smart Mobility Strategy includes a number of measures to incentivise the uptake of sustainable alternative fuels, e.g. through the Fuel EU Maritime initiative.	The Strategy notes the need to tackle transport-related noise and plastic pollution (e.g. from tyres), both aspects that are also directly relevant to achieving the objectives of the MSFD.	D1, D10 , D11
Directive (EU) 2019/883 of the European Parliament and of the Council of 17 April 2019 on port reception facilities for the delivery of waste from ships, amending Directive 2010/65/EU and repealing Directive 2000/59/EC	Port Reception Facilities Directive aims at a reduction of ship-generated waste and cargo residues at sea by improving the availability and use of adequate port reception facilities. It transposes the relevant parts of MARPOL into EU law.	The PRF Directive covers garbage including plastic waste from ships, noxious and liquid substances, oily waste and residues, scrubber residues, and sewage from ships. As such it is an important instrument to prevent pollution of the marine environment from these substances.	D1, D4, D5 D6, D8 , D10
Directive 2005/35/EC of the European Parliament and of the Council on ship- source pollution and on the introduction of	The Ship-Source Pollution Directive sets rules on the imposition of penalties in the event of discharges of oil or other polluting substances	The Directive can deter intentional discharges of polluting substances and waste from ships, contributing to the	D1, D4, D5 , D6, D8 , D9 , D10

Legislation	Description	Link to MSFD	MSFD Descriptor
penalties for infringements.	from ships sailing in its waters. It was revised in 2024 to align better with MARPOL and extend its scope to cover more types of polluting substances discharged into the sea, such as sewage and garbage.	protection of the marine environment.	
Directive (EU) 2016/802 of the European Parliament and of the Council relating to a reduction in the sulphur content of certain liquid fuels	The Sulphur Directive aims to reduce the emissions of sulphur dioxide resulting from the combustion of certain types of liquid fuels and thereby to reduce the harmful effects of such emissions on man and the environment.	Sulphur oxides emissions contribute, together with nitrogen oxides and CO ₂ emissions, to seawater acidification, which in turn is known to have adverse effects on habitats, biodiversity and food webs. Various GES descriptors can be affected by acidification. Therefore, the Sulphur Directive contributes to fulfil MSFD objectives.	D1, D4, D5 (?), D6, D8, D9
Other sectoral EU polici			
Directive 2013/30/EU of the European Parliament and of the Council of 12 June 2013 on safety of offshore oil and gas operations	The Directive on Safety of Offshore Oil and Gas Operations provides a set of rules to help prevent accidents, and respond promptly and efficiently should one occur. It also requires national authorities to verify safety provisions, environmental protection measures and the emergency preparedness of rigs and platforms.	The Directive clearly aims to protecting the marine environment from the impacts of offshore oil and gas operations and accidents. The contribution to the achievement of GES under MSFD is stated among the objectives of this Directive.	D1, D4, D6, D8, D9
Communication from the Commission, REPowerEU Plan, COM/2022/230 final	REPowerEU is the EU's response to the energy crisis caused by Russia's invasion of Ukraine. It aims to diversify energy supplies, secure affordable energy, save energy, and invest in renewables and clean hydrogen.	Since REPowerEU was adopted, EU has declined its natural gas demand by 18% and massive investments in renewable energy have contributed to increase EU's solar and wind capacity. For the first time in 2022 more electricity was produced from renewables than from gas. Reduction in the use of natural gas and other fossil fuels, leading	D1, D3, D4, D6, D7, D11

Legislation	Description	Link to MSFD	MSFD Descriptor
		to a decline in CO ₂ and other greenhouse gases emissions, will be beneficial for the whole environment state. Furthermore, the extraction of gas from the seafloor is a pressure addressed by MSFD, and decreasing offshore gas exploration and extraction would have direct benefits on marine ecosystems and habitats.	
Directive (EU) 2023/2413 of the European Parliament and of the Council of 18 October 2023 as regards the promotion of energy from renewable sources	RED III sets an overall renewable energy target of 42.5% binding at EU level by 2030, but aiming for 45%. In addition to this target, permitting procedures will be made easier and faster both for renewable energy projects (including through shorter approval periods and the creation of 'Renewables acceleration areas') and for the necessary infrastructure projects.	Boosting the share of renewable energy will reduce the use of fossil fuels and related greenhouse gases and pollutants emissions. The decreasing need of offshore gas and oil exploration and extraction will have direct benefits on marine ecosystems and habitats.	D1, D3, D4, D6, D7, D11
Communication from the Commission to the European Parliament, the Council, the European Economic and Social Committee and the Committee of the Regions, A Farm to Fork Strategy for a fair, healthy and environmentally friendly food system, COM/2020/381 final	The Farm to Fork Strategy was adopted in May 2020 to make food systems fair, healthy and environmentally friendly.	The Farm to Fork Strategy promotes more sustainable agriculture, fisheries, and aquaculture. These sectors affect the marine environment through pressures that are addressed by MSFD, such as contamination, nutrients inputs, biological disturbance, habitat loss, marine litter.	D1, D2 , D3 , D4, D5 , D6, D9
Regulation (EU) 2021/2116 on the financing, management and monitoring of the CAP	The common agricultural policy (2023-2027) seeks to ensure a sustainable future for European farmers, provide more targeted support to smaller farms, and allow greater flexibility for EU countries to adapt	The CAP encourages green farming and enforces environmental rules through various measures, e.g. establishing environmental conditions and standards to be met to access financial support.	D1, D3, D4, D5 , D6, D8, D9
Regulation (EU) 2021/2115,	measures to local conditions.	Green farming includes low inputs of pesticides and nutrients and organic	

Legislation	Description	Link to MSFD	MSFD Descriptor	
establishing rules on support for national CAP strategic plans Regulation (EU) 2021/2117, amending regulations on the common organisation of the agricultural markets, quality schemes for agricultural products, geographical indications for aromatised wine products, and laying down measures for agriculture in the outermost regions of the EU.	Agriculture and rural areas are central to the European Green Deal, and the CAP 2023-27 will be a key tool in reaching the ambitions of the Farm to Fork and biodiversity strategies.	farming, which would reduce pressures on the marine environment from agriculture.		
Council Directive of 12 December 1991 concerning the protection of waters against pollution caused by nitrates from agricultural sources (91/676/EEC)	The Nitrates Directive protects groundwaters, rivers, lakes and seas from pollution caused by nitrates. It sets limits on the use of fertilisers and promotes the adoption of good farming and environmental practices. Nitrogen is a crucial nutrient that helps plants and crops grow, but high concentrations are harmful to people and nature.	Too many nitrates affect water quality and many economic activities, including agriculture and fisheries. One consequence is eutrophication, and toxic algae blooms. Excess of nitrates means additional treatment costs before the water is fit to drink, loss of income for economic operators and disappearance of unique nature.	D1, D4, D5 , D6	
Directive 2009/128/EC of the European Parliament and of the Council of 21 October 2009 establishing a framework for Community action to achieve the sustainable use of pesticides	The Pesticides Directive sets rules for the sustainable use of pesticides by reducing their risks to human health and the environment. It promotes the use of integrated pest management and different techniques such as non-chemical alternatives.	Pesticides are among the most relevant contaminants in marine waters. Therefore, achieving the objectives of the Pesticides Directive will be beneficial for the state of the marine environment as well.	D1, D4, D6, D8, D9	
International convention	International conventions			
International Convention for the Prevention of	MARPOL includes regulations to prevent and minimise pollution from ships (accidental and/or	MARPOL aims to preventing pollution from a wide range of shipsbased sources. Therefore,	D1, D4, D5 , D6, D8, D9, D10	

Legislation	Description	Link to MSFD	MSFD Descriptor
Pollution from Ships (MARPOL)	routine) and sets out for the discharge of ship-generated waste and cargo residues, including oily discharges, substances in bulk, harmful substances carried by sea in packed form, sewage from ships, garbage from ships and air pollution. It also requires the provision of adequate port reception facilities.	it directly contributes to achieve the MSFD GES under descriptors D5, D8, D9, D10 and ultimately to protect biodiversity, food webs and seabed habitats.	
IMO, International Convention on the Control of Harmful Anti-fouling Systems on Ships	The International Convention on the Control of Harmful Anti-fouling Systems on Ships prohibits the use of harmful organotins in anti-fouling paints used on ships and establishes a mechanism to prevent the potential future use of other harmful substances in anti- fouling systems.	Recently, IMO has amended the Convention to include controls on the biocide cybutryne, which is highly toxic for algae, seagrass and coral.	D1, D4, D6, D8, D9
IMO, Convention on the Prevention of Marine Pollution by Dumping of Wastes and Other Matter, adopted in 1972 London Protocol entered into force in 2006	The Convention on the Prevention of Marine Pollution by Dumping of Wastes and Other Matter (London Convention) generally prohibits the dumping of certain hazardous materials and requires Contracting Parties to issue a permit for dumping wastes and other matter at sea.	In 1996, the London Protocol was agreed, which prohibits all dumping, except for possibly acceptable wastes that are listed in Annex I to the Protocol directly contributing to Descriptors 8, 9 and 10.	D1, D4, D6, D8, D9, D10
IMO, International Convention for the Control and Management of Ships' Ballast Water and Sediments, adopted in 2004 and entered into force globally on 8 September 2017.	The International Convention for the Control and Management of Ships' Ballast Water and Sediments (BWMC) aims to minimise the transfer of non- indigenous harmful aquatic organism and pathogens from one area through another through the ballast water system of a ship.	The BWC is the most substantial measure to directly address Descriptor 2.	D1, D2 , D4, D6
Convention on Biological Diversity (CBD)	The CBD aims to conserve biological diversity, sustainable use of the components of biological diversity, and a fair and equitable sharing of the benefits arising out of the	The Convention stipulates that each contracting party should monitor biodiversity, develop strategies to protect biodiversity by adopting conservation measures,	D1, D2, D3, D4, D6

Legislation	Description	Link to MSFD	MSFD Descriptor
	utilization of genetic resources The Convention was approved by the European Community in 1993 (Decision 93/626/EEC).	preventing the introduction of alien species, restoring degraded ecosystems. All these objectives are shared and further developed by MSFD.	
Agreement under the United Nations Convention on the Law of the Sea on the Conservation and Sustainable Use of Marine Biological Diversity of Areas beyond National Jurisdiction (BBNJ Agreement)	The BBNJ Agreement was adopted in June 2023 and will enter into force after ratification by 60 UN contracting parties. The main achievement of BBNJ is the possibility to establish Marine Protected Areas (MPAs) in international waters, addressing a major gap in ocean protection, as only 1% of the high seas is currently protected. BBNJ also sets a framework for environmental impact assessments in the high sea, fair sharing of benefits from marine genetic resources and for capacity building and transfer of marine technologies to developing countries. Ultimately it will provide for shared governance over the high seas.	Areas beyond national jurisdiction comprise the high seas and the deep seabed. BBNJ aims to protect these areas against existing pressures from pollution, unsustainable exploitation, biodiversity loss and climate change. These objectives are coherent with MSFD objectives. BBNJ provides an extension of MSFD objectives beyond its geographical scope (limited to the area where each MS exercises jurisdictional rights).	All

ANNEX IX. REFERENCES

Abramic, A. et al., 2018, INSPIRE: Support for and requirement of the Marine Strategy Framework Directive. *Marine Policy*, 92, 86-100.

ACTeon, 2012, Comparative study of pressures and measures in the major river basin management plans in the EU, Task 4b: Costs and benefits of WFD implementation.

ACTeon, 2021, What is the current knowledge base on the costs and benefits of the MSFD?, Report for the European Commission.

Agnesi, S. et al., 2020, 'Spatial analysis of marine protected area networks in Europe's seas III'. *ETC/ICM Technical Report*, 3(2020), 40.

Altvater, S., Lukić, I., & Eilers, S., 2019, EBA in MSP - a SEA Inclusive Handbook, https://maritime-spatial-planning.ec.europa.eu/practices/eba-msp-sea-inclusive-handbook

Araujo, R. and Boschetti, S., *Marine Strategy Framework Directive Review and analysis of EU Member States' 2018 reports - Descriptor 5: Eutrophication*, EUR 30677 EN, Publications Office of the European Union, Luxembourg, 2021, ISBN 978-92-76-36246-3, doi:10.2760/180642, JRC124915

Aretoulaki, E. et al., 2021, 'Marine plastic littering: A review of socio-economic impacts', *Journal of Sustainability Science and Management 16*, pp 276-300.

Baltic Eye, 2017, Fact Sheet: Effects shown of endocrine disrupting chemicals in the marine environment, https://balticeye.org/en/pollutants/fact-sheet-effects-shown-of-endocrine-disrupting-chemicals-in-the-marine-environment/

Baltic Eye, 2021, *Comments on the EU Commission Zero Pollution Action Plan*, viewed April 2022, https://balticeye.org/en/baltic-eye-blogs/baltic-eye-comments/comments-on-the-eu-commission-zero-pollution-action-plan/

Bastmeijer, K., 2018, 'The ecosystem approach for the marine environment and the position of humans: Lessons from the EU natura 2000 regime' in *The Ecosystem Approach in Ocean Planning and Governance*, pp. 195-220, Brill Nijhoff.

Belin, A. et al., 2017, Tackling overfishing and marine litter: An analysis of Member States measures under the Marine Directive, Seas at Risk, Brussels.

Berg, M. & Scheringer, M., 1994, 'Problems in environmental risk assessment and the need for proxy measures', *Fresenius Environmental Bulletin 3(8)*, pp. 487–492.

Bigagli, E., 2015, The EU legal framework for the management of marine complex social—ecological systems, *Marine Policy*, 54, https://doi.org/10.1016/j.marpol.2014.11.025

BirdLife International, 2021, *Annex to the public online consultation and targeted consultation on MSFD review*, October 2021, provided by DG Environment.

Black J. E. et al., 2019, 'A trip upstream to mitigate marine plastic pollution—a perspective focused on the MSFD and WFD'. *Frontiers in Marine Science*.

Black Sea Commission, 2017, *Black Sea integrated monitoring and assessment programme* (2017-2022), https://ec.europa.eu/environment/marine/international-cooperation/regional-sea-conventions/bucharest/pdf/BSIMAP_2017_to_2022_en.pdf

Black Sea Commission, Support to the Black Sea Commission for harmonisation with the European Commission Marine Strategy Framework Directive, http://www.blacksea-commission.org/_projects_BSCMSFD.asp

Blenckner, T. et al., 2015, 'Past and future challenges in managing European seas', *Ecology and Society*, 20(1): 40 https://www.ecologyandsociety.org/vol20/iss1/art40/

Boicenco et al., 2018, 'Implementation of marine strategy framework directive in Romania', *Journal of Environmental Protection and Ecology*. 19. 196-207.

Börger, T. et al., 2016, 'Assessing costs and benefits of measures to achieve good environmental status in European regional seas: Challenges, opportunities, and lessons learnt', *Frontiers in Marine Science*, *3*, 192.

Borja, A. et al., 2010, 'Marine management – Towards and integrated implementation of the European Marine Strategy Framework and the Water Framework Directives', *Marine Pollution Bulletin*, 60(12), 2175-2186.

Borja, A. et al., 2013, 'Good environmental status of marine ecosystems: what is it and how do we know when we have attained it?', *Marine Pollution Bulletin*, 76(1-2), 16-27.

Borja, A. et al., 2019, 'Yes, we can! Large-scale integrative assessment of European regional seas, using open access databases', *Frontiers in Marine Science*, 6, 19.

Boschetti S. T. et al., *Marine Strategy Framework Directive, Review and analysis of Member States' 2018 reports. Descriptor 4: Food webs*, EUR 30652 EN, Publications Office of the European Union, Luxembourg, 2021, ISBN 978-92-76-32462-1, doi:10.2760/32522, JRC124263.

Boschetti S. T., Palialexis A., Connor D., *Marine Strategy Framework Directive, Review and analysis of EU Member States' 2018 reports. Descriptor 6: Sea-floor integrity and Descriptor 1: Benthic habitats*, EUR 30716 EN, Publications Office of the European Union, Luxembourg, 2021, ISBN 978-92-79-38014-6, doi:10.2760/355956, JRC125288.

Bouwma, I. et al., 2018, 'Adoption of the ecosystem services concept in EU policies', *Ecosystem Services*, 29, 213-222.

Boyes, S. J. et al., 2016, 'Is existing legislation fit-for-purpose to achieve Good Environmental Status in European seas?', *Marine Pollution Bulletin*, 111(1-2), 18-32.

Braña, C.B.C et.al., 2021, 'Towards environmental sustainability in marine finfish aquaculture', *Frontiers in Marine Science*, 343.

Braun, D., 2017, 'Marine Protected Areas as Spatial Protection Measures under the Marine Strategy Framework Directive', *Management of Marine Protected Areas*, 89.

Buckley, P.J. et al., 2017, 'Ten thousand voices on marine climate change in Europe: Different perceptions among demographic groups and nationalities', *Frontiers in Marine Science*, 4, article 206,

https://www.frontiersin.org/articles/10.3389/fmars.2017.00206/full

Bund-/Länder-Arbeitsgemeinschaft Nord- und Ostsee, 2020, *Umsetzung der Meeresstrategie-Rahmenrichtlinie - Aktualisierung der Überwachungsprogramme gemäß § 45f Abs. 1 WHG zur Umsetzung von Art. 11 MSRL - Teil 0: Kurzbericht 2020*, https://www.meeresschutz.info/berichte-art-11.html?file=files/meeresschutz/berichte/art11-monitoring/zyklus20/DE MSRL11_20Aktualisierung_0_Kurzbericht.pdf

Cavallo, M. et al., 2017, 'Benefits and impediments for the integrated and coordinated management of European seas', *Marine Policy*, 86, 206-213 https://doi.org/10.1016/j.marpol.2017.09.035

Cavallo, M. et al., 2018, 'Can national management measures achieve good status across international boundaries? A case study of the Bay of Biscay and Iberian coast subregion', *Ocean & coastal management*, 160, 93-102.

Cavallo, M. et al., 2019, 'Impediments to achieving integrated marine management across borders: The case of the EU Marine Strategy Framework Directive', *Marine Policy*, 103, pp. 8-73. https://doi.org/10.1016/j.marpol.2019.02.033

Cavallo, M., 2016, 'The ability of regional coordination and policy integration to produce coherent marine management: Implementing the Marine Strategy Framework Directive in the North-East Atlantic', *Marine policy*, 68, pp:108-116, https://doi.org/10.1016/j.marpol.2016.02.013

Chemicals Watch, 2021, *Possible delay signalled on EU microplastics restriction timetable*, 04 November 2021, https://chemicalwatch.com/366006/possible-delay-signalled-on-eu-microplastics-restriction-timetable

ClientEarth et.al., 2021, 15 Recommendations for spending the European Maritime Fisheries and Aquaculture Fund (EMFAF) How Member States can adopt FAIR operational programmes for the new EMFAF, https://www.clientearth.org/media/nqqffjrv/emfaf-briefing_final_oct2021.pdf

Commission Directive (EU) 2017/845 of 17 May 2017 amending Directive 2008/56/EC of the European Parliament and of the Council as regards the indicative lists of elements to be taken into account for the preparation of marine strategies, C/2017/2842 (OJ L 125, 18.5.2017).

Commission Implementing Decision (EU) 2020/1161 of 4 August 2020 establishing a watch list of substances for Union-wide monitoring in the field of water policy pursuant to Directive 2008/105/EC of the European Parliament and of the Council, (OJ L 257, 6.8.2020).

Commission Regulation (EC) No 1881/2006 of 19 December 2006 setting maximum levels for certain contaminants in foodstuffs, (OJ L 364, 20.12.2006).

Common Implementation Strategy, 2014, *Programme of measures under the Marine Strategy Framework Directive, Recommendations for implementation and reporting, GD10 – MSFD recommendations on measures and exceptions_25-11-2014*, https://circabc.europa.eu/ui/group/326ae5ac-0419-4167-83ca-e3c210534a69/library/0ee797dd-d92c-4d7c-a9f9-5dffb36d2065/details

Consolidated version of the Treaty on the Functioning of the European Union (OJ C 326, 26.10.2012).

Copejans, E. & Seys, J. (Ed.), 2012, First conference on ocean literacy in Europe: Book of abstracts. Bruges, Belgium, 12 October 2012, VLIZ Special Publication, 60. Flanders Marine Institute (VLIZ): Oostende. Vi.

Cormier, R. & Elliott, M., 2017, 'SMART marine goals, targets and management – Is SDG 14 operational or aspirational, is 'Life Below Water' sinking or swimming?', *Marine Pollution Bulletin*, *123*(1-2), pp. 28-33, https://doi.org/10.1016/j.marpolbul.2017.07.060

Council Directive 2006/105/EC of 20 November 2006 adapting Directives 73/239/EEC, 74/557/EEC and 2002/83/EC in the field of environment, by reason of the accession of Bulgaria and Romania. (OJ L 363, 20.12.2006, p. 368–408, OJ L 352M, 31.12.2008, p. 883–923).

Council Directive 92/43/EEC of 21 May 1992 on the conservation of natural habitats and of wild fauna and flora (OJ L 206, 22.7.1992).

Decision No 1600/2002/EC of the European Parliament and of the Council of 22 July 2002 laying down the 6th Community Environment Action Programme. (OJ L 242, 10.9.2002).

Dekelin et. Al., 2014, *Monitoring Guidance for Underwater Noise in European Seas*, *Part II: Monitoring Guidance Specifications*, A guidance document within the Common Implementation Strategy for the Marine Strategy Framework Directive by MSFD Technical Subgroup on Underwater Noise, JRC Scientific and Policy Report EUR 26555 EN, Publications Office of the European Union, Luxembourg.

Directive (EU) 2018/851 of the European Parliament and of the Council of 30 May 2018 amending Directive 2008/98 on waste, PE/11/2018/REV/2 (OJ L 150, 14.6.2018).

Directive (EU) 2019/883 of the European Parliament and of the Council of 17 April 2019 on port reception facilities for the delivery of waste from ships, amending Directive 2010/65/EU and repealing Directive 2000/59/EC (OJ L 151, 7.6.2019).

Directive (EU) 2019/904 of the European Parliament and of the Council of 5 June 2019 on the reduction of the impact of certain plastic products on the environment, PE/11/2019/REV/1 (OJ L 155, 12.6.2019).

Directive 2000/60/EC of the European Parliament and of the Council of 23 October 2000 establishing a framework for Community action in the field of water policy (OJ L 327, 22.12.2000).

Directive 2001/42/EC of the European Parliament and of the Council of 27 June 2001 on the assessment of the effects of certain plans and programmes on the environment (OJ L 197, 21.7.2001).

Directive 2004/35/CE of the European Parliament and of the Council of 21 April 2004 on environmental liability with regard to the prevention and remedying of environmental damage (OJ L 143, 30.4.2004).

Directive 2005/35/EC of the European Parliament and of the Council of 7 September 2005 on ship-source pollution and on the introduction of penalties for infringements, (OJ L 255, 30.9.2005).

Directive 2006/118/EC of the European Parliament and of the Council of 12 December 2006 on the protection of groundwater against pollution and deterioration (OJ L 372, 27.12.2006).

Directive 2007/2/EC of the European Parliament and of the Council of 14 March 2007 establishing an Infrastructure for Spatial Information in the European Community (INSPIRE) (OJ L 108, 25.4.2007).

Directive 2008/56/EC of the European Parliament and of the Council of 17 June 2008 establishing a framework for community action in the field of marine environmental policy (Marine Strategy Framework Directive), (OJ L 164, 25.6.2008).

Directive 2009/147/EC of the European Parliament and of the Council of 30 November 2009 on the conservation of wild birds (OJ L 20, 26.1.2010).

Directive 2011/92/EU of the European Parliament and of the Council of 13 December 2011 on the assessment of the effects of certain public and private projects on the environment (OJ L 26, 28.1.2012).

Directive 2013/30/EU of the European Parliament and of the Council of 12 June 2013 on safety of offshore oil and gas operations and amending Directive 2004/35/EC (OJ L 178, 28.6.2013).

Directive 2014/52/EU of the European Parliament and of the Council of 16 April 2014 amending Directive 2011/92/EU on the assessment of the effects of certain public and private projects on the environment (OJ L 124, 25.4.2014).

Directive 2014/89/EU of the European Parliament and of the Council of 23 July 2014 establishing a framework for maritime spatial planning (OJ L 257, 28.8.2014).

Dom, A., Belin, A., Fournier, N., 2016, *MSFD Programmes of Measures: An NGO evaluation*, report by Seas at Risk and Oceana, https://www.ccb.se/evidence2016/MSFD_PoM_NGOsurvey_november2016.pdf

Dureuil, M. et al., 2018, 'Elevated trawling inside protected areas undermines conservation outcomes in a global fishing hot spot', *Science*, 362(6421), 1403-1407.

ECHA, 2020, Scientific committees: EU-wide restriction best way to reduce microplastic pollution, ECHA/PR/20/09, 9 December 2020, https://echa.europa.eu/-/scientific-committees-eu-wide-restriction-best-way-to-reduce-microplastic-pollution

Ehler, C. & Douvere, F., 2009, *Marine Spatial Planning: a step-by-step approach toward ecosystem-based management*, Intergovernmental Oceanographic Commission and Man and the Biosphere Programme, IOC Manual and Guides No. 53, ICAM Dossier No. 6. Paris: UNESCO. 2009 (English).

EIONET, 2022, *Eionet Central Data Repository*, viewed April 2022, https://cdr.eionet.europa.eu/

EIONET, *Marine Strategy Framework Directive reporting resources*, viewed April 2022, https://cdr.eionet.europa.eu/help/msfd

EIONET, *ReportNet*, *homepage*, viewed April 2022, https://www.eionet.europa.eu/reportnet

Eleiton N.E., Corless, R. & Hynes, S., 2015, *Public perceptions of marine environmental issues: A review*, Working Papers 262590, National University of Ireland, Galway, Socio-Economic Marine Research Unit, https://ideas.repec.org/p/ags/semrui/262590.html

Enright, S. R. & Boteler, B., 2020, 'The ecosystem approach in international marine environmental law and governance', in *Ecosystem-based management, Ecosystem services and aquatic biodiversity*, pp. 333-352, Springer, Cham.

Environment and Resources Authority (ERA) Malta, 2017, Cost effectiveness and cost benefit analysis of new measures put forward as part of Malta's MSFD PoM, https://era.org.mt/wp-content/uploads/2019/10/MSFD-PoMs-CEA_CBA-Report.pdf

EUR-Lex, *The principle of subsidiarity*, viewed 7 January 2022, https://eur-lex.europa.eu/legal-content/EN/TXT/?uri=LEGISSUM%3Aai0017

European Academies' Science Advisory Council and the Joint Research Council of the European Commission, 2016, *Marine sustainability in an age of changing oceans and sea*, EASAC policy report 28, https://ec.europa.eu/jrc/sites/default/files/jrc-easac-marine-sustainability-changing-oceans-seas_en.pdf

European Commission, 2022, *Eurobarometer*, https://europa.eu/eurobarometer/screen/home

European Commission, COM (2021) 562 final, Proposal for a Regulation of the European Parliament and of the Council on the use of renewable and low-carbon fuels in maritime transport and amending Directive 2009/16/EC.

European Commission Common Position (EC) No 12/2007 adopted by the Council on 23 July 2007 with a view to adopting Directive .../.../EC of the European Parliament and of the Council of ...establishing a Framework for Community Action in the field of Marine Environmental Policy (Marine Strategy Framework Directive).

European Commission, *Implementation of the Marine Strategy Framework Directive: Common Implementation Strategy*, http://ec.europa.eu/environment/marine/eu-coast-and-marine-policy/implementation/index_en.htm

European Commission, *Maritime sector – revising the EU rules on illegal discharges from ships*, viewed April 2022, https://ec.europa.eu/info/law/better-regulation/have-your-say/initiatives/12680-Maritime-sector-revising-the-EU-rules-on-illegal-discharges-from-ships_en

European Commission, (2014/C 200/01), Communication from the Commission – Guidelines on State aid for environmental protection and energy 2014-2020 (OJ C 200, 28.6.2014).

European Commission, 'Better regulation' toolbox – November 2021 edition, https://ec.europa.eu/info/law/law-making-process/planning-and-proposing-law/betterregulation-why-and-how_en

European Commission, 2003, Common Implementation Strategy for the Water Framework Directive (2000/60/EC): Public participation in relation to the Water Framework Directive, Guidance Document No. 8, Publications Office of the European Union, Luxembourg, https://circabc.europa.eu/sd/a/0fc804ff-5fe6-4874-8e0d-

<u>de3e47637a63/Guidance%20No%208%20-</u> %20Public%20participation%20%28WG%202.9%29.pdf

European Commission, 2012, *Approach to reporting for the Marine Strategy Framework Directive*, DG Environment, Brussels, https://circabc.europa.eu/rest/download/d13fa277-5147-4c02-aea0-3be8f9344807

European Commission, 2012, Guidance for 2012 reporting under the Marine Strategy Framework Directive, using the MSFD database tool. Version 1.0, DG Environment, Brussels, https://circabc.europa.eu/rest/download/d03fab61-6d50-4f02-9896-cc2f68cfb6f0

European Commission, 2012, Links between the Marine Strategy Framework Directive (MSFD 2008/56/EC) and the Nature Directives (Birds Directive 2009/147/EEC (BD) and Habitats Directive 92/43/EEC (HD)),

https://ec.europa.eu/environment/nature/natura2000/marine/docs/FAQ%20final%202012 -07-27.pdf

European Commission, 2016, A Starter's guide – Overview on the main provisions of the WFD, MSFD, BHD and FD: similarities and differences, Technical report 2016-103, https://ec.europa.eu/environment/nature/natura2000/management/docs/starter_guide.pdf

European Commission, 2019, Special Barometer (501): Attitudes of European citizens towards the environment,

https://data.europa.eu/euodp/en/data/dataset/S2257_92_4_501_ENG

European Commission, 2020 climate & energy package, https://ec.europa.eu/clima/eu-action/climate-strategies-targets/2020-climate-energy-package_en

European Commission, 2020, *Inception Impact Assessment EU nature restoration targets*, ARES(2020)6342791 04/11/2020, https://ec.europa.eu/info/law/better-regulation/have-your-say/initiatives/12596-Protecting-biodiversity-nature-restoration-targets-under-EU-biodiversity-strategy_en

European Commission, 2020, MSFD Guidance Document 10 – update, Programmes of measures and Exceptions under the Marine Strategy Framework Directive - Recommendations for implementation and reporting for the updates in the 2nd cycle, DG Environment, Brussels.

European Commission, 2021, Combined Evaluation Roadmap/Inception Impact Assessment: Protecting the environment in the EU's sea and oceans (review of the Marine Strategy Framework Directive), Ares(2021)2411326.

European Commission, 2021, *EU Nature restoration targets*, viewed April 2022, https://ec.europa.eu/environment/strategy/biodiversity-strategy-2030/eu-nature-restoration-targets fr

European Commission, 2021, MSFD Guidance Document 18: Reporting on the 2021 update of Articles 13 and 14, and the 2024 update of Article 18, Brussels, https://circabc.europa.eu/rest/download/346ad8cf-6b47-48ab-8d56-78e8f99b3038

European Commission, 2022/C 118/01, Commission Notice on recommendations per Member State and region on the 2018 updated reports for Articles 8, 9 and 10 of the Marine Strategy Framework Directive (2008/56/EC).

European Commission, Ballesteros, M. et al., 2016, *Evaluation Study to support the Fitness Check of the Birds and Habitats Directives*, Final Report, Milieu & partners.

European Commission, *Bathing water quality*, viewed 20 November 2021, https://ec.europa.eu/environment/water/water-bathing/index_en.html

European Commission, *Bucharest Convention*, viewed April 2022, https://ec.europa.eu/environment/marine/international-cooperation/regional-sea-conventions/bucharest/index_en.htm

European Commission, C(2020) 7730 final, Commission notice - Guidance document on wind energy developments and EU nature legislation.

European Commission, COM(2005) 505 final, Proposal for a Directive of the European Parliament and of the Council establishing a Framework for Community Action in the field of Marine Environmental Policy (Marine Strategy Directive).

European Commission, COM(2005)504 final, Thematic Strategy on the Protection and Conservation of the Marine Environment.

European Commission, COM(2012) 670 final, Report from the Commission to the European Parliament and the Council on the Implementation of the Water Framework Directive (2000/60/EC) River Basin Management Plans.

European Commission, COM(2014)097 final, Report from the Commission to the Council and the European Parliament. The first phase of implementation of the Marine Strategy Framework Directive (2008/56/EC) The European Commission's assessment and guidance.

European Commission, COM(2015) 80 final, Communication from the Commission to the European Parliament, the Council, the European Economic and Social Committee, the Committee of the Regions and the European Investment Bank, A Framework Strategy for a Resilient Energy Union with a Forward-Looking Climate Change Policy.

European Commission, COM(2018) 28 final, Communication from the Commission to the European Parliament, the Council, the European Economic and Social Committee and the Committee of the Regions, A European Strategy for Plastics in a Circular Economy.

European Commission, COM(2018) 562 final, Report From The Commission To The European Parliament And The Council, assessing Member States' programmes of measures under the Marine Strategy Framework Directive {SWD(2018) 393 final} https://eur-lex.europa.eu/legal-

content/EN/TXT/PDF/?uri=CELEX:52018DC0562&from=EN

European Commission, COM(2019) 128 final, Communication from the Commission to the European Parliament, the Council and the European Economic and Social Committee, European Union Strategic Approach to Pharmaceuticals in the Environment.

European Commission, COM(2020) 259 final, Report from the Commission to the European Parliament and the Council on the implementation of the Marine Strategy Framework Directive (Directive 2008/56/EC).

European Commission, COM(2020) 381 final, Communication from the Commission to the European Parliament, the Council and the European Economic and Social Committee

and the Committee of the Regions, A Farm to Fork Strategy for a fair, healthy and environmentally-friendly food system.

European Commission, COM(2020) 667 final, Communication from the Commission to the European Parliament, the Council, the European Economic and Social Committee and the Committee of the Regions, Chemicals Strategy for Sustainability. Towards a Toxic-free Environment.

European Commission, COM(2020) 741 final, Communication from the Commission to the European Parliament, the Council, the European Economic and Social Committee and the Committee of the Regions, An EU Strategy to harness the potential of offshore renewable energy for a climate neutral future.

European Commission, COM(2020) 950 final, Report on the State of the Energy Union pursuant to Regulation (EU) 2018/1999 on Governance of the Energy Union and Climate Action.

European Commission, COM(2020) 98 final, Communication from the Commission to the European Parliament, the Council, the European Economic and Social Committee and the Committee of the Regions, A new Circular Economy Action Plan. For a cleaner and more competitive Europe.

European Commission, COM(2020)380 final, Communication from the Commission to the European Parliament, the Council, the European Economic and Social Committee and the Committee of the Regions. EU Biodiversity Strategy for 2030. Bringing nature back into our lives.

European Commission, COM(2020)539 final, Towards a Strategy to Protect and Conserve the Marine Environment.

European Commission, COM(2021) 240 final, Communication from the Commission to the European Parliament, the Council, the European Economic and Social Committee and the Committee of the Regions empty on a new approach for a sustainable blue economy in the EU Transforming the EU's Blue Economy for a Sustainable Future.

European Commission, COM(2021) 400 final, Communication from the Commission to the European Parliament, the Council, the European Economic and Social Committee and the Committee of the Regions, EU Action Plan: 'Towards Zero Pollution for Air, Water and Soil'.

European Commission, COM(2021) 812 final, Proposal for a Regulation of the European Parliament and of the Council on Union guidelines for the development of the trans-European transport network, amending Regulation (EU) 2021/1153 and Regulation (EU) No 913/2010 and repealing Regulation (EU) 1315/2013.

European Commission, COM(2021)1000 final, Report from the Commission to the Council and the European Parliament on the implementation of Council Directive 91/676/EEC concerning the protection of waters against pollution caused by nitrates from agricultural sources based on Member State reports for the period 2016–2019, {SWD(2021) 1001 final}.

European Commission, COM/2012/0662 final, Report from the Commission to the Council and the European Parliament, Contribution of the Marine Strategy Framework Directive (2008/56/EC) to the implementation of existing obligations, commitments and

initiatives of the Member States or the EU at EU or international level in the sphere of environmental protection in marine waters.

European Commission, COM/2017/03 final, Report from the Commission to the European Parliament and the Council assessing Member States' monitoring programmes under the Marine Strategy Framework Directive.

European Commission, COM/2018/028 final, Communication from the Commission to the European Parliament, the Council, the European Economic and Social Committee and the Committee of the Regions - A European Strategy for Plastics in a Circular Economy.

European Commission, COM/2018/368 final, Proposal for a Regulation of the European Parliament and of the Council amending Council Regulation (EC) No 1224/2009, and amending Council Regulations (EC) No 768/2005, (EC) No 1967/2006, (EC) No 1005/2008, and Regulation (EU) No 2016/1139 of the European Parliament and of the Council as regards fisheries control.

European Commission, COM/2019/640 final, Communication from the Commission to the European Parliament, the European Council, the Council, the European Economic and Social Committee and the Committee of the Regions: The European Green Deal.

European commission, COM/2021/236, Communication from the Commission to the European Parliament, the Council, the European Economic and Social Committee and the Committee of the Regions Strategic guidelines for a more sustainable and competitive EU aquaculture for the period 2021 to 2030.

European Commission, Commission Decision (EU) 2017/848 of 17 May 2017 laying down criteria and methodological standards on good environmental status of marine waters and specifications and standardised methods for monitoring and assessment, and repealing Decision 2010/477/EU (Text with EEA relevance) (OJ L 125, 18.5.2017).

European Commission, DG Environment, McGuinn, J., et al., 2019, *Study to support the REFIT evaluation of Directive 2001/42/EC on the assessment of the effects of certain plans and programmes on the environment (SEA Directive): final report, Publications Office of the European Union, Luxembourg.*

European Commission, DG Transport, Panteia and PWC, 2015, Ex-Post evaluation of Directive 2000/59/EC on port reception facilities for ship-generated waste and cargo residues (Final Report). European Commission, Brussels.

European Commission, Directive (EU) 2019/904 of the European Parliament and of the Council of 5 June 2019 on the reduction of the impact of certain plastic products on the environment (OJ L 155, 12.6.2019).

European Commission, Directorate-General for Maritime Affairs and Fisheries, Vesers, R & Sanopoulus, A., 2021, *FAME Support Unit, EMFF implementation report*, Brussels, https://ec.europa.eu/oceans-and-fisheries/document/download/68276db8-058c-4766-8368-34681e09993b_en?filename=emff-implementation-report-2020_en.pdf

European Commission, *Drinking water*, viewed April 2022, https://ec.europa.eu/environment/water/water-drink/legislation_en.html

European Commission, *Environmental Liability Directive (evaluation)*, viewed April 2022, https://ec.europa.eu/info/law/better-regulation/have-your-say/initiatives/13251-Environmental-Liability-Directive-evaluation-en

European Commission, *EU Floods Directive*, viewed 20 November 2021, https://ec.europa.eu/environment/water/flood_risk/implem.htm

European Commission, *EU Mission: Restore our Ocean and Waters*, viewed April 2022, https://ec.europa.eu/info/research-and-innovation/funding/funding-opportunities/funding-programmes-and-open-calls/horizon-europe/eu-missions-horizon-europe/healthy-oceans-seas-coastal-and-inland-waters_en

European Commission, European Climate, Infrastructure and Environment Executive Agency, Ruskule, A., Dworak, T., Zamparutti, T. et al., 2021, *Study on integrating an ecosystem-based approach into maritime spatial planning: project case-study reports*, Publications Office of the European Union, Luxembourg, https://data.europa.eu/doi/10.2926/17446.

European Commission, European Climate, Infrastructure and Environment Executive Agency, Ruskule, A., Dworak, T., Zamparutti, T. et al., 2021, *Study on integrating an ecosystem-based approach into maritime spatial planning: project final report: summary of project activities*, Publications Office of the European Union, Luxembourg, https://data.europa.eu/doi/10.2926/17446.

European Commission, European Climate, Infrastructure and Environment Executive Agency, Ruskule, A. et al., 2021, *Guidelines for implementing an ecosystem-based approach in maritime spatial planning: including a method for the evaluation, monitoring and review of EBA in MSP*, Publications Office of the European Union, Luxembourg.

European Commission, European Climate, Infrastructure and Environment Executive Agency, Strosser, P. et al. (2021), Study on integrating an ecosystem-based approach into maritime spatial planning, What are the lessons from current practice in applying ecosystem-based approaches in maritime spatial planning? Results from the literature review, ACTeon & partners.

European Commission, *European Commission adopts New Communication on Sustainable Blue Economy*, viewed 20 November 2021, https://ec.europa.eu/info/news/european-commission-adopts-new-communication-sustainable-blue-economy-2021-may-17_en

European Commission, Explanatory Memorandum to COM(2020)259 - Implementation of the Marine Strategy Framework Directive (Directive2008/56/EC), https://www.eumonitor.eu/9353000/1/j4nvhdfdk3hydzq_j9vvik7m1c3gyxp/v19tezxntlsp #footnote30

European Commission, JOIN (2016) 49 final, Joint Communication to the European Parliament, the Council and the European Economic and Social Committee and the Committee of the Regions, International ocean governance: an agenda for the future of our oceans.

European Commission, *Natura 2000 in the Marine Environment*, viewed April 2022, https://ec.europa.eu/environment/nature/natura2000/marine/index_en.htm

European Commission, *Our Oceans, Seas and Coasts*, viewed April 2022, https://ec.europa.eu/environment/marine/eu-coast-and-marine-policy/implementation/reports_en.htm

European Commission, SEC(2005) 1290, Commission staff working document - Annex to the Communication from the Commission to the Council and the European Parliament - Thematic Strategy on the Protection and Conservation of the Marine Environment and Proposal for a Directive of the European Parliament and of the Council establishing a Framework for Community Action in the field of Marine Environmental Policy (Marine Strategy Directive) - Impact Assessment {COM(2005) 504 final} {COM(2005) 505 final}, https://eur-lex.europa.eu/legal-content/EN/TXT/?uri=CELEX:52005SC1290

European Commission, *Supporting the Marine Strategy Framework Directive*, *Indicators Guideline*, https://www.msfd.eu/knowseas/guidelines/3-INDICATORS-Guideline.pdf

European Commission, SWD(2014) 49 final, Commission Staff Working Document, Annex Accompanying the document Commission Report to the Council and the European Parliament, The first phase of implementation of the Marine Strategy Framework Directive (2008/56/EC) The European Commission's assessment and guidance {COM(2014) 97 final}, https://eur-lex.europa.eu/legal-content/EN/TXT/PDF/?uri=CELEX:52014SC0049&from=EN

European Commission, SWD(2020) 269 final, Commission Staff Working Document, *Gouvernance économique européenne* – *Semestre européen* – *Projet de plan budgétaire pour 2021* – *Slovénie*, accompanying the document report from the Commission to the European Parliament, the Council and the European Economic and Social Committee assessing the implementation of Directive 2013/30/EU of the European Parliament and of the Council of 12 June 2013 on the safety of offshore oil and gas operations and amending Directive 2004/35/EC {COM(2020) 732 final}.

European Commission, SWD(2020) 60 final, Commission Staff Working Document, Key stages and progress up to 2019, accompanying the Report from the Commission to the European Parliament and the Council on the implementation of the Marine Strategy Framework Directive.

European Commission, SWD(2020) 61, Commission Staff Working Document, Review of the status of the marine environment in the European Union Towards clean, healthy and productive oceans and seas Accompanying the Report from the Commission to the European Parliament and the Council on the implementation of the Marine Strategy Framework Directive (Directive 2008/56/EC).

European Commission, SWD(2020) 62 final, Background document for the Marine Strategy Framework Directive on the determination of good environmental status and its links to assessments and the setting of environmental targets Accompanying the Report from the Commission to the European Parliament and the Council on the implementation of the Marine Strategy Framework Directive (Directive 2008/56/EC) {COM(2020) 259 final} - {SWD(2020) 60 final} - {SWD(2020) 61 final}, https://ec.europa.eu/info/sites/default/files/swd202062final.pdf

European Commission, SWD(2021) 305 final, Commission staff working document, Better Regulation Guidelines.

European Commission, SWD(2021)253 final, Commission Staff Working Document, European Overview – River Basin Management Plans.

European Commission, SWD(2022) 55 final, accompanying the document Communication from the Commission: Commission Notice on recommendations per Member State and region on the 2018 updated reports for Articles 8, 9 and 10 of the Marine Strategy Framework Directive (2008/56/EC).

European Commission, SWD/2017/01 final, Commission Staff Working Document Accompanying the document Report from the Commission to the European Parliament and the Council assessing Member States' monitoring programmes under the Marine Strategy Framework Directive.

European Commission, SWD/2018/393 final, Commission Staff Working Document, Accompanying the document Report from the Commission to the European Parliament and the Council assessing Member States' programmes of measures under the Marine Strategy Framework Directive.

European Commission, SWD/2021/141 final, Commission Staff Working Document, Towards a monitoring and outlook framework for the zero pollution ambition Accompanying the document Communication from the Commission to the European Parliament, the Council, the European Economic and Social Committee and the Committee of the Regions Pathway to a Healthy Planet for All EU Action Plan: 'Towards Zero Pollution for Air, Water and Soil'.

European Commission, *TEN-T Projects*, viewed April 2022, https://ec.europa.eu/inea/en/ten-t/ten-t-projects

European Commission, *The common agricultural policy at a glance*, viewed April 2022, https://ec.europa.eu/info/food-farming-fisheries/key-policies/common-agricultural-policy/cap-glance en#thenewcap

European Court of Auditors, 2020, *Special Report. Marine environment: EU protection is wide but not deep*, Special report EN 2020 26, Publications Office of the European Union, Luxembourg.

European Court of Auditors, 2021, Report of the European Court of Auditors on the performance of the EU budget –Status at the end of 2020, Publications Office of the European Union, Luxembourg,

https://www.eca.europa.eu/en/Pages/DocItem.aspx?did=58660

European Environmental Agency, 2014, *Marine Messages, Brochure No 1/2014*, Publications Office of the European Union, Luxembourg.

European Environmental Agency, 2018, Marine Protected Areas, Designed to conserve Europe's marine life, marine protected areas are a globally recognised tool for managing and enhancing our marine ecosystems, Briefing No 13/2018, ISSN 2467-3196, https://www.eea.europa.eu/publications/marine-protected-areas

European Environmental Agency, 2019, Marine Messages II, Navigating the course towards clean, healthy and productive seas through implementation of an ecosystem-based approach. EEA Report No 17/2019,

https://www.eea.europa.eu/en/analysis/publications/marine-messages-2

European Environmental Agency, 2020, *BEAT+ Integrated classification of biodiversity condition in Europe's seas*, https://www.eea.europa.eu/data-and-maps/data/beat-integrated-classification-of-biodiversity

European Environmental Agency, 2020, *Water and agriculture: towards sustainable solutions*, EEA Report No 17/2020, Publications Office of the European Union, Luxembourg, https://www.eea.europa.eu/publications/water-and-agriculture-towards-sustainable-solutions

European Environmental Agency, 2021, Agricultural policy needs to secure stronger environmental improvements for water in Europe, viewed April 2022, https://www.eea.europa.eu/highlights/agricultural-policy-needs-to-secure

European Environmental Agency, 2021, EU maritime transport: first environmental impact report acknowledges good progress towards sustainability and confirms that more effort is needed to prepare for rising demand, https://www.eea.europa.eu/highlights/eu-maritime-transport-first-environmental

European Environmental Agency, 2021, *European Maritime Transport Report 2021*, Publications Office of the European Union, Luxembourg, https://www.eea.europa.eu/publications/maritime-transport/

European Environmental Agency, Ibisch, R., et. al., 2016, European assessment of eutrophication abatement measures across land-based sources, inland, coastal and marine waters, ETC/ICM Technical Report 2/2016.

European Marine Board, 2019, *Navigating the Future V: Recommendations for the Ocean Decade*, EMB Policy Brief N°.

6, https://www.marineboard.eu/sites/marineboard.eu/files/public/publication/EMB_PB6_2019_Recommendations_Ocean_Decade_Web_v7%20%28002%29.pdf.

European MSP Platform, 2020, Conflict fiche 8 in offshore wind and area-based marine conservation, https://maritime-spatial-planning.ec.europa.eu/sites/default/files/sector/pdf/8_offshore_wind_conservation.pdf

European Parliament, 2006, Draft Report on the proposal for a directive of the European Parliament and of the Council establishing a Framework for Community Action in the field of Marine Environmental Policy (Marine Strategy Directive) of 4 July 2006.

Fabrega, J. & Carapeto, R., 2020, 'Regulatory review of the environmental risk assessment of veterinary medicinal products in the European Union, with particular focus on the centralised authorisation procedure'. *Environmental Sciences Europe*, 32(1), 1-15.

Farmer, A. M. et al., 2012, The ecosystem approach in marine management. *EU FP7 KNOWSEAS Project Deliverable 2.4*, https://www.msfd.eu/knowseas/library/PB2.pdf

Farmer, A. M., 2012, Manual of European environmental policy, Routledge, London.

Fischer, M. et al., 2018, *The regional assessment report on biodiversity and ecosystem services for Europe and Central Asia: Summary for policymakers*. Intergovernmental Science-Policy Platform on Biodiversity and Ecosystem Services (IPBES).

Fitzpatrick, M. et al., 2010, *Managing Europe's seas: A scoping study of issues, policies and actors*, KnowSeas Deliverable 2.2, https://msfd.eu/knowseas/library/D2.2.pdf

Franco, A. et al., 2021, Coordinated assessments of marine species and habitats under the Birds and Habitats Directives and the Marine Strategy Framework Directive', Final Report, ICF & partners, European Commission, Luxembourg: Publications Office of the European Union, https://ec.europa.eu/environment/marine/publications/pdf/BHD-MFSD_coordination%20study_Main_Final.pdf

Freire-Gibb, L. C. et al., 2014, 'Governance strengths and weaknesses to implement the marine strategy framework directive in European waters', *Marine Policy*, 44, 172-178.

French, V., Santoro, N.-C., Sousa Pinto, I., Borges, D., McDonough, N., 2015, *Review of Ocean Literacy in European Maritime Policy*. EU Sea Change Project, https://www.marineboard.eu/publication/review-ocean-literacy-european-maritime-policy

Fresh Thoughts et al., 2016, Technical and administrative support for the joint implementation of the MSFD in Bulgaria and Romania - Phase 3, Final Report, Developed under EC framework contract ENV/D.2/FRA/2012/0017, https://ec.europa.eu/environment/marine/international-cooperation/regional-sea-conventions/bucharest/pdf/RO-BG%20MSFD%20final%20report.pdf

Friedland, R., Boschetti, S. and Stips, A. *Marine Strategy Framework Directive. Review and analysis of EU Member States' 2018 reports. Descriptor 7 – permanent alteration of hydrographical conditions does not adversely affect marine ecosystems*, EUR 30670 EN, Publications Office of the European Union, Luxembourg, 2021, ISBN 978-92-76-35957-9, doi:10.2760/74271, JRC124879.

García-Barón, I. et al., 2019, 'Modelling the spatial abundance of a migratory predator: a call for transboundary marine protected areas', *Diversity and Distributions*, 25(3), 346-360.

Gelcich, S. et al., 2014, 'Public awareness, concerns, and priorities about anthropogenic impacts on marine environments', *Proceedings of the National Academy of Science*, 111(42), pp. 15042–15047, https://www.pnas.org/content/111/42/15042

Gorjanc, S. et al., 2022, 'Evaluating the progress in achieving Good Environmental Status in the Mediterranean: A methodology to assess the effectiveness of Marine Strategy Framework Directive's Programmes of Measures', *Marine Policy*, 136, 104889.

Halkos, G., & Galani, G., 2016, Assessing willingness to pay for marine and coastal ecosystems: A Case Study in Greece, https://mpra.ub.uni-muenchen.de/68767/1/MPRA_paper_68767.pdf

Halleraker, H. J. et al., 2016, Working Group ECOSTAT report on common understanding of using mitigation measures for reaching Good Ecological Potential for heavily modified water bodies - Part 1: Impacted by water storage. Luxembourg (Luxembourg): Publications Office of the European Union. JRC103830.

Hanke G. et al, EU Marine Beach Litter Baselines, EUR 30022 EN, Publications Office of the European Union, Luxemburg, 2019, ISBN 978-92-76-14243-0, doi:10.2760/16903, JRC114129.

HELCOM ACTION, HELCOM Secretariat, 2020, *Methodology for the sufficiency of measures analysis*, https://portal.helcom.fi/workspaces/ACTION-164/Public%20documents/Methodology_for_the_SOM_analysis.pdf

HELCOM Gear Group, 2013, *Implementing the ecosystem approach HELCOM regional coordination*, https://www.helcom.fi/wp-content/uploads/2019/08/GEAR-report-Reg-coordination-adopted-by-HOD42.pdf

HELCOM, 2010, *HELCOM Ministerial Declaration on the implementation of the HELCOM Baltic Sea Action Plan 20 May 2010*, Moscow, https://helcom.fi/wp-content/uploads/2019/08/HELCOM-Moscow-Ministerial-Declaration-FINAL.pdf

HELCOM, 2013, *HELCOM core indicators, Final report of the HELCOM CORESET project*, Baltic Sea Environment Proceedings No. 136, https://www.helcom.fi/wp-content/uploads/2019/10/BSEP136.pdf

HELCOM, 2013, *HELCOM Monitoring and Assessment Strategy, Article 2(3)*, https://helcom.fi/action-areas/monitoring-and-assessment/monitoring-and-assessment-strategy/

HELCOM, 2016, Guideline for the implementation of ecosystem-based approach in Maritime Spatial Planning (MSP) in the Baltic Sea area, https://helcom.fi/media/documents/Guideline-for-the-implementation-of-ecosystem-based-approach-in-MSP-in-the-Baltic-Sea-area June-2016.pdf

HELCOM, 2017, Economic and Social Analysis within the UN Environment/Mediterranean Action Plan-Barcelona Convention system, https://portal.helcom.fi/meetings/HELCOM%20ESA%20WS%201-2017-.480/MeetingDocuments/Document_3_ESA_in_UN_Environment_MAP_Barcelona_Convention.pdf

HELCOM, 2020, *HELCOM Indicator Manual*, https://helcom.fi/wpcontent/uploads/2021/01/BSEP175.pdf

HELCOM, 2021, *Baltic Sea Action Plan*, 2021 *Update*, https://helcom.fi/media/publications/Baltic-Sea-Action-Plan-2021-update.pdf

HELCOM, 2021, *Implementing the ecosystem approach HELCOM regional coordination*, https://helcom.fi/media/documents/GEAR-report-Reg-coordination-adopted-by-HOD42.pdf

HELCOM, Action project, https://helcom.fi/helcom-at-work/projects/action/

HELCOM, *Monitoring and assessment*, viewed April 2022, https://helcom.fi/action-areas/monitoring-and-assessment/

IMO, 2009, The Hong Kong International Convention for the Safe and Environmentally Sound Recycling of Ships.

IMO, 2007, Nairobi International Convention on the Removal of Wrecks.

IMO, International Convention on the Control of Harmful Anti-fouling Systems on Ships, https://www.imo.org/en/About/Conventions/Pages/International-Convention-on-the-Control-of-Harmful-Anti-fouling-Systems-on-Ships-(AFS).aspx

IMO, *Particularly Sensitive Sea Areas*, viewed April 2022, https://www.imo.org/en/OurWork/Environment/Pages/PSSAs.aspx

Intergovernmental Panel on Climate Change (IPCC), 2019, *Summary for Policymakers*, in Pörtner, H.-O. et al., IPCC Special Report on the Ocean and Cryosphere in a Changing

Climate (eds.),

https://www.ipcc.ch/site/assets/uploads/sites/3/2019/11/03_SROCC_SPM_FINAL.pdf

Interreg Europe, *Commission launches the Fit for 55% Package*, https://www.interregeurope.eu/policylearning/news/12610/commission-launches-the-fit-for-55-package/

IUCN, 2017, *The ocean and climate change*, Issues Brief, https://www.iucn.org/resources/issues-brief/ocean-and-climate-change

Joint Research Centre, 2021, Marine Strategy Framework Directive - Review and analysis of EU Member States' 2018 reports https://publications.jrc.ec.europa.eu/repository/handle/JRC124915

Joint Research Centre, MSFD Technical Group on Marine Litter, 2015, *Review of the Commission Decision 2010/477/EU concerning MSFD criteria for assessing Good Environmental Status: Descriptor 10*, Technical Report, JRC99960, Publications Office of the European Union, Luxembourg.

JPI Oceans & BlueMed Initiative (eds.), 2021, Musing on the concept of Good Environmental Status: the complexity of the status and the status of complexity - Workshop Proceedings. Brussels, Belgium.

Julian, M., 2000, 'MARPOL 73/78: the International Convention for the Prevention of Pollution from Ships'. *Maritime Studies*, 2000(113), 16-23. https://www.imo.org/en/About/Conventions/Pages/International-Convention-for-the-Prevention-of-Pollution-from-Ships-(MARPOL).aspx

Kahlert, M. et al., 2020, 'Gaps in current Baltic Sea environmental monitoring—Science versus management perspectives', *Marine Pollution Bulletin*, 160, 111669.

Langlet, D. & Rayfuse, R., 2018, The ecosystem approach in ocean planning and governance: Perspectives from Europe and beyond, Brill.

Loizidou, X. I., Loizides, M. I., & Orthodoxou, D. L., 2016, 'Marine strategy framework directive: Defining joint monitoring opportunities for the Eastern Mediterranean and the Black Sea, through dedicated decision making workshops and innovative policy tools', *Marine Policy*, 67, 76-82.

Long, R.J., 2011, 'The MSFD: A new European approach to the to the regulation of the marine environment, marine natural resources and marine ecological services', *Journal of Energy & Natural Resources Law* 29 pp. 1-44, https://www.tandfonline.com/doi/abs/10.1080/02646811.2011.11435256

Lotze, H. K. et al., 2011, 'Recovery of marine animal populations and ecosystems', *Trends in ecology & evolution*, 26(11), 595-605. http://lotzelab.biology.dal.ca/wp-content/uploads/2015/11/Lotze-etal_2011_TREE.pdf

Lotze, H.K. et al., 2018, 'Public perceptions of marine threats and protection from around the world', *Ocean and Coastal Management*, 152, pp. 12-22, https://www.sciencedirect.com/science/article/abs/pii/S0964569117308128?via%3Dihub

Loudin et al., 2021, Financing the implementation of the EU MSFD: Issues and options, Report for the European Commission.

Luisetti, T. et al., 2014, 'The European Marine Strategy Framework Directive: barriers to its implementation', *IMBER Open Science Conference*, 24 June 2014, Bergen, Norway.

Magliozzi, C. et al., 2021, *Pelagic habitats under the MSFD D1: scientific advice of policy relevance*, EUR 30671 EN, Publications Office of the European Union, Luxembourg, 2021, ISBN 978-92-76-35958-6, doi:10.2760/081368, JRC124882.

Magliozzi, C. et al., *Marine Strategy Framework Directive, Review and analysis of EU Member States' 2018 reports. Descriptor 1 Pelagic Habitats*, EUR 30622 EN, Publications Office of the European Union, Luxembourg, 2021, ISBN 978-92-79-34199-4, doi:10.2760/09511, JRC124271

Mare nostrum, *Biodiversity*, *CeNoBS*, viewed April 2022, https://www.marenostrum.ro/en/content/biodiversitate/cenobs

Marine Directors, 2012, Informal meeting of Water and Marine Directors of the European Union, Candidate and EFTA Countries, Warsaw, 8-9 December 2011, Final Synthesis, https://circabc.europa.eu/ui/group/326ae5ac-0419-4167-83ca-e3c210534a69/library/4f87f0d0-0033-40e8-8513-d6e5fa9213b3/details

Marine Strategy Coordination Group, 2013, *Rules of Procedure of the informal Commission group of experts on the implementation of the Marine Strategy Framework Directive 2008/56/EC*, adopted on 4 February 2013, https://circabc.europa.eu/ui/group/326ae5ac-0419-4167-83ca-e3c210534a69/library/a4e878a5-2217-41b3-ab5a-68caa4cf38b3/details

Marine Strategy Coordination Group, 2019, *Outcomes of the marine-fisheries expert workshop*, 24th meeting of the MSCG, 6 and 7 May 2019, https://circabc.europa.eu/ui/group/326ae5ac-0419-4167-83ca-e3c210534a69/library/6e4db2f2-d2d6-457a-9f69-7ea371aaf3e1?p=1&n=10&sort=modified_DESC

Marine Strategy Coordination Group, 2020, *Common Implementation Strategy Work programme 2020-2022*, https://circabc.europa.eu/ui/group/326ae5ac-0419-4167-83cae3c210534a69/library/87a4c082-90cb-4f38-aee1-1ec0a086bff6/details

Marine Strategy Coordination Group, 2020, *Minutes*, 27th MSCG meeting, 20 November 2020, https://circabc.europa.eu/ui/group/326ae5ac-0419-4167-83ca-e3c210534a69/library/396b3f4b-6889-49fa-a755-86afe66bec71?p=1&n=10&sort=modified_DESC

Marine Strategy Coordination Group, 2020, *Slido poll results*, 27th MSCG meeting, 20 November 2020, https://circabc.europa.eu/ui/group/326ae5ac-0419-4167-83ca-e3c210534a69/library/396b3f4b-6889-49fa-a755-86afe66bec71?p=1&n=10&sort=modified_DESC

Marine Strategy Framework Directive Technical Group on Marine Litter, Galgani, F. et al., Guidance on the Monitoring of Marine Litter in European Seas An update to improve the harmonised monitoring of marine litter under the Marine Strategy Framework Directive, EUR 31539 EN, Publications Office of the European Union, Luxembourg, 2023, ISBN 978-92-68-04093-5, doi:10.2760/59137, JRC133594

Mazaris, A. D. et al., 2019, 'Threats to marine biodiversity in European protected areas', *Science of The Total Environment*, 677, 418-426.

McKinley E. & Fletcher S., 2010, 'Individual responsibility for the oceans? An evaluation of marine citizenship by UK marine practitioners', *Ocean & Coastal Management*, 53 (7) 379-384, http://dx.doi.org/10.1016/j.ocecoaman.2010.04.012

Milieu et al., forthcoming, EU Overview of the Commission assessments of the Member States' reported information for Articles 8, 9 and 10.

Milieu Consulting and ACTeon, Support to the evaluation of the Marine Strategy Framework Directive, Final report, January 2023.

Ministry of Infrastructure and Water Management and Ministry of Agriculture, Nature and Food quality, 2021, *Draft marine strategy for the Dutch part of the North Sea* 2022-2027 (part 3), https://www.noordzeeloket.nl/publish/pages/190929/draft-north-sea-programme-2022-2027-webversie1.pdf

Ministry of Infrastructure and Water, *Development of the Marine Strategy for the Dutch part of the North Sea 2022-2027, part 3: Programme of Measures* (in Dutch), viewed 7 January 2022, https://www.rijksoverheid.nl/documenten/rapporten/2021/03/18/5-ontwerp-mariene-strategie-voor-het-nederlandse-deel-van-de-noordzee-2022-2027-deel-3-programma-van-maatregelen

Mission Board Healthy Oceans, Seas, Coastal and Inland Waters, 2020, *Mission Starfish* 2030: Restore our Ocean and Waters, https://op.europa.eu/en/web/eu-law-and-publication-detail/-/publication/672ddc53-fc85-11ea-b44f-01aa75ed71a1

MSFD CIS, 2018, Recommendations for the publication of datasets under MSFD Article 19(3), MSFD Guidance Document 15, https://circabc.europa.eu/sd/a/4ebc2b29-7f7d-4359-98b3-0aac3023fed7/GD15_MSFD2018Recommendations_Art19-3.pdf

MSFD CIS, 2021, Joint meeting on biodiversity assessment and reporting under the MSFD and BHD, viewed 14 November 2021,

https://circabc.europa.eu/ui/group/326ae5ac-0419-4167-83ca-

e3c210534a69/library/fb68e18d-0b1a-46fb-bd11-

b1aec6fe0978?p=1&n=10&sort=modified_DESC

Murillas-Maza, A. et al., 2020, 'Programmes of measures of the marine strategy framework directive: Are they contributing to achieving good environmental status in the Mediterranean?', *Marine Pollution Bulletin*, 161, 111715.

Muro, M., 2021, Article 12 assessment of the 2018 reports – Key messages, Presentation at the 29th MSCG meeting (online) 12 November 2021,

https://circabc.europa.eu/ui/group/326ae5ac-0419-4167-83ca-e3c210534a69/library/3eb44c83-01cf-4a8a-b00e-324dd255964d/details

Nieminen, E., Ahtiainen, H., Lagerkvist, C. J., & Oinonen, S., 2019, 'The economic benefits of achieving Good Environmental Status in the Finnish marine waters of the Baltic Sea', *Marine Policy*, 99, 181-189.

Nieto, A. et al., 2015, *European Red List of marine fishes*. Luxembourg: Publications Office of the European Union.

Norton, D. & Hynes, S., 2018, 'Estimating the benefits of the Marine Strategy Framework Directive in Atlantic Member States: a spatial value transfer approach', *Ecological Economics*, 151, 82-94.

Nygård, H., Oinonen, S., Hällfors, H. A., Lehtiniemi, M., Rantajärvi, E., & Uusitalo, L., 2016, 'Price vs. value of marine monitoring', *Frontiers in Marine Science*, 3, 205.

O'Higgins, T. et al., 2014, 'Achieving good environmental status in the Black Sea: scale mismatches in environmental management', *Ecology and Society*, 19(3).

O'Higgins, T. G., Lago, M., & DeWitt, T. H., 2020, Ecosystem-based management, ecosystem services and aquatic biodiversity: Theory, tools and applications Springer Nature, p. 580.

O'Higgins, T., Verling, E., & Cronin, R., 2020, 'Analysis of national, regional and EU MSFD institutions and governance structures: challenges and opportunities for a Risk-Based-Approach in the North East Atlantic', *Risk Based Approaches to Good Environmental Status (RAGES)*, Project Deliverable 2.2, https://www.msfd.eu/rages/D2_2.pdf

Oceana, 2017, Towards a coherent, well-managed network of EU Marine Protected Areas by 2020, https://europe.oceana.org/reports/towards-coherent-well-managed-network-eu-marine-protected-areas-2020/

Oehlmann, M., Nunes-Heinzmann, A-C., Bertram, C., Hellwig, R., Interwies, E., Meyerhoff, J., 2021, *The value of the German marine environment. Costs of degradation of the marine environment using the example of the German North Sea and Baltic Sea*, German Environment Agency,

https://www.researchgate.net/publication/354438628 The value of the German marin e environment Costs of degradation of the marine environment using the example of the German North Sea and Baltic Sea - Final Report

Orejas, C. et. al., 2020, 'Towards a common approach to the assessment of the environmental status of deep-sea ecosystems in areas beyond national jurisdiction', *Marine Policy*, 121, 104182.

Ormond, T., 2012, 'Hong Kong Convention and EU Ship recycling Regulation: Can they change bad industrial practices soon', *Environmental Law Network International Review*, 2, 54-58.

OSPAR, 2007, Towards 'Good Environmental Status' of the North-East Atlantic.

OSPAR, 2012, Finding common ground: Towards regional coherence in implementing the Marine Strategy Framework Directive in the North-East Atlantic region through the work of the OSPAR Commission, https://www.ospar.org/documents?v=7305

OSPAR, 2015, Existing OSPAR measures in support of MSFD programmes of measures – OSPAR acquis, https://www.ospar.org/documents?v=34898

OSPAR, 2017, *The North-East Atlantic Environment Strategy*, viewed April 2022, https://oap.ospar.org/en/ospar-assessments/intermediate-assessment-2017/introduction/policy-context/

OSPAR, 2021, Strategy of the OSPAR Commission for the Protection of the Marine Environment of the North-East Atlantic 2030, https://www.ospar.org/documents?v=46337

OSPAR, Ecosystem assessment outlook – developing an approach to cumulative effects assessment for the QSR, viewed April 2022, https://oap.ospar.org/en/ospar-

assessments/intermediate-assessment-2017/chapter-6-ecosystem-assessment-outlook-developing-approach-cumul/

OSPAR, *MSFD Supporting Documentation*, viewed April 2022, https://www.ospar.org/work-areas/cross-cutting-issues/msfd/supporting-documentation

Ostrom, E., 2009, 'A general framework for analysing sustainability of social-ecological systems', *Science*, 325, pp. 419-422.

Pakalniete, K. et al., 2013, *Valuing benefits of reaching the MSFD targets by applying the. Choice Experiment method. Latvian study report.* Report of the GES-REG project. AKTiiVS, http://gesreg.msi.ttu.ee/en/results.

Palialexis A. et al., 2014, *In-Depth Assessment of the EU Member States' Submissions for the Marine Strategy Framework Directive under Articles 8, 9 and 10*, JRC scientific and policy reports, EUR 26473, Publications Office of the European Union, Luxembourg JRC88072.

Palialexis, A. et al., 2020, Alignment of the Marine Strategy Framework Directive and the Habitats Directive: current state and future perspectives, EUR 30260 EN, Publications Office of the European Union, Luxembourg. JRC120771.

Palialexis, A. et al., 2021, 'Monitoring biodiversity for the EU Marine Strategy Framework Directive: Lessons learnt from evaluating the official reports', *Marine Policy*, 128, 104473. https://doi.org/10.1016/j.marpol.2021.104473

Palialexis, A., Cardoso, A. C., & Somma, F., 2018, *JRC's reference lists of MSFD species and habitats: MSFD reporting for Descriptors 1 and 6*. EUR 29125 EN, Publications Office of the European Union, Luxembourg. JRC110960

Palialexis, A., V. Kousteni & F. Somma, 2019, *In-depth assessment of the Member States' reporting for the Marine Strategy's biodiversity monitoring*, Luxembourg: Publications Office of the European Union, doi:10.2760/051785).

Palialexis Andreas and Boschetti Simona T., *Review and analysis of Member States'* 2018 reports Descriptor 1: Species biological diversity, EUR 30664 EN, Publications Office of the European Union, Luxembourg, 2021, ISBN 978-92-79-34256-4, doi:10.2760/27700, JRC124085

Pistocchi, A. et al., 2019, *Water Quality in Europe: Effects of the Urban Wastewater Treatment Directive*, Publications Office of the European Union, Luxembourg.

Raicevich, S. et al., 2017, 'Critical inconsistencies in early implementations of the marine strategy framework directive and common fisheries policy objectives hamper policy synergies in fostering the sustainable exploitation of Mediterranean fisheries resources', *Frontiers in Marine Science*, 4, 316.

Raument M, et. al., 2018, *Valuing biodiversity and reversing its decline by 2030*, IEEP policy paper, https://ieep.eu/uploads/articles/attachments/947eb8aa-1694-41b1-8037-a4f16a7d2ace/Think%202030%20Biodiversity.pdf?v=63710011292

Redd, T. et al., 2014, *Improving Science-Policy Interfaces: Recommendations for JPI Oceans*, Brussels, JPI Oceans Secretariat, http://nora.nerc.ac.uk/id/eprint/508612

Rees, S. E. et al. 2012, 'A thematic cost-benefit analysis of a marine protected area', *Journal of Environmental Management 114*, pp. 476-485.

Regulation (EC) No 1107/2009 of the European Parliament and of the Council of 21 October 2009 concerning the placing of plant protection products on the market and repealing Council Directives 79/117/EEC and 91/414/EEC, (OJ L 309, 24.11.2009).

Regulation (EC) No 1272/2008 of the European Parliament and of the Council of 16 December 2008 on classification, labelling and packaging of substances and mixtures, amending and repealing Directives 67/548/EEC and 1999/45/EC, and amending Regulation (EC) No 1907/2006, (OJ L 353, 31.12.2008).

Regulation (EC) No 1907/2006 of the European Parliament and of the Council of 18 December 2006 concerning the Registration, Evaluation, Authorisation and Restriction of Chemicals (REACH), establishing a European Chemicals Agency, amending Directive 1999/45/EC and repealing Council Regulation (EEC) No 793/93 and Commission Regulation (EC) No 1488/94 as well as Council Directive 76/769/EEC and Commission Directives 91/155/EEC, 93/67/EEC, 93/105/EC and 2000/21/EC, (OJ L 396, 30.12.2006).

Regulation (EU) 2019/1021 of the European Parliament and of the Council of 20 June 2019 on persistent organic pollutants, (OJ L 169, 25.6.2019).

Regulation (EU) 2019/6 of the European Parliament and of the Council of 11 December 2018 on veterinary medicinal products and repealing Directive 2001/82/EC, (OJ L 4, 7.1.2019).

Regulation (EU) No 528/2012 of the European Parliament and of the Council of 22 May 2012 concerning the making available on the market and use of biocidal products, (OJ L 167, 27.6.2012).

Reker, J. et al., 2017, *State of Europe's seas* (No. 2/2015), EEA, Luxembourg: Publications Office of the European Union.

Reker, J. et al., 2019, Marine Messages II: Navigating the course towards clean, healthy and productive seas through implementation of an ecosystem-based approach. EEA Topic Report, Luxembourg: Publications Office of the European Union.

REMPEC, 2021, 14th Meeting of the Focal Points of the Regional Marine Pollution Emergency Response Centre for the Mediterranean Sea (REMPEC), April 2021, REMPEC/WG.51/INF.10

Ribeiro, C. C., Gibin, M., & Martinsohn, J., 2015, *Time will tell: A visual exploration of MSY under CFP and MSFD*, ICES CM 2015/P: 20.

Ribeiro, M. C., 2017, 'The Protection of Biodiversity in the Framework of the Common Fisheries Policy: What Room for the Shared Competence?', in *The Future of the Law of the Sea*, pp. 65-86, Springer, Cham.

Rilov, G. et al., 2020, 'A fast-moving target: achieving marine conservation goals under shifting climate and policies', *Ecological Applications*, 30(1), e02009.

Rommens, W. et al., 2015, *Technical and administrative support for the joint implementation of the Marine Strategy Framework Directive (MSFD) by the EU Mediterranean Member States (Phase II)*. Developed under EC framework contract (ENV. D. 2/FRA/2012/0017), https://ec.europa.eu/environment/marine/international-

<u>cooperation/regional-sea-</u> conventions/bucharest/pdf/BS%20II_project%20report_final_18022016.pdf

Rouillard, J. et al., 2016, Synergies and Differences between Biodiversity, Nature, Water and Marine Environment EU Policies, Aquacross Deliverable 2.1. Ecologic Institute: Berlin.

Ruiz-Orejón L.F. et al. *Marine Strategy Framework Directive - Review and analysis of EU Member States' 2018 reports - Descriptor 10: Marine litter*, EUR 30665 EN, Publications Office of the European Union, Luxembourg, 2021, ISBN 978-92-76-34263-2, doi:10.2760/238367, JRC124701.

Runko Luttenberger, L. & Slišković, M., 2020, 'Implementation Challenges for Marine Strategy Framework Directive in the Republic of Croatia', *Pomorski zbornik*, (3), 89-102.

Salas Herrero, M.F., Dos Santos Fernandes De Araujo, R., Claussen, U., Leujak, W., Boughaba, J., Dellsae, J., Somma, F. and Poikane, S., *Physico-chemical supporting elements in coastal waters: Links between Water and Marine Framework Directives and Regional Sea Conventions*, EUR 30383 EN, Publications Office of the European Union, Luxembourg, 2020, ISBN 978-92-76-22418-1, doi:10.2760/444388, JRC121759.

Sardà, R. et al., 2014, 'A proposed ecosystem-based management system for marine waters: linking the theory of environmental policy to the practice of environmental management', *Ecology and Society*, 19(4):51 http://dx.doi.org/10.5751/ES-07055-190451

Saul, R., Barnes, R., & Elliott, M., 2016, 'Is climate change an unforeseen, irresistible and external factor—A force majeure in marine environmental law?', *Marine pollution bulletin*, 113(1-2), 25-35.

Schacht, K. et al., 2019, 5-year review (2014-2019) of the EU Common Fisheries Policy, report for the Federal Agency for Nature Conservation and the Federal Ministry for the Environment, Nature Conservation and Nuclear Safety.

Scholaert, F. et al., 2020, *The blue economy: Overview and EU policy framework*, European Parliament Research Service, Brussels.

Sciberras, M. et al., 2013, 'Evaluating the biological effectiveness of fully and partially protected marine areas', *Environmental Evidence*, 2(1), 1-31.

Slavica Matijevic - Institute of Oceaonography and Fisheries, 2019, *Status of MSFD monitoring in Croatia*, Interreg Harmonia project, https://harmonia.adrioninterreg.eu/wp-content/uploads/2019/02/Croatia_MSFD_Monitoring-IOF.pdf

Soininen, N., & Platjouw, F. M., 2018, 'Resilience and adaptive capacity of aquatic environmental law in the EU: An evaluation and comparison of the WFD, MSFD, and MSPD', in *The Ecosystem Approach in Ocean Planning and Governance*, pp. 17-79, Brill Nijhoff. https://brill.com/view/book/edcoll/9789004389984/BP000013.xml

Spaans, M., 2020, Marine Protected Areas in Europe - An assessment of the current status and the representation of benefits in socio-economic analyses in order to support decision-making (Doctoral dissertation).

Sprovieri, M. et al., 2013, 'Marine pollution from shipwrecks at the sea bottom: a case study from the Mediterranean Basin', *Mediterranean Sea: Ecosystems, Economic*

Importance and Environmental Threats (Marine Biology: Oceanography and Ocean Engineering), 35-164.

Sprovieri, M. et al., 2021, 'Science for Good Environmental Status: A European Joint Action to Support Marine Policy', *Sustainability*, 13(15), 8664.

Swedish Agency for Marine and Water Management, 2020, Marine Strategy for the North Sea and the Baltic Sea. Consultation on updated programme of measures for the marine environment of the North Sea and the Baltic Sea 2022-2027.

Todorova et al., 2021, Overview of monitoring programs, gaps identification, and research needs at Black Sea region, ANEMONE Deliverable 1.1. http://www.blacksea-commission.org/Downloads/ANEMONE/Deliverable%201.1.pdf

Tornero Alvarez, M. V. et al., 2015, Review of the Commission Decision 2010/477/EU concerning MSFD criteria for assessing Good Environmental Status: Descriptor 9 Contaminants in fish and other seafood for human consumption do not exceed levels established by Community legislation or other relevant standards, EUR 27463, Luxembourg: Publications Office of the European Union, JRC96863.

Tornero Alvarez, M.V. et al., 2019, Marine chemical contaminants - support to the harmonization of MSFD D8 methodological standards: Matrices and threshold values/reference levels for relevant substances, EUR 29570 EN, Publications Office of the European Union, Luxembourg, JRC114795.

Tornero Alvarez, M.V. et al., 2021, Guidance on potential exclusion of certain WFD priority substances from MSFD monitoring beyond coastal and territorial waters. A pragmatic and qualitative approach for the open sea, JRC technical report EUR 30655 EN, Publications Office of the European Union, Luxembourg. JRC124593.

Tornero, V., Boschetti, S. and Hanke, G., *Marine Strategy Framework Directive, Review and analysis of Member States' 2018 reports - Descriptor 8: Contaminants in the environment - Descriptor 9: Contaminants in seafood*, EUR 30659 EN, Publications Office of the European Union, Luxembourg, 2021, ISBN 978-92-76-34085-0, doi:10.2760/621757, JRC124588.

Trouwborst, A. & Dotinga, H. M., 2011, 'Comparing European Instruments for Marine Nature Conservation: The OSPAR Convention, the Bern Convention, the Birds and Habitats Directives, and the Added Value of the Marine Strategy Framework Direct', *European Energy and Environmental Law Review*, 20(4).

Tsiamis K, et al., Marine Strategy Framework Directive - Review and analysis of EU Member States' 2018 reports - Descriptor 2: Non-indigenous species; Assessment (Art. 8), Good Environmental Status (Art. 9) and Targets (Art. 10), EUR 30520 EN, Publications Office of the European Union, Luxembourg, 2021, ISBN 978-92-79-27700-2, doi:10.2760/7897, JRC123179.

Tuhkanen, H., & Nõmmann, S., 2014, *Good environmental status in the Baltic Sea through regional coordination and capacity building via economic and social analysis*, https://mediamanager.sei.org/documents/Publications/SEI-PolicyBrief-Tuhkanen-Baltic-GES.pdf

Tuhkanen, H., Piirsalu, E., Nõmmann, T., Karlõševa, A., Nõmmann, S., Czajkowski, M., & Hanley, N., 2016, 'Valuing the benefits of improved marine environmental quality under multiple stressors', *Science of The Total Environment*, 551, 367-375.

UN Convention on Biological Diversity, 5 June 1992, 1760 U.N.T.S. 69. https://treaties.un.org/pages/ViewDetails.aspx?src=TREATY&mtdsg_no=XXVII-8&chapter=27

UN Convention on the Law of the Sea, Dec. 10 1982, 1833 U.N.T.S. 397. https://treaties.un.org/pages/ViewDetailsIII.aspx?src=TREATY&mtdsg_no=XXI-6&chapter=21&Temp=mtdsg3&clang=_en

UN Secretary-General, 2017, *Progress towards the Sustainable Development Goals: report of the Secretary-General*, E/2017/66 https://digitallibrary.un.org/record/1288024?ln=en

UN, Holistic approach to oceans and seas in the EU to reach clean, healthy and productive seas for current and future generations — implementation of the Marine Strategy Framework Directive (MSFD), viewed April 2022, https://sdgs.un.org/partnerships/holistic-approach-oceans-and-seas-eu-reach-clean-healthy-and-productive-seas-current

UNEP, 1989, Basel Convention on the Control of Transboundary Movements of Hazardous Wastes.

UNEP Barcelona Convention, 2017, *Quality Status Report*, https://www.medqsr.org/background-ci17

UNEP, Regional Seas Programme, viewed April 2022, https://www.unep.org/explore-topics/oceans-seas/what-we-do/working-regional-seas/why-does-working-regional-seas-matter

UNEP, *The Ecosystem Approach*, viewed April 2022, https://www.unep.org/unepmap/what-we-do/ecosystem-approach

UNEP, 2004, The Hazardous Chemicals and Wastes Conventions, http://www.basel.int/Portals/4/Basel%20Convention/docs/pub/threeConventions.pdf.

UNEP, 2017, Realising Integrated Regional Oceans Governance – Summary of case studies on regional cross-sectoral institutional cooperation and policy coherence, https://wedocs.unep.org/bitstream/handle/20.500.11822/21692/realizing_integrated_reg_oceans_governance.pdf?isAllowed=y&sequence=1

UNEP, 2018, Regional Seas Follow Up and Review of the Sustainable Development Goals (SDGs), UN Environment Regional Seas, Reports and Studies No. 208, https://wedocs.unep.org/bitstream/handle/20.500.11822/27295/oceanSDG.pdf?sequence=1&isAllowed=y

UNEP, 2022, Draft resolution, End plastic pollution: Towards an international legally binding instrument. UNEP/EA.5/L.23/Rev.1

UNEP, *Barcelona Convention*, viewed April 2022, https://www.unep.org/unepmap/who-we-are/barcelona-convention-and-protocols

UNEP, Integrated Monitoring and Assessment Programme of the Mediterranean Sea and Coast, viewed April 2022, https://www.medqsr.org/integrated-monitoring-and-assessment-programme-mediterranean-sea-and-coast

UNEP, *The Ecosystem Approach*, viewed April 2022, https://www.unep.org/unepmap/what-we-do/ecosystem-approach

UNESCO, Ocean Literacy, https://oceanliteracy.unesco.org/

Van Denderen, P. D., 2015, *Ecosystem effects of bottom trawl fishing* (Doctoral dissertation, Wageningen University and Research).

Van Loon, W. et al. (2020). A European threshold value and assessment method for macro litter on coastlines, EUR 30347 EN, Publications Office of the European Union, Luxembourg, JRC121707

Van Tatenhove, J. P.M. et al., 2014, 'Regional cooperation for European seas: Governance models in support of the implementation of the MSFD', *Marine Policy*, 50, 364-372, https://doi.org/10.1016/j.marpol.2014.02.020

Vasilakopoulos P. et al., *Marine Strategy Framework Directive, Review and analysis of Member States' 2018 reports. Descriptor 3: Commercial species*, EUR 30660 EN, Publications Office of the European Union, Luxembourg, 2021, ISBN 978-92-79-34175-8, doi:10.2760/40557, JRC124746.

Vermeulen, J. et al., 2019, Fitness check evaluation of the Water Framework Directive and the Floods Directive: Final evaluation report. European Commission, Directorate-General for Environment.

Vighi M, Boschetti S. T. and Hanke G., *Marine Strategy Framework Directive, Review and analysis of EU Member States' 2018 reports, Descriptor 11: Underwater Noise and Energy, Assessment (Art.8), Good Environmental Status (Art. 9) and Targets (Art. 10), EUR 30676 EN, Publications Office of the European Union, Luxembourg, 2021, ISBN 978-92-76-36186-2, doi:10.2760/20326, JRC124922.*

Vretborn, M., & Hoermandinger, G., 2017, *Taking social and economic aspects into account in setting environmental targets - Results of a questionnaire circulated to Member States, final version*, POMESA_17-2018-05, https://circabc.europa.eu/ui/group/326ae5ac-0419-4167-83ca-e3c210534a69/library/bde0331e-b501-454b-8d3a-894e17b7030b/details

Walmsley, S. F. et al., 2017, *Guidance for Assessments Under Article 8 of the Marine Strategy Framework Directive, Integration of assessment results*, report produced for the European Commission, DG Environment, https://circabc.europa.eu/sd/a/cea61b55-06df-4e9e-9830-b0f41ca46fbe/GES_17-2017-02_Guidance_MSEDArt8_Feb2017TeetVersion.pdf

<u>02_Guidance_MSFDArt8_Feb2017TestVersion.pdf</u>

WISE Marine, *Welcome to WISE – Marine*, viewed 14 November 2021, https://water.europa.eu/marine/

WISE Marine, *WFD Marine Dashboards*, viewed 14 November 2021, https://water.europa.eu/marine/data-maps-and-tools/map-viewers-visualization-tools/dashboards-on-marine-features-under-other-policies/wfd-marine-dashboards

Working Group DIKE, 2021, *Minutes*, 25th meeting of the WG DIKE, 11 October 2021, https://circabc.europa.eu/ui/group/326ae5ac-0419-4167-83ca-

e3c210534a69/library/62a2032d-6ea0-4318-a2d1-2b94e15a1223?p=1&n=10&sort=modified_DESC

Working Group GES, 2021, *Minutes 24th meeting of the WG GES*, Discussion on the MSFD review, 23-24 April 2021, https://circabc.europa.eu/ui/group/326ae5ac-0419-4167-83ca-e3c210534a69/library/da7913da-105e-4d20-9b2c-7583845006ef?p=1&n=10&sort=modified_DESC

Working Group GES, 2021, *Minutes*, 25th meeting of the WG GES, 22 and 23 April 2021, https://circabc.europa.eu/ui/group/326ae5ac-0419-4167-83ca-e3c210534a69/library/524d83fb-b95b-47a7-b19a-dedb5f54865c/details

Working Group POMESA, 2016, *Minutes*, 15th meeting of the WG POMESA, 30 January 2016, https://circabc.europa.eu/ui/group/326ae5ac-0419-4167-83ca-e3c210534a69/library/90b06b24-d02b-480e-8e54-4be380d6a3c0/details

Working Group POMESA, 2017, *Minutes*, 16th meeting of the WG POMESA, 25 September 2017, https://circabc.europa.eu/ui/group/326ae5ac-0419-4167-83ca-e3c210534a69/library/81443a2a-d9ec-4773-9d8b-4881f9b66f20?p=1&n=10&sort=modified_DESC

Working Group POMESA, 2018, *Minutes*, 17th meeting of the WG POMESA, 5 February 2018, https://circabc.europa.eu/ui/group/326ae5ac-0419-4167-83ca-e3c210534a69/library/ca643bbe-1ffd-4246-8d61-c3aef91bf6eb?p=1&n=10&sort=modified_DESC

Working Group POMESA, 2020, *Minutes*, 23rd WG POMESA meeting, 11 June 2021, https://circabc.europa.eu/ui/group/326ae5ac-0419-4167-83ca-e3c210534a69/library/5f441d1e-7ef7-47d0-9249-5b86eb7fc584/details

Working Group POMESA, 2021, *Minutes*, 25th meeting of the WG POMESA, 12 October 2021, https://circabc.europa.eu/ui/group/326ae5ac-0419-4167-83ca-e3c210534a69/library/62c93baf-d3c5-4a88-9dee-4ecaf5a8cbdb?p=1&n=10&sort=modified_DESC

Working Group POMESA, 2021, *Minutes*, 24th meeting of the WG POMESA, 11 June 2021, https://circabc.europa.eu/ui/group/326ae5ac-0419-4167-83ca-e3c210534a69/library/e59b8ee7-df2c-47c7-ba0f-7327d35def1f?p=1&n=10&sort=modified_DESC

WWF & Sky Ocean Rescue, 2019, *Protecting Our Ocean. Europe's challenge to meet the 2020 deadlines*, https://www.wwf.eu/?352796/EU-failing-2020-commitments-for-marine-biodiversity-protection

WWF, 2019, *Reintroducing harmful fisheries subsidies marks backslide in EU leadership*, https://www.wwf.eu/?348754/Reintroducing-harmful-fisheries-subsidies-marks-backslide-in-EU-leadership

WWF, 2021, Guidance paper: Ecosystem based Maritime Spatial Planning in Europe and how to assess it, WWF-European Policy Office. https://wwfeu.awsassets.panda.org/downloads/wwf eb maritime spatial planning guid ance_paper_march_2021.pdf

WWF, 2021, *Shipping and underwater noise – a growing risk to marine life worldwide*, Report compiled by the WWF Arctic Programme and WWF Protecting Whales & Dolphins Initiative.

Young, O. R., & Gasser, L., 2002, The institutional dimensions of environmental change: fit, interplay, and scale, MIT press.

Zaiter Y. and P. Strosser, forthcoming, *Assessing current practice with the application of socio-economic assessments to support marine policy/MSFD implementation.*

Zampoukas, N. et al., 2013, 'Marine monitoring in the European Union: how to fulfill the requirements for the marine strategy framework directive in an efficient and integrated way', *Marine Policy*, *39*, 349-351.